### **NCCOS HAB DETECTION & FORECASTING**





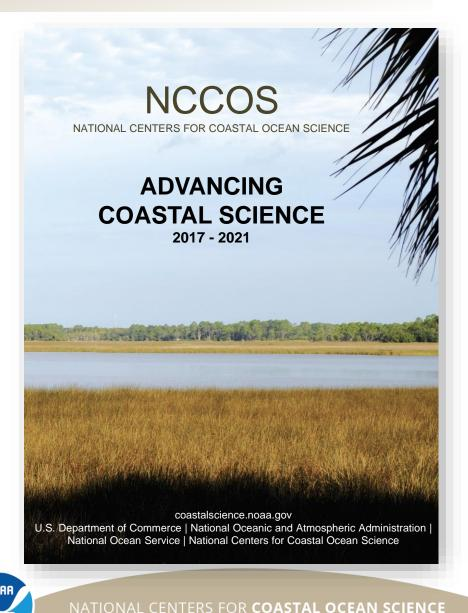
Sherri L. Fields NCCOS Charleston Lab Director & Deputy Division Chief Stressor Detection & Impacts Division



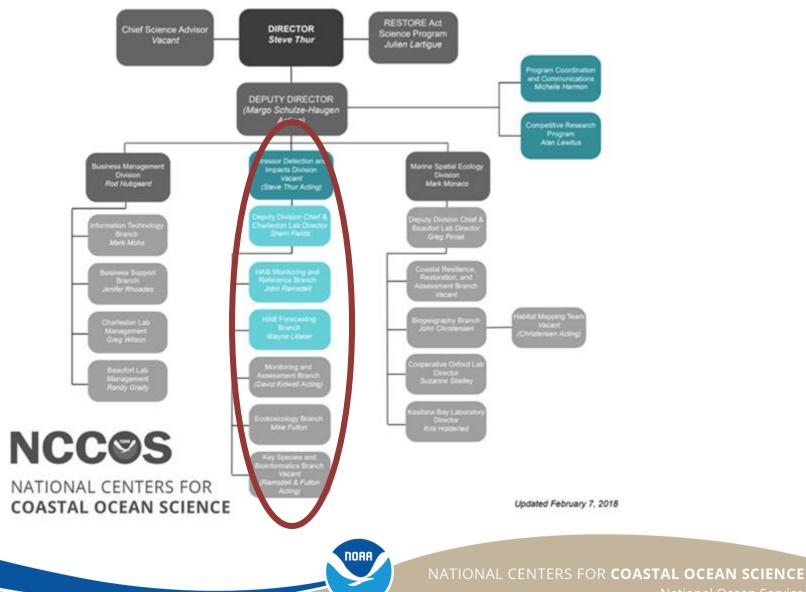
NATIONAL CENTERS FOR **COASTAL OCEAN SCIENCE** National Ocean Service

### Outline

- Division Overview
- HABHRCA Directive
- Role Under Strategic Plan
- People & Places
- Implementation Plan



### **Overview: SDI Organization**



National Ocean Servic

### **Overview:** Stressors

- Alter state of ecosystem
- Include
  - Harmful algal blooms
  - Chemical contaminants
  - Nutrients
  - Pathogens
- Impacts
  - Species
  - Ecosystems
  - People
  - Economies





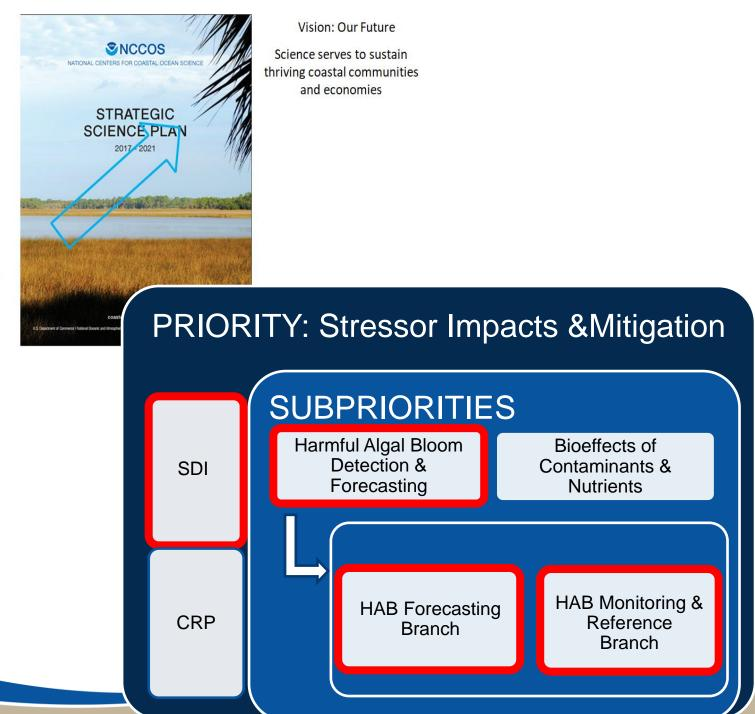


NATIONAL CENTERS FOR **COASTAL OCEAN SCIENCE** National Ocean Service

### **HABHRCA** Authorization

- Increase the availability to appropriate public and private entities
  - Analytical facilities & technologies
  - Reference and research materials
  - Operational forecasts
  - Mitigate adverse impacts of HABs
- Working cooperatively and avoiding duplication





Mission: Our Purpose

Deliver ecosystem science solutions for stewardship of the nation's ocean and coastal resources

### **SDI: HAB Detection & Forecasting**

HAB	<ul> <li>Conducts applied research needed to inform ecological forecasts</li> </ul>
Forecast	Advances satellite methods for detecting HABs
	<ul> <li>Develops and delivers ecological forecasts</li> </ul>
Branch	Helps stakeholders mitigate HAB impacts

- HAB Monitoring & Reference Branch
- Develops monitoring technology
- Validates methods (human & autonomous)
- Validates measurements
- Serves as reference laboratory
- Trains managers and volunteers



NATIONAL CENTERS FOR **COASTAL OCEAN SCIENCE** National Ocean Service

### **SDI** People





#### **HAB Forecast Branch**

- Supervisory Research Ecologist (1)
- Fish Biologist (molecular biologist) (1)
- Oceanographer (5)
- Physical Scientist (1)
- Contract Oceanographer (5)
- Contract Meteorologist (1)
- NRC Post Doc (1)

#### HAB Monitoring and Reference Branch

- Supervisory Research Physiologist (1)
- Research Chemist (3)
- Chemist (1)
- Research Oceanographer (2)
- Laboratory Technician (2)
- Contract Oceanographer (2)
- Contract Mass Spectrometrist (1)



### **SDI** Facilities

"....R&D essential to accomplishing NOAA's missions depends on sophisticated research facilities and hardware, including laboratories, instrumentation...... "NAO 216-115A

#### NCCOS Program Office and Headquarters — Silver Spring, MD.

- Offices and state of the art computational facilities
- Recognized internationally for work on HAB, contaminants and Marine spatial ecology

#### The NOAA Beaufort NC Laboratory

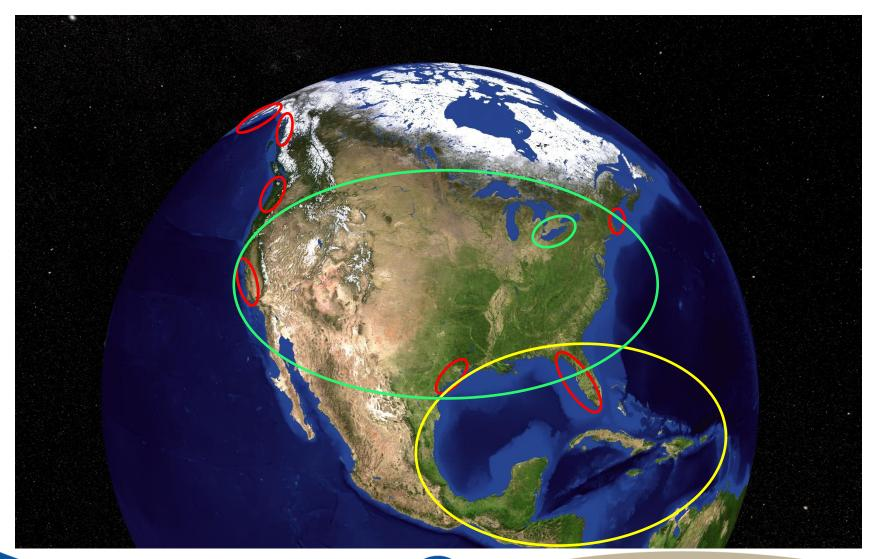
- Shared with NOAA Fisheries and National Estuarine Research Reserve
- Recognized research on harmful algal blooms, seagrasses, coral reefs, seafloor mapping, aquaculture, and salt marsh ecology.

#### NCCOS's Charleston SC Laboratory and Hollings Marine Laboratories (HML)

- Charleston lab: Recognized for HAB research, chemistry, toxicology, molecular, microbiology, and ecology
- HML: partnership between NCCOS, the NIST, MUSC, SC Dept. Natural Resources, and the College of Charleston



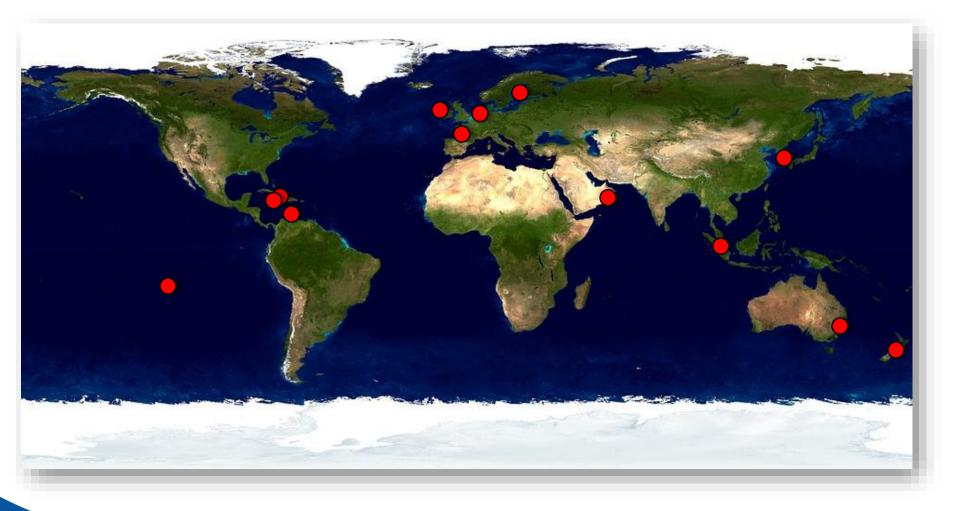
### Where We Work Nationally





NATIONAL CENTERS FOR **COASTAL OCEAN SCIENCE** National Ocean Service

### **Global Collaborations**



NNA

NATIONAL CENTERS FOR **COASTAL OCEAN SCIENCE** National Ocean Service

### **NCCOS HAB Implementation Plan**

#### Focus Area 1

- Lake Erie HAB Forecast
- Gulf of Maine Forecast
- Gulf of Mexico Forecast
- Assess R&D forecasts for potential transition

#### Focus Area 3

- Phytoplankton Monitoring Network
- Expand customer accessibility to HAB observations
- Phytoplankton monitoring network technologies

#### Focus Area 4

- Second Generation ESPs
- Third Generation ESPs
- Flow Cytobot
- Multiple toxin sampling and detection
- Address detection technology gaps

#### Focus Area 5

- Assure harmonized standard methods and reference material
- Publish guidance seafood safety mangers
- Analytical method development
- Reference material calibration
- Promote user laboratories



### Internal collaboration

#### Sources HAB Response

Summary • Documents Capabilities • Current Drivers Past references Planning documents Outreach Activity Tracker Links	Contacts Maggie Broadwater, PhD Analytical Response Team, CCEHBR maggie.broadwater@noaa.gov 843-762-8535 (office); 843-670-8994 (cell) Quay Dortch, PhD ECOHAB & PCM, CSCOR quay.dortch@noaa.gov 240-533-0198	Integrate	d HAB Ever	nt Response
Contacts NCCOS HAB Workshop NCCOS News & Features Sitemap	Workshop         Rance Hardison, PhD           S & Features         CCFHR           Rance.Hardison@noaa.gov         Steve Morton, PhD           Phytoplankton Monitoring Network, CCEHBR         steve.morton@noaa.gov           Rick Stumpf, PhD         Rick Stumpf, PhD	HAB Detection	HAB Forecasting	Competitive Research Program
	CCMA richard.stumpf@noaa.gov Marc Suddleson, PhD MERHAB, CSCOR Marc.Suddleson@noaa.gov 301-713-3338 Comments	Phytoplankton Analytical monitoring Response	Remote sensing Forecasts a prediction	ind ECOHAB Event response
	You do not have permission to add comments.			

DOC | NOAA | NOS | NCCOS | Contact Content Owner NOAA Site Guidance | Privacy Policy | FOIA | Disclaimer

NORR

NATIONAL CENTERS FOR **COASTAL OCEAN SCIENCE** National Ocean Service

### Next Up

- Dr. Wayne Litaker, Chief, HAB Forecasting Branch
- Dr. John Ramsdell, Chief, HAB Monitoring & Reference Branch



NATIONAL CENTERS FOR **COASTAL OCEAN SCIENCE** National Ocean Service

# Harmful Algal Bloom Forecasting Branch

To develop and maintain products useful for the American public

- Seek stakeholder engagement
- Evaluate if significant HAB issue present
- Can we fill critical gaps not provided by others
- Engage community involved in research activities and participate providing observations

To accomplish this we:

- Participate in maintenance and growth of observations networks
  - Ever improving satellite surveillance
  - Utilization and improvement of robust computing platforms,
- Cross-NOAA coordination and engagement with regional decision makers and partners
  - IOOS, Regional Associations [RAs]
  - Non-governmental organizations [NGOs] and academic institutions) who drive product development and implementation
- Conduct laboratory and field research essential to inform forecast products





# Overview

- Projects involving ecological, toxicological and molecular expertise
  - Alaska paralytic shellfish poisoning
  - Ciguatera fish poisoning
- Future Directions
  - Transition activities
  - Chesapeake Bay
  - North Carolina
  - Layer on National map for aquaculture



#### Issue: Alexandrium & Paralytic Shellfish Poisoning in Alaska

#### **Paralytic Shellfish Poisoning**

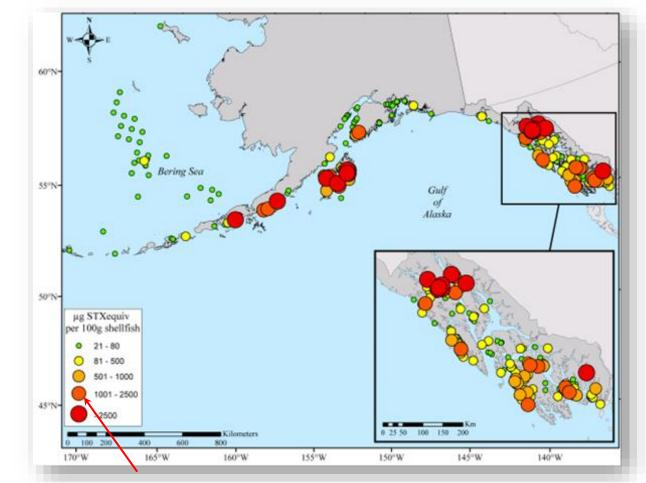
- Alexandrium species
- Saxitoxins (>20 forms)
- Potent neurotoxins



- Human illness, only place US results in death
- Shellfish closures
- Economic burden
- Marine mammals & seabird mortality?







#### Potentially lethal > 500 μg STX equivalents per 100 g shellfish

#### **Partners**

#### **NOAA** Beaufort Laboratory, NC





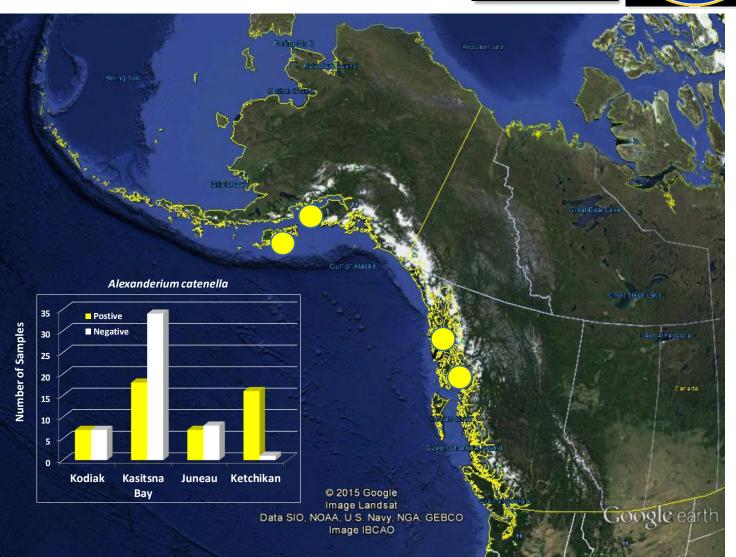
### NOAA Kasitsna Bay Laboratory, AK



**SDI HAB Forecasting** 

# We Developed Methods for Mapping & Detection Toxic Species in AK

- A. catenella\*
- A. ostenfeldeii
- Developed speciesspecific qPCR assays
- Widely distributed





### Distribution & Abundance of *Alexandrium* catenella in Kachemak Bay & Lower Cook Inlet

Objectives:

Use qPCR assay to:

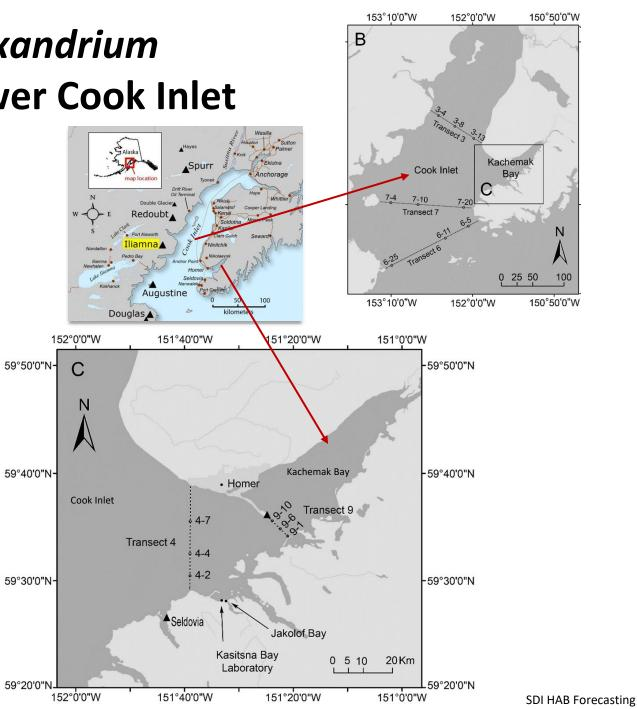
Characterize distribution & abundance

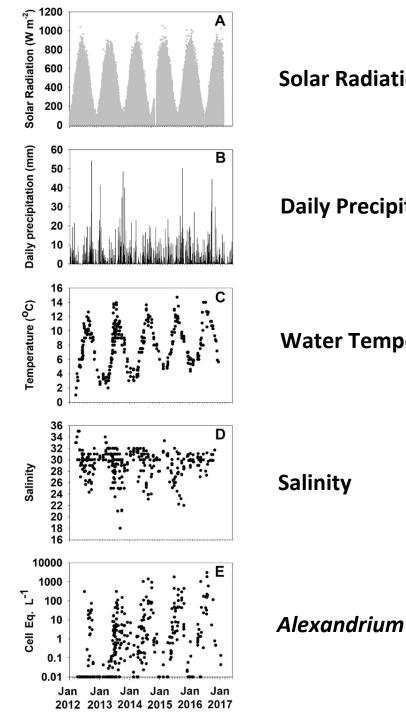
Document local bloom seasonality

Governing environmental factors

2012 - 2016

During North Pacific warming event



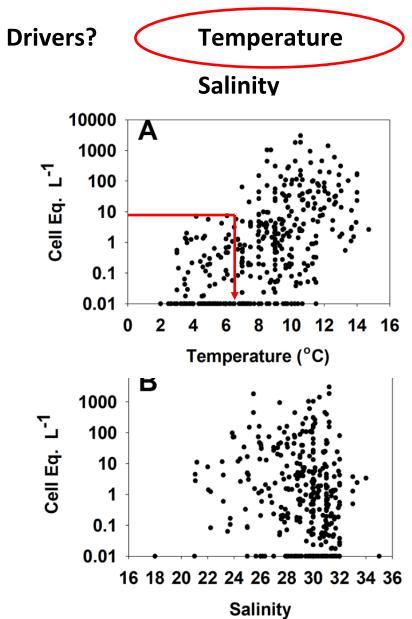


**Solar Radiation** 

**Daily Precipitation** 

Water Temperature

#### Seasonal Alexandrium bloom cycle



**SDI HAB Forecasting** 

### Our model led to HAB Risk Assessment Tool

Forecast Webpage http://www.aoos.org/k-bay-hab/

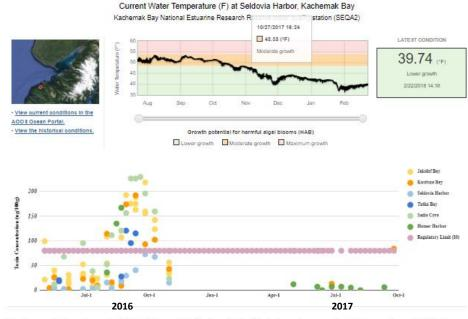
- Allows estimated risk
- Lets multiple user groups post toxicity data real time
- Direct link to customers



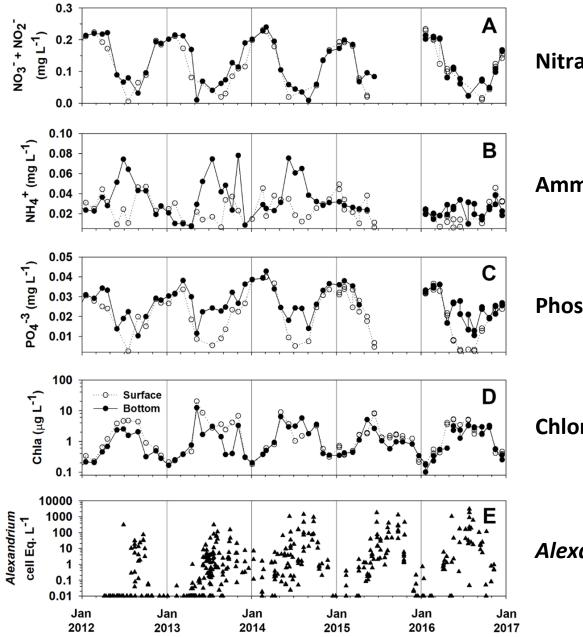
Harmful Algal Bloom Information System for Kachemak Bay, Alaska

Jump to: Background - Weekly Monitoring Reports - Shellfish Recourses

This Harmful Algal Bloom (HAB) Information System provides information on current water temperatures in Kachemak Bay and how these temperatures may affect the development of HABs and resulting shellfish toxicity. HABs are large increases in the amounts of toxic species of marine algae, also known as phytoplankton, that can cause human illnesses such paralytic shellfish poisoning (PSP). PSP events can cause illness in people, primarily from eating shellfish that filter phytoplankton for food and may concentrate toxins in amounts dangerous to both people and marine mammals.



The top graph shows the potential for HAB growth in Kachemak Bay, Alaska based on current water temperature at Seldovia Harbor. The bottom graph shows concentrations of PSP toxins measured in shellfish tissue at several Kachemak Bay locations, with results grouped by week. Different methods are used for shellfish testing (listed below). Phytoplankton species that cause PSP grow slower at colder temperatures and faster in warmer temperatures. The temperature ranges for HAB growth (top graph) are represented as: Low Growth Potential (green band), Moderate Growth Potential (orange band) and Maximum Growth Potential (pink band). Maximum Growth Potential (bit below). Bytoplay the growth of HAB species, but other factors, such as nutrients, also play a role.



Nitrate + Nitrite

Ammonium

Phosphate

Chlorophyll

Alexandrium

#### Alexandrium blooms Kachemak Bay

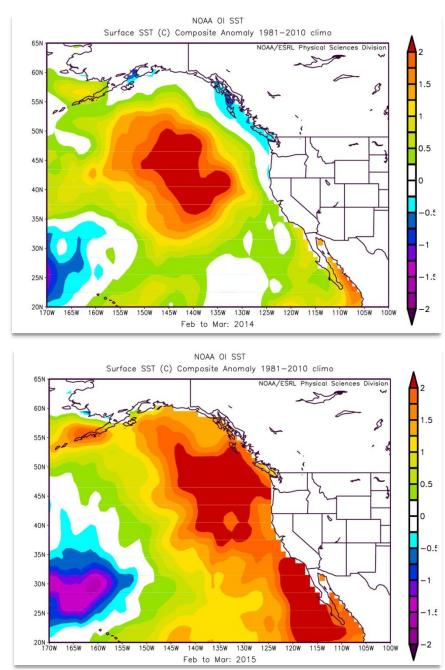
- Start April May
- After main phytoplankton bloom
- Peak in Aug-Sep (Temp.)
- Nutrients not limiting

#### **Other Drivers ?**

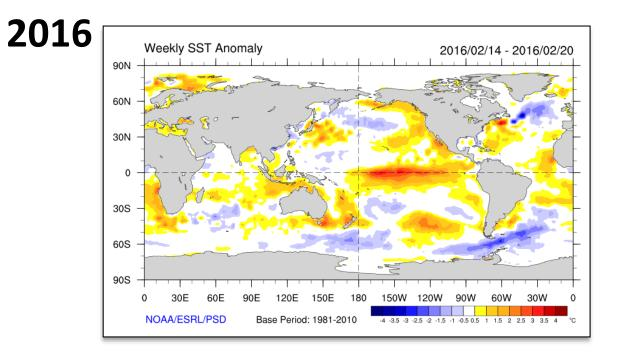
- Hydrodynamics
- Cyst beds
- Grazing



2015

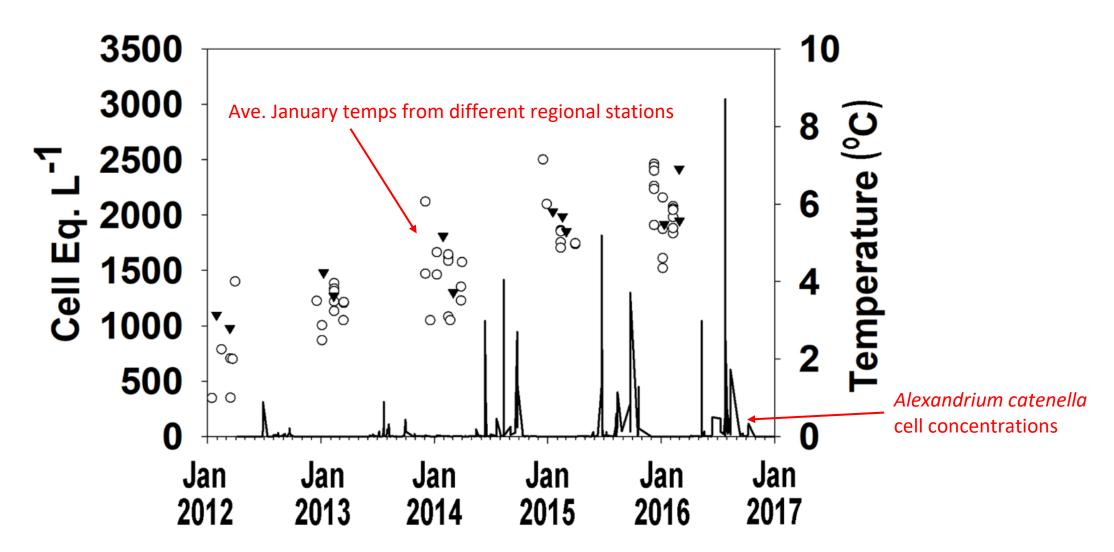


#### The warm water blob

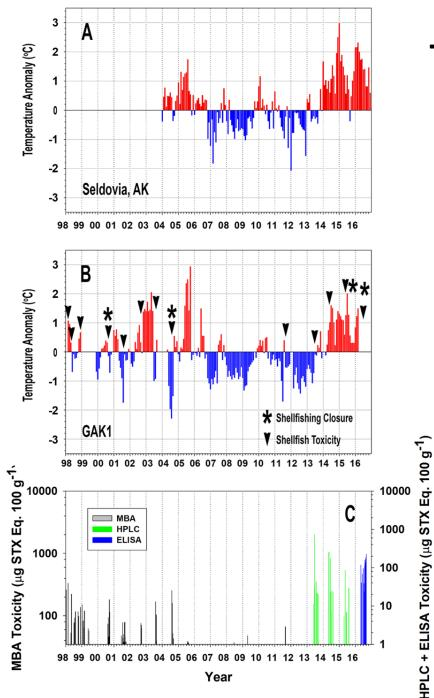


SDI HAB forecasting

### **Regional Warming vs Bloom Intensity**



Alexandrium response to increase in temperatures over course the study



#### **Temperature anomalies and PSP Risk**

- >0.5 1°C temperature anomalies associated with increased toxicity and closure shellfish beds in K-Bay
- Means small changes temperature significantly increase risk PSP

#### FY14 and FY16 Portfolio Project: Risk Assessment in Kachemak Bay

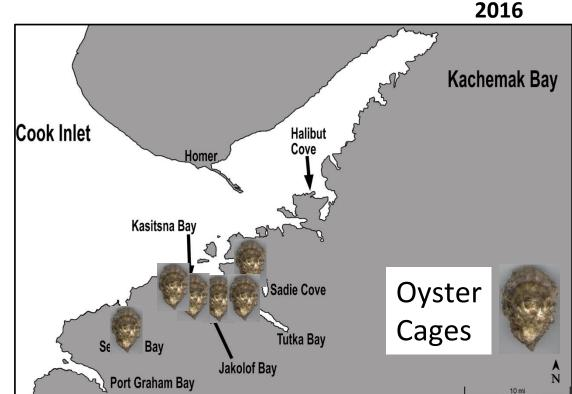
#### **Objectives**

- Improve HAB Monitoring and identify environmental drivers of *Alexandrium* abundance.
- Test bagged shellfish as monitoring tool.



Toxicity Monitors



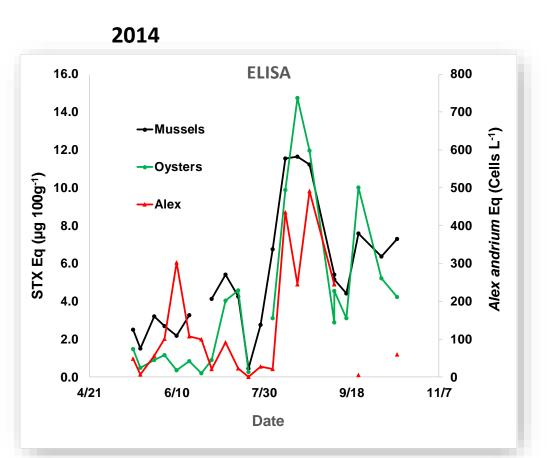




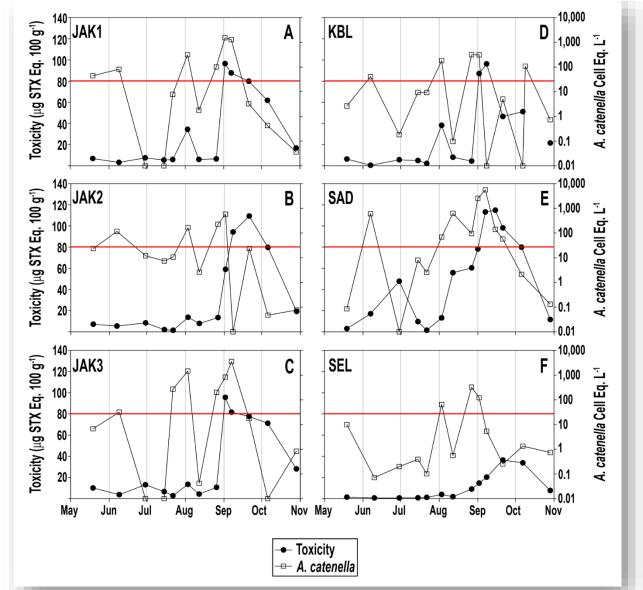
### Used mussels and oysters as sentinel species

2016





- 100 Alexandrium cells L<sup>-1</sup> toxicity increases substantially
- ~500 (400 600) Alexandrium cells L<sup>-1</sup> toxicity increases above regulatory limits



#### Rapid Test Kit Testing in Old Harbor, Ouzinkie and Kodiak City





# 🛞 SeaTox Research Inc







RESEARCH RESERVI





Measure 5-10 minutes, easy to run with minimal training

omoic Acid

Train shellfish sampling groups in Kodiak Communities for monthly sample collection of Butter Clams in Old Harbor, Ouzinkie, and Kodiak City.

Project kickoff workshop – Aug 2016

 Ouzinkie, Old Harbor site visits
 Coordination of sample collection
 Receive samples & ship to Beaufort Lab for analysis

# Slated to go out twice this year to do more training, particularly with respect to the tissue study described next.









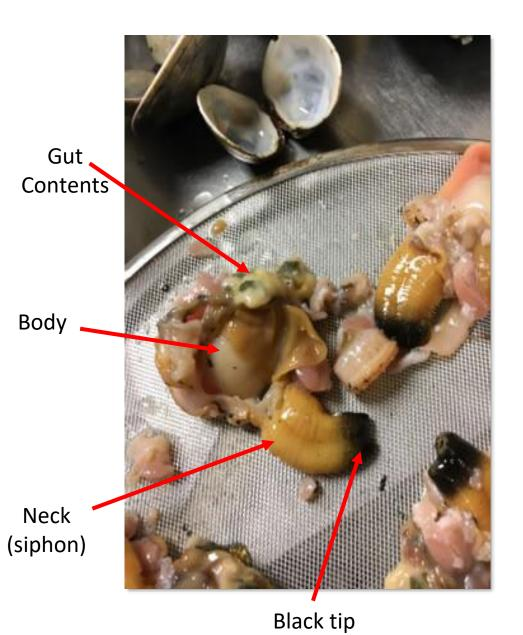












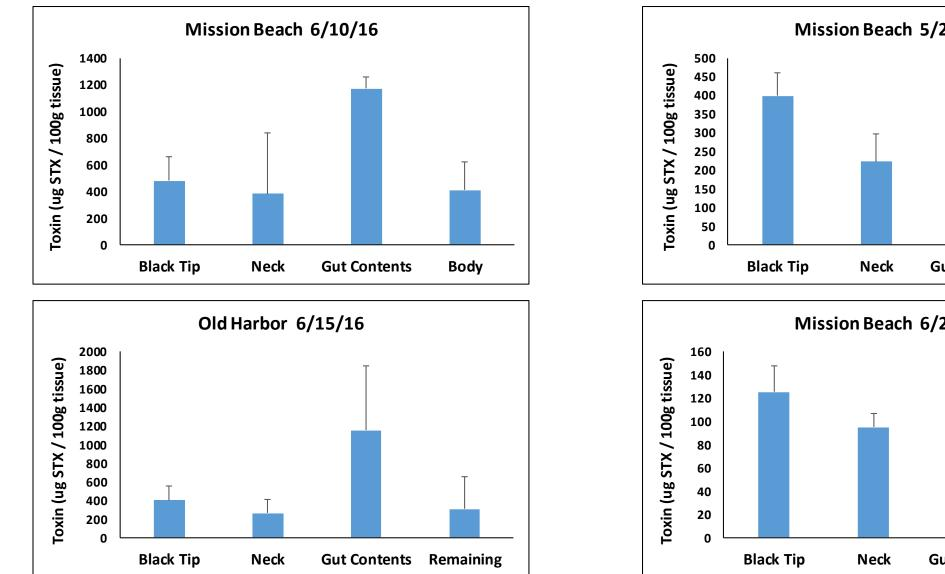


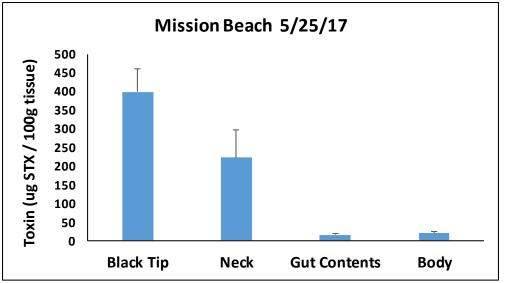


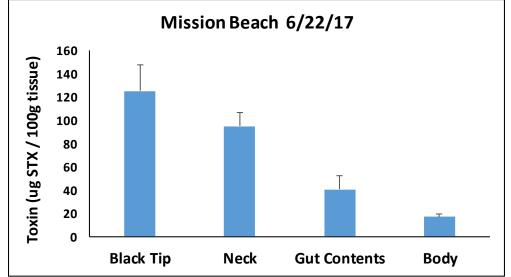
**Tissue Separation** 

Cleaning & Shucking

#### Saxitoxins in Butter Clam Tissue



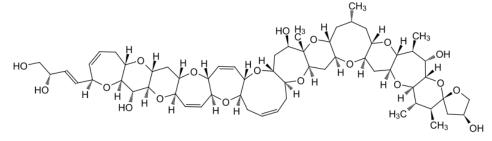




# **Issue: Ciguatera Fish Poisoning - CFP**

- CFP most common non-bacterial seafood related illness
- ~ 50,000 estimated cases annually
- Ciguatoxins (CTXs) produced by benthic microalgae, genera Gambierdiscus and Fukuyoa
- Concentrates in marine food chain
- Symptoms include gastrointestinal distress, mild to severe neurological and cardiovascular symptoms, rarely death






Ciguatoxin CTX1B (many congeners)



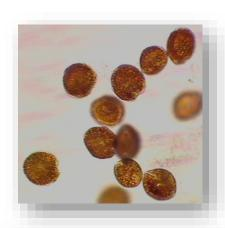
Gambierdiscus cells



# Unknowns

- How many species exist and how are they distributed?
- Are some species more toxic than others?
- Best sampling method?
- Can toxin screening methods be improved?







Gambierdiscus habitats



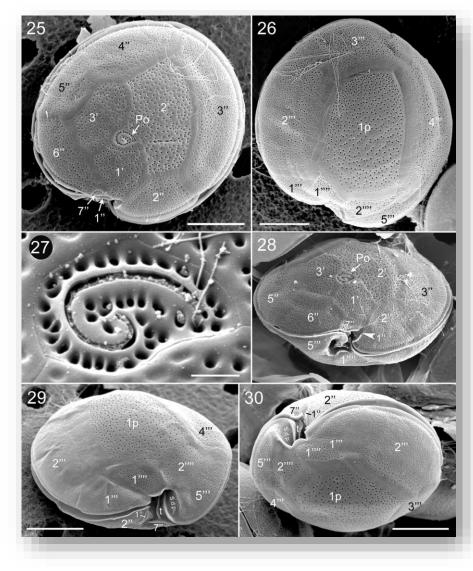


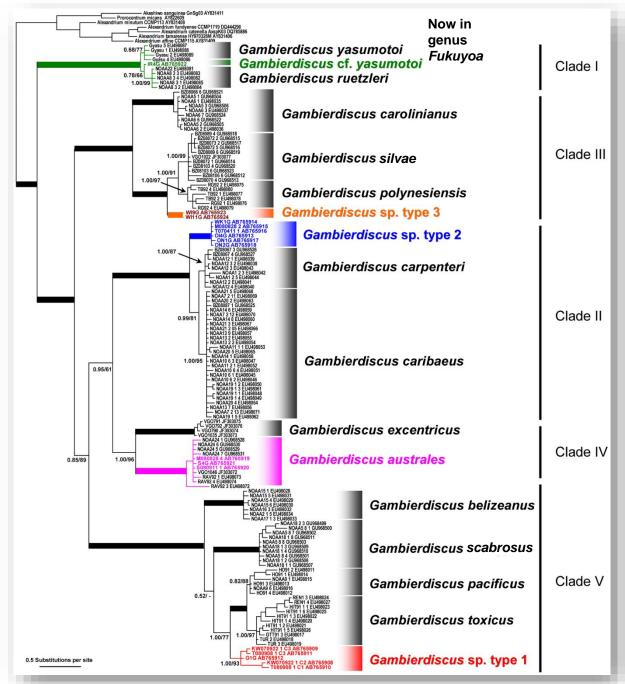




SDI HAB forecasting

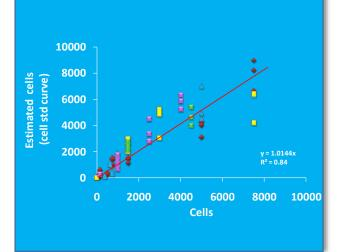
### **Revised Taxonomy**





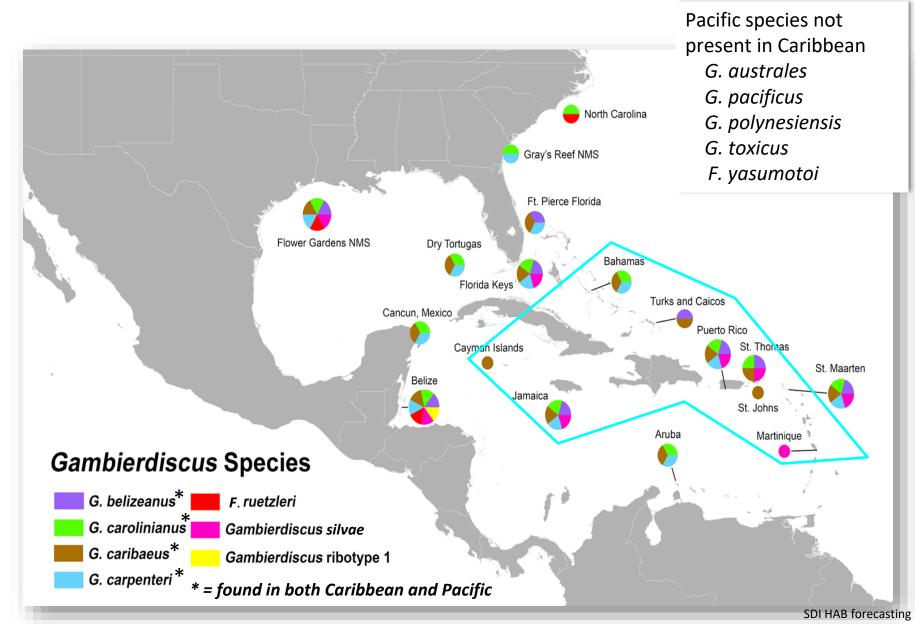
### **Established Caribbean Gambierdiscus Distribution**

#### Developed species-specific PCR assays



Vandersea et al. 2012, J. Phycol. Litaker et al. 2018, submitted J. Phycol.

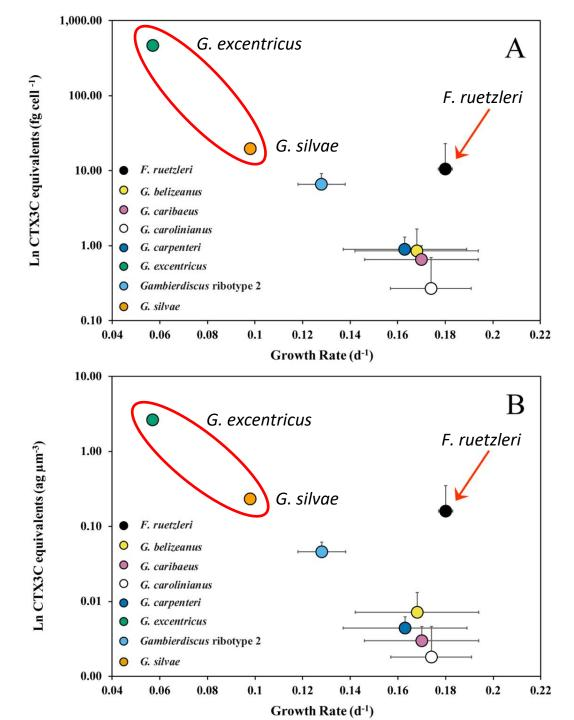
- Species indistinguishable by light microscopy
- Have to use molecular identification
- Found widely distributed



# **Determined Species toxicity**

- *G. excentricus* and *G. silvae* most toxic
- Developed species-specific
   PCR assays
- Test if abundance of high toxicity species correlates with CFP occurrence

Litaker et al. 2017, PLoS ONE Pisapia et al. 2017, Marine Drugs Pisapia et al. 2017, Harmful Algae



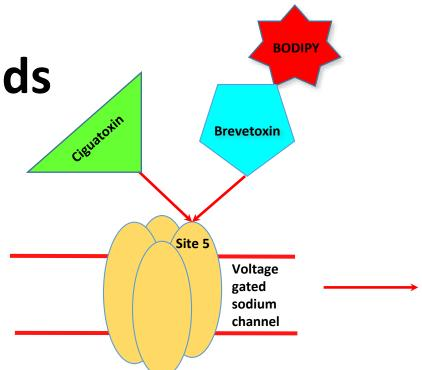
# **Alternative Toxin Detection Methods**

- Ciguatoxins difficult & expensive to measure
- Looking for alternatives screening methods
- Co-developed fluorescent receptor binding assay for ciguatoxins
- Commercialized by <u>A SeaTox Research Inc</u>

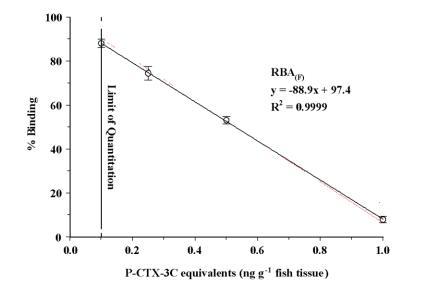
(http://www.marbionc.org/gallery/detail.aspx?id=2274946)

• Rapid calcium flux assay for detecting ciguatoxins and maitotoxins

Litaker et al. 2014, ICHA proceedings Hardison et al., 2016 PLoS ONE Lewis et al., 2016 PLoS ONE



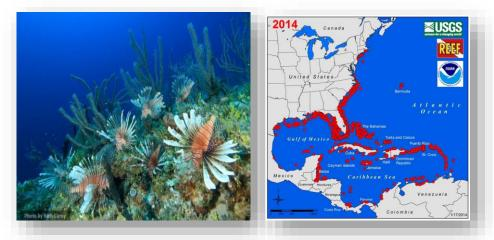




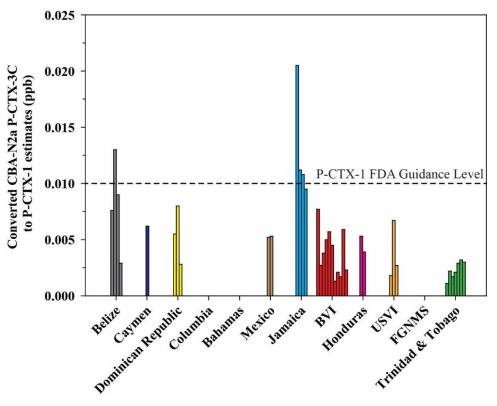
# Are Invasive Lionfish Ciguatoxic?

- Lionfish causing reef destruction
- Good to eat so can fishery be developed as control mechanism?
- Depends on how likely are they to become ciguatoxic?
- Tested 293 Lionfish (13 locations, 74 sampling sites) in the Caribbean and Gulf of Mexico
- Found, lionfish in most parts Caribbean likely safe, particularly with moderate consumption (NOT A RECOMMENDATION)
- Management must be nuanced

Hardison et al., 2018 accepted PLoS ONE Darius et al. 2017, Toxins




Lionfish and rang extension since first introduced Caribbean and Gulf of Mexico

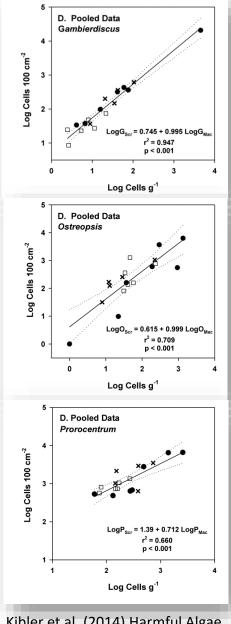


SDI HAB forecasting

# **Improved Sampling Method Using Artificial Substrates**



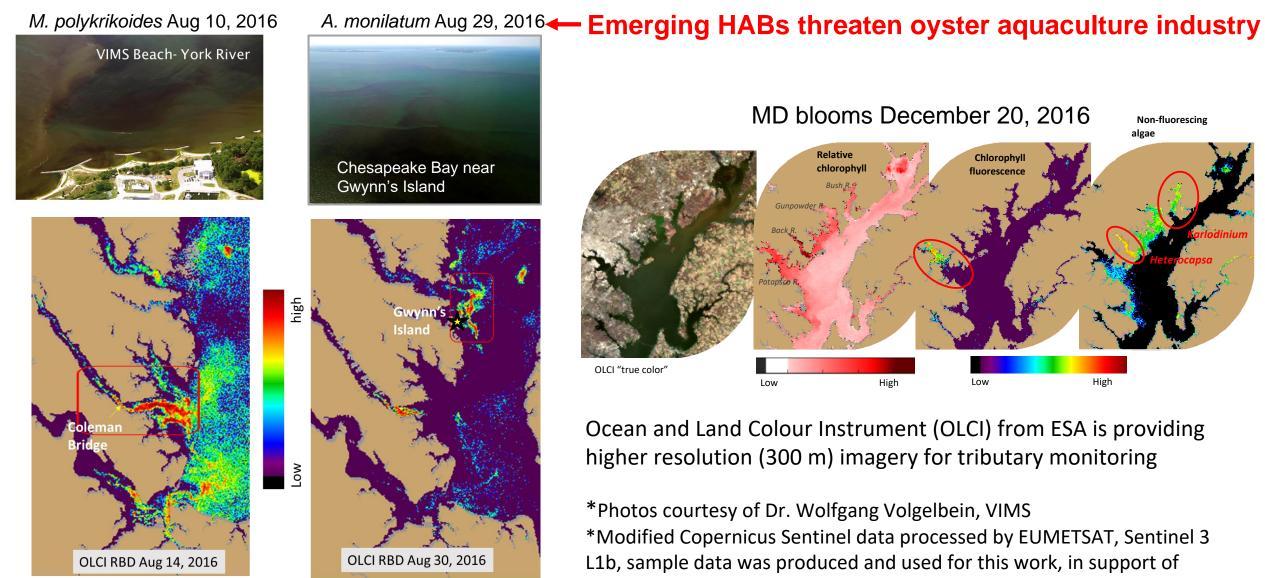
10 cm

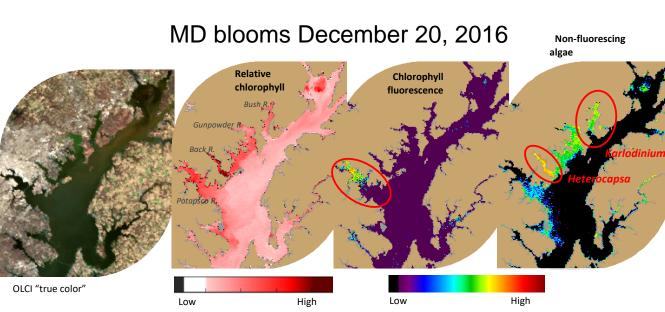


Kibler et al. (2014) Harmful Algae Leaw et al. (2018) In press Harmful Algae Method now used worldwide

- 24 h incubation
- Simple to use
- Replication / non destructive
- Clean samples
- Obtain cells cm<sup>-2</sup> (cells 100cm<sup>-2</sup>)

# **New Directions: Chesapeake Bay**





Ocean and Land Colour Instrument (OLCI) from ESA is providing higher resolution (300 m) imagery for tributary monitoring

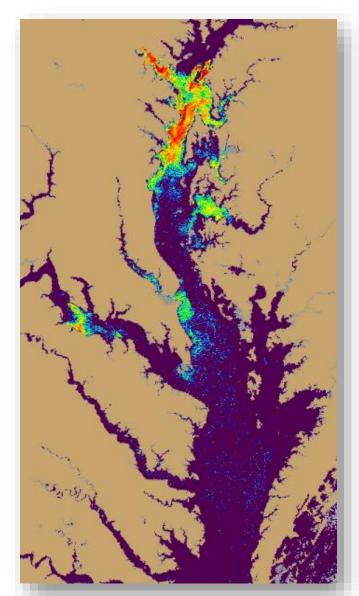
\*Photos courtesy of Dr. Wolfgang Volgelbein, VIMS \*Modified Copernicus Sentinel data processed by EUMETSAT, Sentinel 3 L1b, sample data was produced and used for this work, in support of Sentinel 3 evaluation

# **Develop Habitat Model**

- Blooms can be hard to distinguish
- FY18 activities
  - Provide satellite imagery to states and universities
  - Collect spectral data to improve satellite algorithms
  - Conduct lab culture studies needed to improve algorithm development
  - Imitate development habitat based model to identify blooms

# Stakeholders


 VIMS, VA and MD State Departments of Environmental Quality



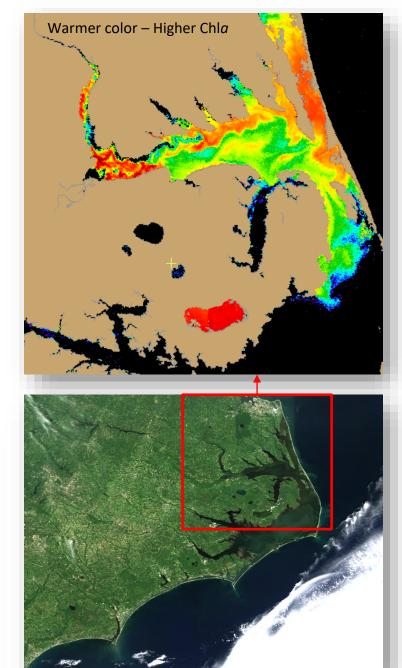
Blooms occurring in upper Chesapeake Bay

# HAB Monitoring in NC

- Provide imagery to stakeholders in Albemarle Sound, NC
- Collaborate with NCSU on testing passive sampling devices for toxins
- Develop web site automatically delivers these data to the public



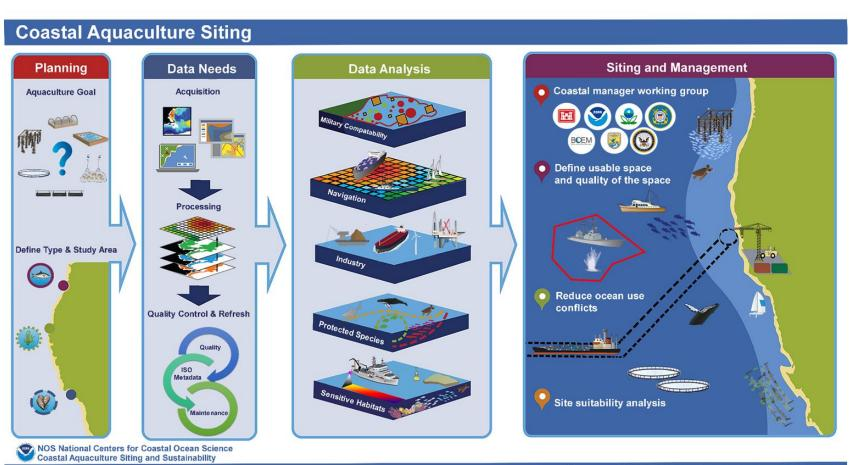




True Color Image

# HAB Layer for National Aquaculture Planning Tool

- HABs can devastate offshore aquaculture facilities
- Crucial that HAB information is included in National Plan

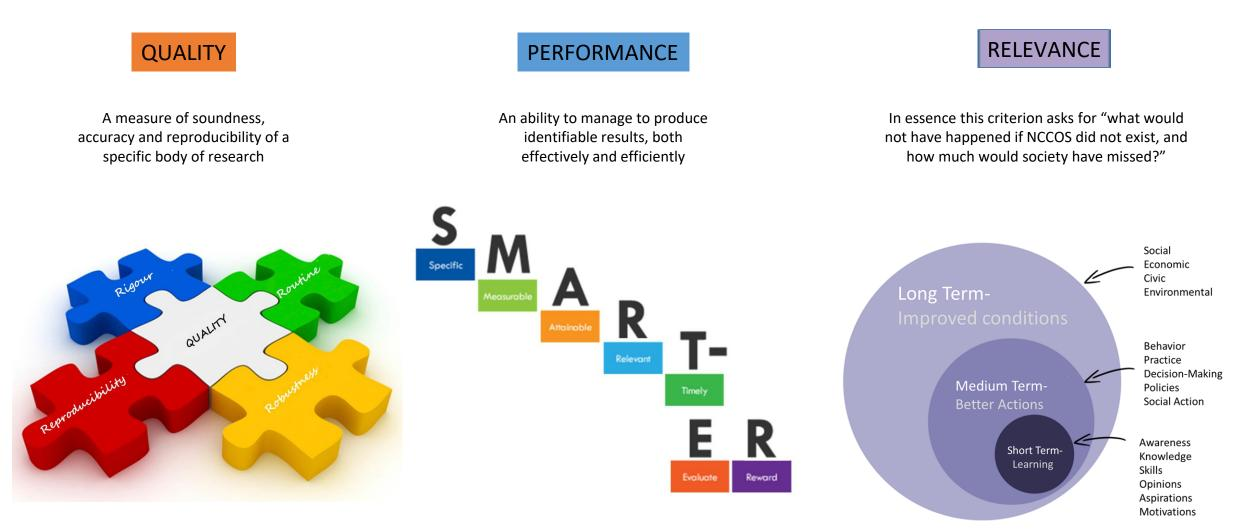


Some graphics courtesy of IAN, UMCES, NCCOS BioGeo, and the Marine-life Data and Analysis Team (MDAT)

# HAB Monitoring & Reference Branch Overview

## **NAO 216-115A: RESEARCH AND DEVELOPMENT IN NOAA: Section 3.08** <u>Accountability</u>: NOAA's R&D will be regularly evaluated and adjusted based on objective reviews.

John Ramsdell, Branch Chief



## A Federal Program on Maine Biotoxins Since 1992



## HARMFUL ALGAL BLOOM AND HYPOXIA RESEARCH AND CONTROL ACT OF 1998 R E P O R T OF THE COMMITTEE ON COMMERCE, SCIENCE, AND TRANSPORTATION on S. 1480

"Before 1992, the Federal government did not expend much direct effort on HABs. Some funding was spent on a case-by-case basis if a new HAB occurred, but there was neither a pro-active orientation, nor a significant ongoing program dedicated to the HAB problem. Overall, federal funding levels were very low relative to the scope, complexity, and importance of HABs. As concerns about the problem increased in the 1990's, the Federal government began to devote greater attention to HABs. In 1992, NOAA sponsored a workshop with the HAB research community to develop a National Plan.

The workshop yielded a national research agenda and the creation of a Marine Biotoxins Program in NOAA."



# Why an Intramural Research Program

The purpose of an intramural research program is to conduct, in government laboratories, distinct, highimpact research that cannot be readily funded or accomplished in traditional academia.

Such as work that:

- · addresses emerging public health issues or threats;
- requires quick mobilization of existent capability and resources;
- requires the cooperation of local, state, tribal, or international governments;
- requires validation to meet regulatory standards;
- · assures transition of research to application.

# **NOAA's Intramural Research**



NOAA maintains both intramural and extramural research investments.

Some programs invest the majority of their R&D funding internally, at labs and science centers with federal employees. Other programs invest the majority of their funding to external R&D partners, at universities, industry, and other research institutions.




Rick Spinrad NOAA's Chief Scientist 2012-2017


# NOAA Administrative Order (NAO) 216-115A

provides the principles around which the determination should be made about where to invest research funding based on the expected time to maturity of research investments.

- Internal investments allow direct engagement between the users and researchers.
- External investments allow flexibility and 'course-corrections' through grants and contracts.



Isolate toxins, characterize structures and action Develop specific tests for toxins Develop forecasting capabilities Determine source and fate of toxins in food webs Develop management and mitigation strategies Improve databases for HAB events Develop communication programs Provide rapid response to toxic outbreaks



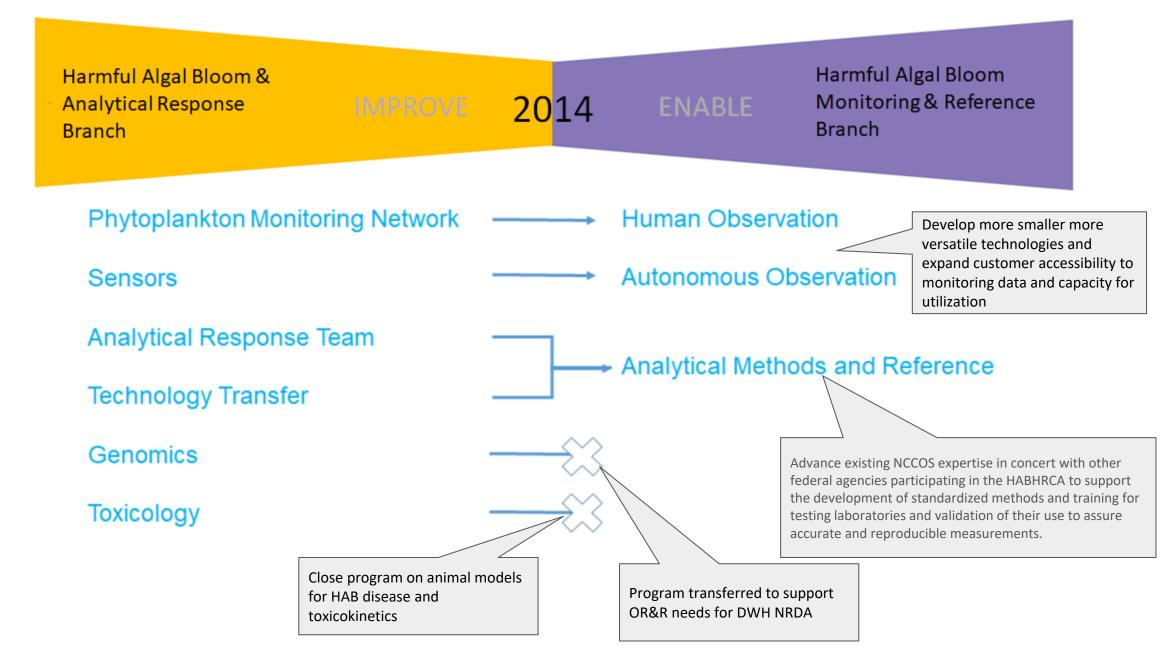
Improved detection of HAB toxins and species Improved monitoring and forecasting Improved protection of human health Improved protection of endangered species Improved prevention and mitigation strategies Improved economic cost estimates of HAB events Improved economics for shellfish safety An educated and informed public

1992DEVELOP2020IMPROVE2014ENABLE

HABHRCA Act of 2014 requires NOAA under sec. 603A(f) to: Increase the availability to appropriate public and private entities of (A) analytical facilities and technologies, (B) operational forecasts, and (C) reference and research materials;

Work cooperatively and avoid duplication of effort with other offices, centers, and programs within the National Oceanic and Atmospheric Administration, other agencies on the Task Force, and States, tribes, and nongovernmental organizations to coordinate HAB and hypoxia activities and research.





# An Intramural Research Program Tracks to the Strategic Plan

**OVERVIEW** 

#### Purpose

The NCCOS HAB sub-priority strategically supports NOAA responsibilities described in Section 603A(f) of HABHRCA. The National Science and Technology Council Subcommittee on Ocean Science and Technology's Comprehensive HAB and Hypoxia Research Plan and Action Strategy outlines Federal agencies' roles and responsibilities, identifies challenges, and recommends actions to address these events.

Over the next three to five years NCCOS will specifically focus on the following priority areas:

**FOCUS AREA 1:** Early warning forecasts of HAB extent, trajectory, and toxicity, so managers can implement early action (e.g., changes in water treatment protocols, targeted closures of certain fisheries or shellfish harvests) to more (cost) effectively and efficiently mitigate the impacts of HABs;

**FOCUS AREA 2:** Scenario predictive models of HAB abundance and toxicity that establish their relationship to causative factors, to improve management strategies for preventing and mitigating HABs and their ecosystem (including socioeconomic) impacts, and assess the effectiveness of prevention and control practices;

FOCUS AREA 3: Volunteer observation opportunities through the Phytoplankton Monitoring Network human infrastructure to educate citizens, test new technologies, and inform managers of the onset of toxic bloom events; STEVE MORTON: 1:00 PM Today


FOCUS AREA 4: New detection technologies, such as test kits, autonomous sensors, and portable field instruments that enable local observations to support operational and demonstration forecasts, and provide states, municipalities and tribal nations with the ability to identify and quantify HAB species and toxicity; GREG DOUCETTE: 1:20 PM Today

FOCUS AREA 5: Analytical methods and reference materials which leverage existing NCCOS expertise, will be advanced in concert with other federal agencies participating in the HABHRCA IWG to support the development of standardized methods and training for testing laboratories and validation of their use to assure accurate and reproducible measurements nationwide. MAGGIE BROADWATER: 1:40 PM Today



# HAB Monitoring and Reference Branch- Quality Measures

A measure of soundness, accuracy and reproducibility of a specific body of research



**Rigour** - A certain level of experience and training that provides an appropriate level of circumspection.

**Reproducibility** - The use of multiple approaches to address a question.

**Routine -** The management of quality.

**Robustness** - That which is credibly inferred from the application of our findings.

# **Rigour** - A certain level of experience and training that provides an appropriate level of circumspection **QUALITY**



**Expert-** No longer relies on rules, guidelines or maxims. Intuitive grasp of situations based on deep tacit understanding. Analytic approaches used only in novel situations or when problems occur. Vision of what is possible. Has an authoritative or deep holistic understanding, deals with routine matters intuitively, able to go beyond existing interpretations, achieves excellence with ease. Dreyfus, S E (1981) Four models v human situational understanding: inherent limitations on the modelling of business expertise USAF Office of Scientific Research, F49620-79-C-0063.

1992	1993	1994	1995	1996	1997	1998	1999	2000	2001	2002	2003	2004	2005	2006	2007	2008	2009	2010	2011	2012	2013	2014	2015	2016	2017	2018
RAMSD	ELL	SUPER	VISORY	RESE	ARCH	PHYSIO	LOGIST	г																		
DOUCE	TTE	RESEA	RCH OC	EANO	GRAPH	HER																				
VAN DO	OLAH	RESEA	RCH CH	IEMIST	Г																					
MOELL	ER	RESEA	RCH CH	IEMIST	ī.																					
LEIGH	IELD	CHEMI	ST																							
MORTO	ON						RESEA	RCH O	CEANO	GRAPH	IER															
FIRE								-						CHEM	IST (co	ntracto	or)									
MIKULS	SKI							OCEAN	IOGRA	PHER (	contra	ctor)							(term I	FED)						
FURQU	AY							OCEAN	IOGRA	PHER (	contra	ctor)							(term l	FED)						
WANG												MASS	SPECT	ROMET	RIST (O	CONTR	ACTOF	()								
BROAD	WATE	ER															RESEA	RCH CI	HEMIST	T .						

Current contractors have received NOS EOY/Team member of the year 2014, 2016 and 2017





5500 triple quad mass spectrometer

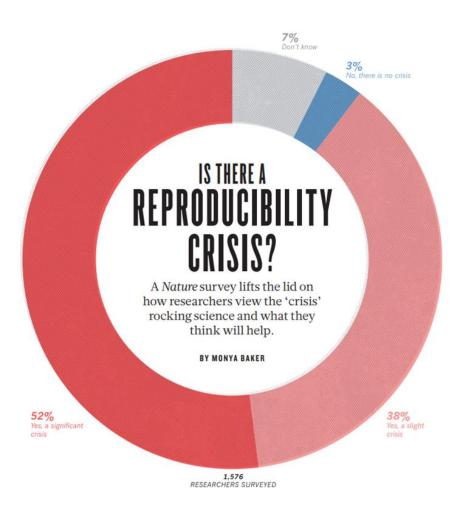
**Analytical equipment and specialized laboratories.** A fleet of mass spectrometers, high resolution microscopes and sensing platforms is expertly maintained by our scientific staff to maintain peak performance and lifespan.

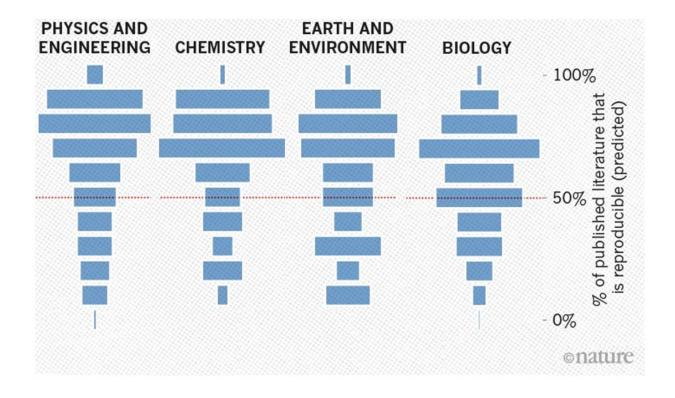


1992	1993	1994	1995	1996	1997	1998	1999	2000	2001	2002	2003	2004	2005	2006	2007	2008	2009	2010	2011	2012	2013	2014	2015	2016	2017	2018
	API SC	IEX III t	riple q	uad ma	ass spe	ctrom	eter																			
		FlowC	ytome	ter																						
						FINIGA	N LCQ	single	quad n	hass sp	pectro	meter														
									/	AP SCI	EX trip	le qua	d 4000													
									5	Scanni	ng Ele	ctron N	vicroso	cope												
												AP SCI	EX 400	0 triple	quad	Q TRA	P									
													BIODO	)T prot	ein arr	ay blot	ter								New N	lodel
														AP SCI	EX trip	le quad	d time	of fligh	nt mass	spectr	omete	r				
AO 216-1	15A: 9	Section	3.05	Facilit	ies ar	nd Infr	astruc	ture: 1	The co	mplex,				BIOCO	re q s	Surface	plasm	on reso	onance	bioser	nsor sy	stem				
ansdiscipl	inary a	and lo	ng-terr	n R&[	D esse	ential	to acc	omplis	hing N	IOAA's												ESP				

NAO 216-115A: Section 3.05 Facilities and Infrastructure: The complex, transdisciplinary and long-term R&D essential to accomplishing NOAA's missions depends on sophisticated research facilities and hardware, including laboratories, instrumentation, ships, aircraft, satellites, moored platforms, autonomous vehicles, high performance supercomputing, test beds, proving grounds, data repositories, computer models and information systems







Several studies across many fields estimate that <u>only around 40% of published findings can be replicated reliably</u>

## Routine - The management of quality.


Toxin Analysis Management Team (TAMT)

This team is a multidisciplinary group of scientists who determine what analyses, if any, any will be performed and to assign staff responsibilities. The TAMT also assures all final reports for quality and accuracy prior to its release to the originator of the request.

The S&R design and success of the Analytical Response Team in defining the cause of marine animal mortality events drew the attention of the IBM Advanced Business Institute (ABI) Stephen Haeckel, Director of Strategic Planning, familiar with red tides as a coastal resident an authority on sense and respond business design, and author of "Adaptive Enterprise" (Harvard Business School Press, 1999). Mr. Haeckel and worked with the team to design to TAMT.



The largest S&R implementation to date is a multi-billion dollar systems integration project involving 3,000 people. The smallest is a seven person organizational design for responding to what the United States National Oceanic and Atmospheric Administration calls "coastal mortality events." - Stephen Haeckel



Published in 2016 the Workbook features the NOAA Team as one of three case studies

# **Routine -** The management of quality.

2001 LEIGHFIELD

## 2006 FIRE

2014 BROADWATER

#### TAMT Meeting Participants: Maggie Broadwater, Tod Leighfield, Steve Morton, Zhihong Wang, John Ramsdell, Bennie Haynes, Wayne McFee, Peter Moeller, Greg Doucette

Projects/Research		Announcements		Discussion	
DSP Shellfish (Zhihong)	Need calibrating standards (AZA, DSP).	TAMT	Monthly 2pm on the 3rd Monday (except MLK, Pres)	IAEA/Tech transfer (Tod)	Training: IAEA Fellow from Kenya?
	In-matrix RM, vs. calibrant RM. 5 species – high recovery in mussels differences among	HML Power outage	Tomorrow	AK Collaborative work	May workshop
	species and locations FDA (Jon Deeds) - ISSC method used East coast shellfish;	Shutdown Preparation?	Friday nothing for now	(Tod/Steve)	Mar/April - Sitka people visiting Chas for training
	we are seeing issues with WA shellfish. Potential solution: tiered analysis with support from federal labs? Screening/confirmation.	Holiday schedule	Peter, Jenn, JR on Wed/Thurs Tod to check with Greg W re: HVAC in 227.	PMN (Steve)	AOP freshwater milestone (~ 22 PMN fw sites)?
	Project has another year. NRC: Mussel only OA, DA, PSP	Records Management Training	Due Dec 31	Facilities & safety (Bennie)	Lab safety inspections due COB today Facilities issues - new track-it system. Major issues with State responsibilities for CCEHBR building.
Ohio EPA RBA Tech transfer	Award has been made (Heather Raymond, OH EPA)	STEMFest	Brittlebank Park, Feb 3		BH: email JR with lighting issues.
(Greg)	Indirect funding for materials & supplies via BGSU (Davis).		Contact: Steve, Sean Morton	Sensors (Greg)	Mcx assay for 3G ESP (SPR method - Tina)]
	Jan 1 start? JR: EPA interest in collaborating via MOU; EPA funds or	HAB/Hypoxia Science Review	Feb 26-28 in Silver Spring		Addressing logistical issues in Lake Erie Faisal - volunteer position half-time? Assays (DSP, PbTx)
	supplies monitoring. Also support new methods and RBA for freshwater samples. Can support Fed work on freshwater samples. New scintillation counter to support this project?	NOAA Research Council (Tod)	1 year task force to examine "research small infrastructure" (lab/field equipment and maybe small boats).	LC/MS Instrumentation (Tod/Zhihong)	All ok
NIST Geoduck clam reference material (Tod/Zhihong)	PSP (RBA), DSP (LC/MS), and maybe DA (LC/MS). Under analysis for As. 480 jars @ 12g ea.	5 5	JR: how can we recover funds for replenishing infrastructure. Ref: NIST Amortization scheme to move forward, replace. Inventory, mechanisms going forward.	Purchasing	Multi-year service contracts expiring Mar. TL: speak with Ed. Combining CCEHBR & HML. Need to sync dates going forward.
(Tod/Zhinong)	Shelly L. communicating with users.	EPA Film Crew (Kevin	Possibility of EPA sponsored film crew to outline how PMN		in the second se
	PSP RBA: "reference value" (1 lab) vs. "certified value" (3 labs). Note NIST definitions may differ from NRC. TL: suggest reference values on 3 toxins	Hollerbach)	interfaces with ART and toxin detection Film crew may video sample ID, toxin detection, etc. Potentially Sitka also.		
	DSP - follow ISSC method for PSP, DSP toxins DA - reference publications			1	
	Funding for DA, DSP?	Travel	1.		
PM Discretionary project	Discuss in Jan TAMT, LC/MS, bioassay access or support? Need to measure toxins released during process? Mcx	Maggie	GoMRI VI PI Meeting Feb 20-23		
	Single quad LC/MS, PDA detection, vs. EPA ELISA method. MC-LR, MC-RR, need total toxicity Abraxis ELISA.	John and others	Silver Spring Feb 26-28	1	
	Time course, ~ 30 samples. Need ~ 6 plates. Greg replacing used kit.	Steve	Note: Add Sitka travel to travel sheet.	1	

# **Robustness** - That which is credibly inferred from the application of our findings.

MANAGEMENT

plan, do, check,

act, improve

PbTx pe

do



#### Northern Gulf of Mexico Bottlenose Dolphin Unusual Mortality Event Algal Toxins Report Date: 15 January 2014

#### Documented by: Maggie Broadwater

NOAA National Ocean Service, Marine Biotoxins Program 219 Fort Johnson Road, Charleston, SC 29412 (843) 762-8535 <maggie.broadwater@noaa.gov>

#### A. Suspected Event and Sample Details

co from Marc Liver (n = 83) and fecal (n = 39) samples from 83 Bottlenose dolphins (Tursiops truncatus) stranded in the Northern Gulf March 2014 were submitted to NOAA Marine Biotoxins Program. Samples were assigned NOS ID numbers (NG141-26for toxin extraction and analysis. A complete sample list is given in the data summary below (section F).

#### **B. Findings**

Brevetoxins were observed in feces (161 ng/g) from one animal stranded near Orange Beach, AL in October 201 levels (trace - 6 ng/g) in feces from three animals, stranded in Alabama (n = 1) and Louisiana (n = 2) from Febru was detected in liver (n = 6, trace - 0.8 ng/g) and feces (n = 1, 0.7 ng/g) from seven animals, stranded in Alabar between June 2010 and March 2014. Two animals were concurrently exposed to multiple toxins: brevetoxins (16 observed in feces from 26DISL101713, stranded near Orange Beach, AL in October 2013, and domoic acid (6 nglp) and okada consistency observed in feces from JDM-20140310-LA001, stranded near Golden Meadow, LA in March 2014. Complete re Figures 1-3 (section F).

#### C. Brevetoxin (PbTx) Analyses

1. Preparation of Samples: Samples (~ 2 g) were homogenized and extracted three times in 3 v filter), evaporated, resuspended in 80% aqueous methanol (6 mL), twice solvent partitioned with hexane ( and resuspended in 100% methanol (1-2 mL). Extracts were stored at -200C until analysis. Samples were SSURANCI 2. ELISA Methods: Extracted samples were analyzed using a direct competitive enzyme-linked it methods outlined by Maucher et al. (2007). The ELISA utilizes cross-reactivity of PbTx to anti-PbT activity in process sample. Quantitation is determined via competition between PbTx in the sample and PbTx conjugated to a side antibodies. Analyses were conducted by Maggie Broadwater. oriented

3. ELISA Results: Brevetoxin-like activity was detected in 11 of 112 samples analyzed. The limit of sample.

4. LC-MS Methods: ELISA-positive samples were cleaned on C18 solid phase extraction cartridge ent) and analyze chromatography/mass spectrometry (LC-MS) for parent brevetoxins and metabolites. Liquid chro C8(2) 150 × 2 mm column using an Agilent Technologies Model 1100 LC system. Mobile phase of acid additive with gradient elution. The mobile phase flow rate was 0.2 mL/min. The eluant from

triple guadrupple/linear ion trap mass spectrometer equipped with a TurboVTM interface. The analysis of brevetoxin congeners and metabolit mass spectrometry was achieved by multiple reaction monitoring (MRM). Toxin congeners monitored included: brevetoxin-B(A), dihydrobreve B(A), tetrahydrobrevetoxin-B, hydrolysis product of dihydrobrevetoxin-B(A), hydrolysis product of oxidized brevetoxin-B, brevetoxin-B2, Sdesoxybrevetoxin-B2, cysteine conjugates of brevetoxin-A. Detection limits were 0.25, 1.4, and 1.2 ng/ml for dihydrobrevetoxin-B, Sdesoxybrevetoxin-B2, and brevetoxin-B2, respectively, with signal-to-noise ratio slightly above 3. Standards were prepared in methanol. Reter time of other toxin congeners was determined by injecting an algal extract with known toxin congeners. Toxin congeners positive by MRM sc were also examined by enhanced product ion spectra for further confirmation. LC/MS analyses were performed by Z.Wang.

5. LC-MS Results: Brevetoxin congeners (dihydrobrevetoxin-A, dihydrobrevetoxin-B, S-desoxybrevetoxin-B2, and brevetoxin-B2) were detect LC-MS in feces from 26DISL101713 (NOS ID NG159), stranded near Orange Beach, AL in October 2013, Brevetoxins were not observed in the ELISA-positive samples.

#### D. Domoic Acid (DA) Analyses

Methods: Same

DIOCUCE for 6.5 min, i

OF CALC A and DTX-

3. LC (a Glesults: Okadaic

and 0.3 ng/g for OA, I

CONTRO

1. Preparation of samples: Samples (~2 g) were extracted by adding four volumes of 50% aqueous methanol to the sample volume, homogenizing, and then probe sonicating on ice for 2 min. Extracts were centrifuged at 3400 x g, and the supernatant collected and filtered (0.45 µm, Acrodisc syringe filter) prior to analysis. Sample clean-up was performed by solid-phase extraction (SPE) using Agilent 200 mg C18 columns. Samples were prepared for analysis by Bennie Haynes.

2. LC-MS Methods: The methanolic extracts were analyzed for the presence of domoic acid using tandem mass spectrometry coupled with liquid chromatographic separation (LC-MS/MS) by Dr. Zhihong Wang, following methods described in Wang et al. (2012). This method utilized reversed phase chromatography, using an Agilent 1100 HPLC coupled to an AB-SCIEX API-4000 triple guadrupole mass spectrometer in ESI+ mode. Chromatographic separation was performed on a Phenomenex Luna C18(2), 5µm, 150 mm x 2 mm column. Mobile phase consisted of water and acetonitrile with 0.1% formic acid as an additive. Retention time of DA in samples was determined based on the retention time observed with a certified DA reference standard the Institute for Marine

NRC Canada (Halifax, NS). The detection of domoic acid by MS was achieved by Multiple Reaction Monitoring (MRM) method with interface. Four MRM transitions from protonated domoic acid were monitored: m/z 312  $\rightarrow$  266, m/z 312  $\rightarrow$  248, m/z 312  $\rightarrow$  193, and

Its: DA was detected in 3 of 89 samples analyzed: the three feces samples were from animals stranded in Alabama and Louisiana ary 2012 and March 2014. The detection limit was 2.5 ng DA per gram sample, with a signal-to-noise ratio above 3; the limit of LOQ) was 5 ng per gram sample, with a signal to noise ratio above 10.

#### hellfish Poisoning (DSP) toxins analysis

of samples: Samples (~ 2 g) were extracted by adding four volumes of 100% methanol to the sample volume, then homogenized and for 2 min. Sample extracts were centrifuged at 3400 x g, and the supernatant was washed with hexane. Sample clean-up was id-phase extraction (SPE) using Strata X polymeric reversed phase (30 mg, 1 mL) columns. Samples were extracted by was performed by Dr. Zhihong Wang.

ere analyzed for the presence of okadaic acid (OA), dinophysistoxins (DTX-1 and DTX-2), and pectenotoxin-2 (PTX-2) Agilent 1100 series HPLC, Palo Alto, CA) coupled with tandem mass spectrometry (MS; AB Sciex, Foster City, CA). For paration was performed on an X-Bridge C18 (150 × 3 mm, 5 µm) column (Waters, Milford, MA) using a mobile phase of 10, V/V) (B), both containing 6.7 mM ammonium hydroxide under gradient elution at a flow rate of 0.4 ml/min. Gradient X-2, DTX-1, and PTX-2: 32% B was held for 0.5 min, with a linear increase to 50% B at 9.5 min and then to 80% B at 10.5 eased linearly to 90% B at 17.5 min and held at 90% B for 3 min; mobile phase was returned to 32% B at 21 min and held for 7 one week of preparation. MS detection was in multiple reaction monitoring (MRM) mode using a 4000 QTRAP mass th MRM transitions of m/z 803.5  $\rightarrow$  113.1 and 255.1; for DTX-1 with MRM transitions of m/z 817.5  $\rightarrow$  113.1 and 255.1; of m/z 876.5 →213.1 and 823.5). LC/MS analyses were performed by Dr. Zhihong Wang.

was detected in 7 of 75 samples analyzed (six livers and one fecal sample) at levels from trace - 0.8 ng per gram and DTX-1) and pectenotoxin-2 (PTX-2) were not detected in any of the samples. Detection limits were 0.4, 0.5, 0.4, DTX-1, and PTX-2, respectively. Limits of quantitation were 0.6, 0.7, 0.7, and 0.3 ng/g for OA, DTX-2, DTX-1, and PTX-2,

#### References

Maucher JM, Briggs L, Podmore C, Ramsdell JS (2007). Optimization of blood collection card method/enzyme-linked immunoassay for monitoring exposure of bottlenose dolphin to brevetoxin-producing red tides. Environ. Science and Technology 41(2):563-567

Van Dolah FM, Fire SE, Leighfield TA, Mikulski CM, Doucette GJ (2012). Determination of Paralytic Shellfish Toxins in Shellfish by Receptor Binding Assay: Collaborative Study. Journal of AOAC International 95(3):795-812.

Wang Z, Broadwater MH, Ramsdell J (2015, in preparation). Analysis of diarrhetic shellfish poisoning toxins and pectenotoxin-2 in Bottlenose dolphins (Tursiops truncatus) by liquid chromatography-tandem mass spectrometry. To be submitted to Journal of Chromatography A.

Wang Z, Maucher-Fuguay J, Fire SE, Mikulski CM, Haynes B, Doucette G, Ramsdell J (2012). Optimization of solid-phase extraction and liquid chromatography-tandem mass spectrometry for the determination of domoic acid in seawater, phytoplankton, and mammalian fluids and tissues. Analytica Chimica Acta 715:71-79.

# Federal Data Quality Act, NOAA Section 515 Information Quality Guidelines Pre-dissemination Review

The principal procedural requirements pertaining to quality of information disseminated by are set forth under the Federal Data Quality Act (Section 515 of the Treasury and General Government Appropriations Act for Fiscal Year 2001). NOAA Section 515 Information Quality Guidelines (NOAA, 2006) apply broadly to all information that the agency disseminates.

A key requirement of the Section 515 Guidelines is a "Pre-dissemination Review" that ensures the utility, integrity and objectivity of information released.

- I. Name/Title of information product:
- II. NOS Office/Division disseminating information product: NCCOS/
- III. Document how the following standards for utility are met by the information product:
  - A. The content of the information is helpful, beneficial, or serviceable to its intended users, or that information supports the usefulness of other disseminated information by making it more accessible or easier to read, see, understand, obtain, or use.
  - B. The data product is disseminated in a manner that allows it to be accessible and understandable to a broad range of users.
- IV. Document how the following standards for integrity are met by the information product:
  - A. All electronic information disseminated by NOAA adheres to the standards set out in Appendix III, "Security of Automated Information Resources," OMB Circular A-130; the Computer Security Act; and the Government Information Security Reform Act.
  - B. Confidentiality of data collected by NOAA is safeguarded under legislation such as the Privacy Act and Titles 13, 15, and 22 of the U.S. Code.
  - C. Additional protections are provided as appropriate by 50 CFR Part 600, Subpart E, Confidentiality of Statistics of the Magnuson-Stevens Fishery Conservation and Management Act, NOAA Administrative Order 216-100 Protection of Confidential Fisheries Statistics.
- V. Document how the following standards for objectivity are met by the information product:
  - A. The data are collected according to documented procedures or in a manner that reflects standard practices accepted by the relevant scientific and technical communities.
  - B. Data collection methods, systems, instruments, training, and tools are appropriate to meet the requirements of the intended users and are validated before use.
  - C. NOAA's standard operating procedures (SOPs) are reviewed on a regular basis and modified as practices and procedures evolve. Deviations from current SOPs are documented and occur only if valid scientific reasons exist for such a deviation.
  - D. The data undergo quality control prior to being used by the agency or disseminated outside of the agency.
  - E. The quality control/quality assessment of NOAA data is an on-going process. Describe any applicable evolution and/or improvement in survey techniques, instrument performance and maintenance, and data processing.
  - F. NOAA strives for transparency regarding data collection procedures, level of quality, and limitations. Metadata record descriptions and explanations of the methods and quality controls to which original data are subjected are included or available upon request.

# HAB Monitoring and Reference Branch- Performance Measures

An ability to manage to produce identifiable results, both effectively and efficiently



The Commerce Alternative Personnel System (CAPS) links employee compensation to measures of work quality or goals. Performance pay increases are tied to performance appraisals and employees' rank within a pay pool, and are added to employees' basic pay. Bonuses are also linked to performance.



AWARDS Honorary (Gold, Silver, Bronze) Administrators Award Technology Transfer Awards Distinguished Career NOAA/NOS Employee of the Year Time Off Award Cash In Your Account On The Spot Special Act 

 MILESTONE 1 | Coastal and Marine Spatial Ecology: Integrate and apply socioeconomic and biophysical information to improve multi-use planning in the Gulf of Mexico, Choptank Complex Habitat Focus Area, and Lake Michigan.

 MILESTONE 2 | Stressor Detection and Impacts: Support OR&R in its mission of protecting NOAA trust resources from threats caused by oil spills, oil dispersants and other contaminants by determining oil toxicity on corals and in estuaries, and establishing baselines in the Arctic.

 MILESTONE 3 | Social Science: Conduct social science research to support the Sanctuaries nomination process, BOEM wind energy planning, and to understand economic impacts of whale ship-strike reduction options on the shipping industry.

**MILESTONE 4 | Ecological Forecasting:** Enhance ecological forecasting capabilities for HABs to reduce respiratory illness hazard from Gulf of Mexico Red Tide, paralytic shellfish poisoning in Alaska, fish kills in aquaculture facilities, and to detect cyanobacterial blooms nationally.

MILESTONE 5 | Climate Resilience: Increase capacity for long-term coastal planning by improving tools and products for modeling impacts of sea-level rise and assessing vulnerabilities of marshes, dunes, and beaches to sea level rise and coastal storms.

MILESTONE 6 I HAB Detection Technologies: Validate and transition HAB detection and monitoring products to provide identification and toxicity measurements for regional observing networks, states, municipalities and tribal nations.

**MILESTONE 7 I RESTORE:** Address identified management needs and science gaps in the Gulf of Mexico ecosystem through a competitive awards process that drives scientists and resource managers to address challenges and apply the results.

# PERFORMANCE

NCCOS 2018 Annual Operating Plan (submitted 10-7-17)

Specific Measurable Attainable Relevant Timely

## DELIVERABLES REPORTABLE FROM INVESTIGATOR TO SUPERVISOR

1. Execute deployment of OAR-GLERL ESP for microcystin detection to span a significant portion of bloom season and generate near-real time data supporting development of Lake Erie toxicity forecasts (GLERL, NCCOS, CILER collaboration); 3rd and 4th Quarters, FY17;

2. Conduct multiple offshore deployments of NMFS-NWFSC ESP and CCEHBR DA sensor in PNW, and complete demonstration of near-real time data dissemination to managers and other stakeholders via NANOOS DVS (UW-NWFSC IOOS OTT project); 3rd and 4th Quarters, FY17;

3. Deploy surface plasmon resonance sensor for DA detection in Monterey Bay on Long-Range AUV-based 3rd generation ESP as part of first science mission for this observing technology (MBARI, U Maine, U Washington partners); 4th Quarter, FY17;

4. Conduct optimization of microcystin and PST sensors for ESP to improve the accuracy of toxin quantification for diverse algal assemblages and toxin profiles, and continue development of multiplexed DA-PST sensor for 2G ESP; all quarters, FY17. 1. Implement PMN platform for freshwater toxins through NOAA-EPA Agreement in high priority regions identified in FY17 EPA. **DELIVERABLE:** Utilize trip to EMD Workshop trip to Washington DC to meet with EPA Office to Water to update of the progress of the freshwater PMN in the first quarter;

2. Expand customer accessibility to HAB observations by enhancing data serving capacity and visualization of the PMN database in collaboration with the National Center for Environmental Information. **DELIVERABLE:** Integrate volunteer observations from the Maine and California phytoplankton monitoring networks into NOAA's PMN ERDDAP database;


3. Distribute PMN platform to Alaskan Arctic tribal members to monitor HABs in partnership with Southeast Alaska Tribal Ocean Research and NOAA Education **DELIVERABLE:** Introduce the Southeast Alaskan tribal monitoring network to high school classes through outreach materials and lesson plans to the Sitka Tribe by the third quarter;

4. Develop strategy with the NOAA Office of Education to expand citizen science monitoring into the Arctic communities of Alaska in support of the White House's Arctic Science Ministerial by the fourth quarter. **DELIVERABLE:** Distribute PMN platform to Alaskan Arctic tribal members to monitor HABs.

# DELIVERABLES REPORTED BY SUPERVISOR TO NCCOS

DELIVERABLE	PROGRESS	DATE	IMPACT
THIRD QUARTER			
Report AOP Milestone: A tribal monitoring network for coastal HABs will be established using standardized phytoplankton monitoring protocols for the Sitka tribes of Alaska. Nine Sitka tribes will each operate a phytoplankton monitoring siteto monitor harmful algae that threaten subsistence harvests with paralytic shellfish poisoning.	Completed: 05/17/2015 Nine of nine sites in operation. Update 11/1/2014 Six of nine sites in operation. Workshop in May to bring on three remaining sites	5/17/2015	The Sitka Tribe now has capability to monitor HABs in shellfish growing areas to take action to restrict harvesting when toxins are likely to contaminate shellfish. They have taken the next steps to test shellfish for PSP toxin and formed SE Alaska Tribal Toxins Partnership with help of NCCOS scientists.
Report AOP Milestone: A citizen monitoring network for freshwater HABs will be established using phytoplankton monitoring protocols in communities in the Great Lakes. Twenty citizen monitoring sites will be operational in the third quarter to provide early warning of cyanobacteria harmful algal blooms spanning the western to eastern basins of Lake Erie.	Completed 7/22/2015 Human Observing Network Sites Operational : 4th Update, 6/23/2015 Roll out program with six sites in Lake Erie with training workshop in Monroe, MI and four sites requested by EPA in region 8 operational on 6/26/2015. Workshops held in Toledo, OH on 6/25/2015. 4/10/2015 Workshop delayed due to prolonged winter condition EPA/NOAA roll out still on schedule. 2/2/2015,MOA with EPA cleared 12/15/2014.	7/22/2015	The Great Lakes has new capability to monitor cyanoHABs for early warning. This capability also provides in the water validation for NOAA's GL Ecological Forecast. Michigan Sea Grant has joined the effort to expand the human observing network to include Lake St. Clare, one of the potential initiation sites of harmful algal blooms.
Report AOP Milestone: Optimize shellfish toxin sensor to improve FY15 Gulf of Maine Red Tide Forecast	ESP with fully operational PST sensor deployed in Gulf of Maine first week of May with 8 measurements conducted thus far - low levels of PSTs detected intermittently with mission scheduled to end mid-June and results consistent with Alexandrium data reported by HAB sensor on ESP; 2nd Update, 4/10/2015: technical issue resolved, sensor working on instrument, to be canned up next week for deployment in early May. 1st Update, 3/10/2015: an unknown technical issue has arisen with the ESP instruments that is currently prohibiting proper operation of the PST sensor/assay, but a mechanical issue with the ESP that must be resolved satisfactorily in order to proceed with deployment of the sensor on an ESP this Spring in the Gulf of Maine.	5/7/2015	Data on Alexandrium toxicity and cell abundance transmitted from the ESP's offshore location will be distributed to coastal resource and fisheries managers and help provide an early warning of impending shellfish toxicity in the area. This ESP and two additional instruments detecting only Alexandrium cells will be deployed alongside instrumented buoys operated by the IOOS-Northeastern Regional Association of Coastal and Ocean Observing Systems (NERACOOS), providing valuable physical and chemical data. Collectively, this information will supplement weekly experimental red tide forecast updates based on predictive models, with the aim of transitioning to an operational NOAA HAB forecasting system for the Gulf of Maine.
FOURTH QUARTER			
Report AOP Milestone: Produce domoic acid sensor for the Northwest Enhanced Moored Observatory (NEMO) as part of IOOS-funded project to integrate toxin detection with the existing network of moored oceanographic sensors in the Juan de Fuca eddy	Completed 8/3/2015: Domoic acid sensor calibrated on Environmental Sample Processor (ESP) platform located at NOAA's Northwest Fisheries Science Center (NWFSC) in Seattle, Washington on. ESP test deployment initiated successfully on 8/6/2015 in Puget Sound, WA. 3rd Update, 6/11/2015: hardware & software modifications completed on ESP to integrate DA sensor; initial test runs successful with sensor calibration to follow; plans for August deployment in Puget Sound being finalized; 2nd Update, 4/10/2015: Trial deployment of sensor in new mooring system set for Puget Sound in August 2015; 1st Update, 2/10/2015: Parts ordered for modification of NWFSC ESP instrument to accommodate DA sensor for deployment on NEMO; installation and bench testing scheduled for 3Q FY15 in collaboration with NWFSC and MBARI.	8/3/2015	Washington state, along with the entire West Coast, has experienced an unprecedented harmful algal bloom (HAB) event this year related to DA-producing Pseudo-nitzschia. Advancing the ability to provide near real-time data on HAB cell and toxin levels via ESP deployments now and in the future will not only help to provide early warning of resource contamination, but in combination with physical and chemical data from regional ocean observing systems (e.g., NANOOS) can support predictive models needed to forecast Pseudo- nitzschia blooms and impacts in the Pacific Northwest.

# DELIVERABLES REPORTED TO CONSTITUENTS BY NOAA



The	me Chapters	
	Integrated Earth System Processes and Predictions	
	Environmental Observations and Data	
	Decision Science, Risk Assessment, and Risk Communication	
	Water Prediction	
	Arctic	

## Water Prediction

## Strengthening our Nation's Water Security and Reducing Vulnerability to Climate Change & Variability

#### Increased Capability in Water **Prediction Nationwide**

On August 16, 2016, NOAA's efforts to build a "Weather-Ready Nation" took a major step forward with the National Weather Service's launch of a new, highly sophisticated National Water Model (NWM).



This new system is a continental-scale water resources model based on the Weather Research and Forecasting Hydrology (WRF-Hydro) architecture developed by the National Center for Atmospheric Research (NCAR) and represents NOAA's first foray into high performance computing for water prediction.

Unprecedented in its reach, this new National Water Model leverages NOAA's investment in atmospheric prediction and data from over 8,000 U.S. Geological Survey (USGS) stream gauges to produce flow simulations for 2.7 million stream reaches, extending water resources information to the homes and businesses of 100 million Americans who live in coastal communities

Using this model, NWS forecasters now have access to data for 700 times more locations than previously available. For the first time, communities will receive hourly, weekly, and monthly water forecasts based on output from the National Water Model.

This information will help businesses, community leaders, first responders, emergency managers, and state and local governments make more informed decisions to protect lives and livelihoods.

#### Tracking Precipitation to Provide Flash Flooding Forecasts at the Neighborhood Level

The Flooded Locations and Simulated Hydrographs (FLASH) project advances the state of flash flood prediction through newly developed rainfall estimation tools and hydrologic models.

FLASH begins with rainfall rates measured by radar and uses a sophisticated modeling system to track what every raindrop is doing on the ground: whether it infiltrates into the soil or flows across impervious roads, parking lots, and waterways. The system models where water will go and when and where it will become a flood, with updates as frequent as every two minutes --- a key attribute for cities that can flood quickly.

In FY16, research indicated that the FLASH system doubles accuracy of the current operational system and improves the spatial resolution by 500%, which can indicate specific locations of flash flood impacts downstream, saving lives and mitigating damage to property.



These new high-resolution tools will provide reliable flash flood forecasts at the neighborhood level as well as provide up to six hours of forecast lead time, affording critical time for community response. FLASH improves National Weather Service forecasters' abilities to identify rare, severe flash floods from minor ones, enabling them to communicate this information to local emergency managers and the public.

The FLASH forecasts are particularly useful over small, fast-reacting headwater basins and in urban catchments, complementing the new National Water Model for flash flood modeling and prediction.

#### Better Toxin Detection for Harmful Algal Blooms

Toxins produced by harmful algal blooms (HABs) accumulate in marine resources and are a major cause of human seafood poisoning, which impacts subsistence harvests, economic development, and international trade.



Overabundance of harmful algae can result in phenomon known as red tide.

In Alaska, NOAA scientists trained staff at the Sitka Tribe of Alaska Environmental Regulatory Laboratory on the extraction and detection of HAB-related paralytic shellfish toxins. Implementation of this NCCOS-developed technology by the Sitka tribe will

mitigate the threat of toxic shellfish consumption from traditional subsistence shellfish harvesting to members of the Southeast Alaska Tribal Toxins partnership,

The development of HAB toxin detection methods, specifically receptor binding assays, also has a domestic and international component for their implementation.

Domestically, the use of this method is currently being evaluated by relevant public health agencies in agreement with the International Atomic Energy Agency to support the use of this method worldwide.

#### In-situ Water Collection Instrument Sequences Samples in Near Real Time

In September 2016, for the first time, an Environmental Sample Processor (ESP) was deployed in a freshwater system. The ESP-a "lab in a can" designed by Monterey Bay Aquarium Research Institute (MBARI) autonomously collects water samples, then extracts and analyzes them for harmful algae abundance and their related toxins in near real-time.

In collaboration with NOAA's National Centers for Coastal Ocean Science (NCCOS) and the Cooperative Institute for Limnology and Ecosystems Research (CILER), NOAA's Great Lakes Environmental Research Laboratory is developing the capability to monitor for microcystins, the dominant toxins in western Lake Erie laboratories worldwide. harmful algal bloom (HAB) events, in real-time.

> The goal is to combine the ESP toxin data with NOAA's other Lake Erie HAB forecasting products to act as an early warning system for drinking water managers.



Washington and California. Internationally, NOAA has an



In 2014, over 400,000 residents of Ohio were deprived of municipal drinking water after HAB contamination was detected in drinking water drawn from Lake Erie.

This suite of tools will provide critical data on bloom location, toxicity, and predicted movement before the water reaches municipal water intakes.





# HAB Monitoring and Reference Branch- Outcomes are our Relevance Measure

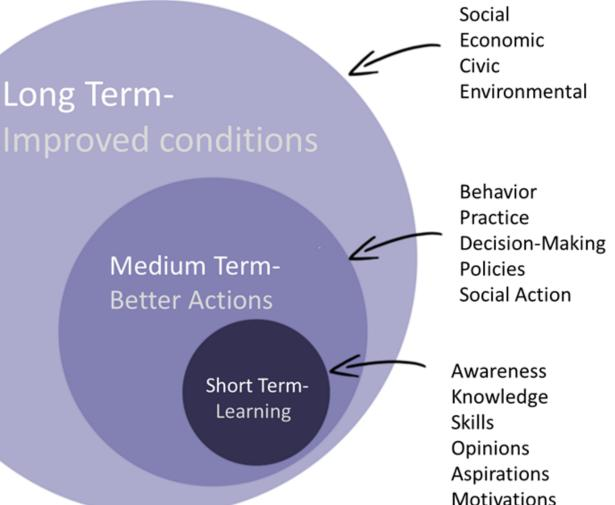


"what would not have happened if NCCOS did not exist, and how much would society have missed?"

OUTPUT: The important products we create (e.g. standard methods, analyses, tools, workshop reports, data, models, services, training).

the outputs <u>that benefit</u> our customers, the resources they manage and the people that utilize and benefit from these resources.





# OUTCOME STORIES ARE QUALITATIVE MEASURES OF OUTCOMES

RELEVANCE

Our outcome Stories document changes in:

- Learning,
- Better Actions and,
- Improved conditions

that emerge from NOAA internal investment in our efforts of direct engagement between users and researchers [NOA 216-115A: RESEARCH AND DEVELOPMENT IN NOAA].

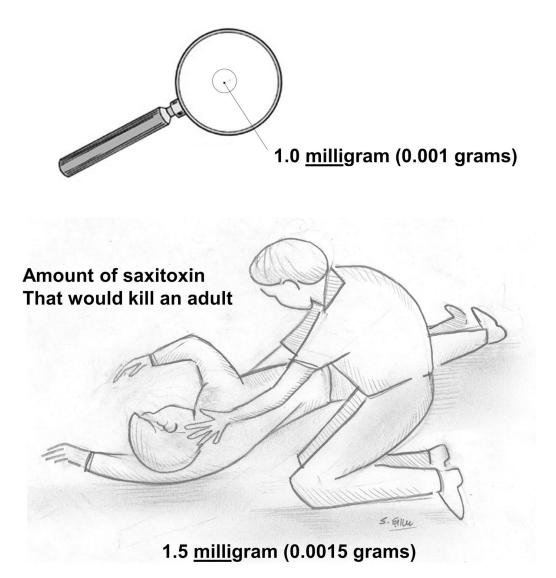


Any story captures an outcome at a specific point in time; Outcomes continue to evolve for years after project completion

# RELEVANCE

## HAB Monitoring and Reference Branch- Case Outcome Story

Paralytic shellfish poisoning (PSP) is a world-wide, sometimes fatal seafood poisoning caused by potent algal neurotoxins that accumulate in shellfish. Both U.S. and international shellfish commerce regulations require testing for PST. The only approved testing method in the U.S. had been the mouse bioassay, until the Interstate Shellfish Sanitation Conference (ISSC) voted to accept a receptor binding assay, developed by NCCOS scientists, as an official method. This approval is the culmination of over a decade of effort to replace live animal testing for PSTs.



# Timeline for transition to application for PSP high throughput receptor assay



	1992 1993	1994	1995	1996 1997	1998	1999	2000 2	001 2002	2003	2004	2005	2006	2007	2008	2009	2010	2011 2	012	2013	2014	2015	2016	20172018	
DELIVERABLE	RL 1-2: basic and a	pplied res	search	RL 3-5: validat		concept a	ind system	RL 6: De	emo in re	elevant te	est environr	nent					RL 7: Demo environmer		rational		RL 8-9: Finalize	ed system/dep	oloyed routinel	ly
NEED	The original impet method was a des internationally to the existing live ar mouse bioassay, u shellfish.	ire within develop as nimal testi	the U.S. and ssays to repla ng protocol, t	develo ce Philipp he fataliti ng of poison	ines expenses due to print of the second sec	tries begi rienced so paralytic equested	n when the everal human shellfish assistance fro	NCCOS for FDA the assa	(Florida,	Californi ore wate	· · · ·	vate com	pany conti	racted to p	method at perform tes ance in sett	ting	the technol	ogy to	be used ir	n an	Materials requ operational ve demonstrated	ndors and rou	utine deployme	
IMPEDIMENT	Saxitoxins in shellf metabolites nearly analytical method	/ impossib		ne by prohib saxitox	ited transp	port of labeled sa	ention Ban axitoxin was n	method	ds is requ	ired, this		ngle and	interlabora	atory valic	e testing of lation studi		Regulatory operational				and worldwide	e access	res homogenei es full operation	·
RESOLUTION	The PSP receptor I as an alternative t eliminates the nee marine toxins. The each toxin in prop provides a summe measurement.	o the mou ed for live e PSP recep ortion to i	ise bioassay th animal testing ptor assay def its potency an	hat regulat g for synthe ects radiola	ions, FDA sis and IAE beled saxi	develops EA opens itoxin. No		el <mark>for mul</mark> t			dies. NCCO	S coordin	ates studie	es and pre	pares mate		FDA works v establish re			al	Test and valid preparation, [: and NIST Refe Material 8642 solution	L1- <sup>3</sup> H] STX ir rence n calibrating si n re	ation; Encoura	age
PARTNER	Wallac-Perkin Elm	er		IAEA ai	nd FDA			CDPH	1	Testing L	aboratories						FDA, ISSC, F Internation		ce Access		Sigma-Aldrich, ARC, FDA, NIS	-	PH	
OUTPUT	The assay was also throughput forma x 12 array using a designed by Walla receptor assay wa comparison to the	t permittin six-probe c Corpora s publishe	ng analysis in instrument tion. The PSP ed in 1997 with	an 8 suppor Asian r Indone n a and Ch techno the far	ted scient nations, Ph sia, Vietna ina, to rec	tists from hilippines, am, Thaila ceive tech fer on rec ins respon		ast study publish CDPH a and NCCOS	ed by s nd Int. 86	Study (5	ary Interlab labs, seven samples)	s r v	tudy (15 la nultiple sp vorld SLV publish	abs, 21 she ecies from ned	Collaborative ellfish samp n around th :1706-1713	les, e	Internationa Collaborativ Study approved b AOAC and publish J AOAC Int. (2012) 95(3):795-8	e ISS and acc ied NC tec Res	hnology t source Ac	al sfers to ccess al	Saxitoxin kit fc receptor binding assay: 50µCi [11- <sup>3</sup> H]STX, 100µg saxitoxin dihydrochloric e (RM) 60 vials porcine brain homogenate,	operation o laboratory i Publication Use by CDPI	f toxin testing n for SEATOR of Regulatory H Contam Chem	
OUTCOME	An alternative to eliminates the nee paralytic shellfish	ed for live	animal testing	g for actions radiolig	to develo	op and to d method	are concertec validate a I, the recepto	state to recepto	nia is the evaluate or assay fo regulator	e PST or					acific region eptor meth	bd	AOAC Offici Method of Analysis	Ap Col Op sup hai	5. Regulat proval mmercial eration oports she rvest in G iine	ellfish	All materials are commercially available worldwide	California in published co materials pr	ratory operation dependently commercial ovide accurate on of PSTs in	

# Outcomes from PSP receptor assay case report

at the ISSO	or 1 ask Force Consideration     a. ⊠ Growing Area       C 2017 Biennial Meeting     b. □ Harvesting/Handling/Distribution       c. □ Administrative
Submitter	Pacific Rim Shellfish Sanitation Association
Affiliation	Sitka Tribe of Alaska
Address Line 1	456 Katlian St
Address Line 2	
City, State, Zip	Sitka, AK 99835
Phone	907-747-7356
Fax	907-747-4915
Email	michael,jamros@sitkatribe-nsn.gov
Proposal Subject	Matrix Expansion for the Receptor Binding Assay (RBA)
	for Paralytic Shellfish Poisoning (PSP) Toxicity
	Determination to Allow Use with Geoduck
Specific NSSP	Section IV, Chapter II.14 NSSP Approved Laboratory Tests (p. 261 Table 2.
Guide Reference	Approved Methods for Marine Biotoxin Testing footnote 2, and/or p. 263 Table
	4. Limited Use Methods for Marine Biotoxin Testing footnote 5)
Text of Proposal/	This submission presents the 'Matrix Expansion for the Receptor Binding Assay
Requested Action	(RBA) for Paralytic Shellfish Poisoning (PSP) Toxicity Determination to Allow
	Use with Geoduck' for consideration as an NSSP Approved Method for Marine
	Biotoxin Testing for PSP in Geoduck. The RBA is a competition-based assay that

### Alaskan Tribes Join Together to Assess Harmful Algal Blooms

Tribal communities in southeastern Alaska are partnering with federal and state agencies to investigate increasing harmful algal blooms—events that pose human health risks to subsistence harvesters.

Learning



Saxitoxin kit fo	or RBA testing		
Specifications		Tested for applicability under rea California Department of Pub Food Additives & Contaminants:	lic Health
Specific Activity:			
Synonym:	Saxitoxin kit for RB dihydrochloride, 60	A testing includes 50uCi of STX [11-3H], 100ug STX 0 porcine b	
Solvent:	Methanol (for 3H)	Ethanol (for unlabeled)	
Concentration:	0.05 mCi/ml   0.1 m	ng/ml	
CAS Number:	Not available		
Shipped in dry ice:	Yes		
Exclusive:	ARC Exclusive		(?)
Reference:	Former ART 1301,	ARCD 0741, ARCD 1301 components included	Ask a question about this product

Better

Actions

# IAEA

#### RBA for Red Tide Control: A Field Update





Improved

Conditions

# Afternoon presentations of outcomes showing changes in knowledge, practice and societal behavior

**PRIORITY AREA 3:** Volunteer observation opportunities through the Phytoplankton Monitoring Network human infrastructure to educate citizens, test new technologies, and inform managers of the onset of toxic bloom events; **STEVE MORTON: 1:00 PM Today** 

**NOS-EPA Agreement on HABs in freshwater lakes - ANTONIO BRAVO: 2:20 PM Today** 

**PRIORITY AREA 4:** New detection technologies, such as test kits, autonomous sensors, and portable field instruments that enable local observations to support operational and demonstration forecasts, and provide states, municipalities and tribal nations with the ability to identify and quantify HAB species and toxicity; **GREG DOUCETTE: 1:20 PM Today** 

Monitoring and observations of HABs in Lake Erie- TIM DAVIS: 2:00 PM Today

**PRIORITY AREA 5:** Analytical methods and reference materials which leverage existing NCCOS expertise, will be advanced in concert with other federal agencies participating in the HABHRCA IWG to support the development of standardized methods and training for testing laboratories and validation of their use to assure accurate and reproducible measurements nationwide; **MAGGIE BROADWATER: 1:40 PM Today** 

Building Capacity – Tribal laboratory networks and response capabilities- CHRIS WHITEHEAD: 3:45 PM Today

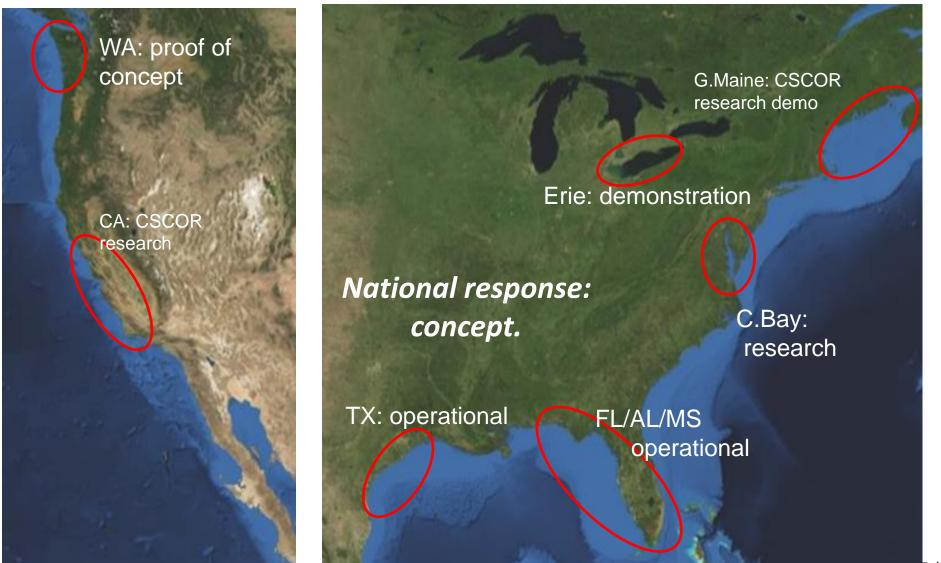
Building Capacity – International laboratories and NOS-IAEA Agreement – John Ramsdell 4:00 Today

# Satellite imagery in HAB forecasting

Transition, operations, outreach

Rick Stumpf NCCOS SDI HAB Forecasting Branch

# In 2012, what were we doing?



### **Gulf of Mexico**

We developed the bulletin content starting in 1999 New product and concept (Stumpf et al., 2001, 2003) Chlorophyll "bloom" anomaly (ecological indicator) Enhanced with Ensemble approach (Tomlinson et al., 2004; 2009)

Resuspension correction for Texas (Wynne et al., 2008) Upwelling forecast (Stumpf et al., 2003) model (Lanerolle et al. 2005; Stumpf et al., 2008)

### Harmful Algal Bloom Forecast System, shift from SeaWiFS original to MODIS in 2010



Page 1 Gulf of Mexico Harmful Algal Bloom Bulletin 21 September 2004 National Ocean Service/NCCOS and CSC NESDIS/CoastWatch and NDBC Last bulletin: September 17, 2004

Analysis HAB Forecast:

No harmful algal blooms have been found along Florida's coast. Recent tropical storms have caused sediment resuspension and non-harmful blooms, which may cause discolored water.

Analysis:

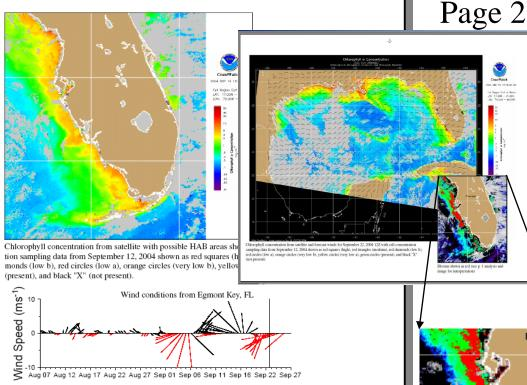
Samples taken last week from southwest Florida near Sarasota, Fort Meyers, and Naples showed no Karenia brevis. Imagery shows elevated chlorophyll along much of Florida's west coast: concentrations over 4 micrograms per liter off Cape San Blas and Cedar Key; over 5 micrograms per liter near Clearwater, Sarasota, Naples; and over 7 micrograms per liter Everglades City.

Winds have favored upwelling in southwest Florida for several days and are forecasted to continue for the rest of the week and through the weekend. These conditions are conducive to HAB formation, so this area should be monitored. Sampling here is recommended. Conditions in the panhandle don't favor HAB formation.

Bronder, Stolz

Please note the following restrictions on all SeaWiFS imagery derived from CoastWatch.

- 1. These data are restricted to civil marine applications only; i.e. federal, state, and local government use/distribution is permitted .
- 2. Distribution for military, or commercial purposes is NOT permitted.
- 3. There are restrictions on Internet/Web/public posting of these data.
- 4. Image products may be published in newspapers. Any other publishing arrangements must receive OrbImage approval via the CoastWatch Program



Wind speed and direction are averaged over 12 hours from measurements made on buoys. Length of line indicates speed; angle indicates direction. Red indicates that the wind direction favors upwelling near the coast. Values to the left of the dotted vertical line are measured values; values to the right are forecasts.

Southwest Florida: Winds have been northeasterly for the past few days, and are forecasted to shift to easterly then northeasterly over the next couple of days. The NWS Marine Forecast calls for easterly winds until Thursday, then northeasterly winds over the weekend. Florida Panhandle: Winds have been northeasterly for the past few days, and are forecasted to become easterly for the next couple of days.

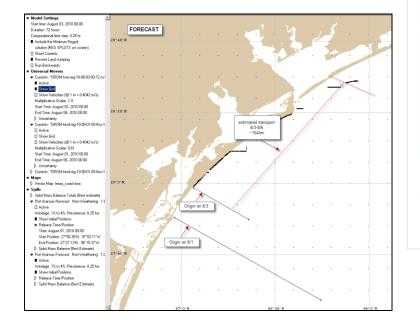
http://www.tidesandcurrents.noaa.gov/hab/

11 v 85 in 🔞

Florida

### Texas Operational, Sep 2010

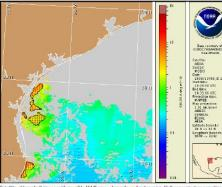
•Demonstration started in CCMA in 2005. Bulletins distributed across Texas, coordinated closely with the state.



Transport along coast: Using TGLO model, TABS buoys for model adjustment, and GNOME for transport.

#### Gulf of Mexico Harmful Algal Bloom Bulletin Region: Texas 5 October 2009 NNA Aceam Service

NOA A Satellites and Information Service NOA A National Weather Service Last bulletin: September 29, 2009



Satellite-chlorophyl ii mage with possible HAB areas shows by rod polygen(s), Cell concentration sampling data from September 26 to October 2 shown as ned (high), orange (medium), yellow (low b), brown (low a), bibivery low b), parple (very low a), pink (present), and green (ned present), era list of cell cound data providers and a key to the cell concentration categories, please see the HABTS builtetin guide: http://tidesanderusten.too.aa.gov/ha/https://builtetin.guide.pdf

Please note the following restrictions on all SeaWiFS imagery derived from CoastWatch. 1. Data are restricted to civil marine applications only: i.e. forderal, state, and local government used distribution is permitted. 2. Image products may be published in newspapers. Any other publishing arrangements must reavise GeoWeate annewal via the CoastWatch Proceam.


#### **Conditions Report**

There are confirmed reports of harmful algae identified at South Padre Island and Brazos Santiago Pass. Low impacts have been observed in this region and are likely throughout the week.

#### Analysis

Imagery (although mostly cloudy) does indicate an elevated chlorophyll feature along the southern Texas coasts. Reports of beach goers in the vicinity of South Padre Island experiencing respiratory irritation have been received. Researchers have positively identified Karenia hervis in water samples from this area. Cell counts are at low B to low A range. Strong south to southeast winds may push the bloom south as the week progresses.

-Jewett, Wynne



Wind speed and direction are averaged over 12 hours from buoy measurements. Length of time indicates speed; angle indicates direction. Red indicates that the wind direction favors upwelling near the coast. Values to the the first of the dotted vertical line are measured values; values to the right are forecasts. Wind observation and forecast data provided by NOAA's National Weather Service (NWS).

Wind Analysis South to southeast winds 15 to 20 knots through Friday.

To see previous bulletins and forecasts for other Harmful Algal Bloom Bulletin regions, visit the NOAA CoastWatch bulletin archive: http://coastwatch.noaa.gov/hab/bulletins\_ns.htm

Supporting routine cleaning of Flow Cytobot, at Aransas Pass, a research instrument that provided initial identification of the last three blooms.

Goal: demonstrate enhancement of forecasts.



Forecasting Feb 2018

### **Gulf of Mexico**

We developed the bulletin content starting in 1999 CoastWatch implementation for G.Mexico (1999, 2002) national anomaly with NOAA-20 (Coastwatch/OceanWatch) New product and concept (Stumpf et al., 2001, 2003) Chlorophyll "bloom" anomaly (ecological indicator) 2015, Enhanced with Ensemble approach (Tomlinson et al., 2004; 2009)

Resuspension correction for Texas (Wynne et al., 2008) Upwelling forecast (Stumpf et al., 2003) model (Lanerolle et al. 2005; Stumpf et al., 2008)

### What's next for Florida and Texas

- The problem. Respiratory forecast for Karenia red tide.
- NASA Public Health and Air Quality Program funded project.
- Why now? Technology and models
  - Smartphones
  - Resolution: NWS drastically increased model and forecast resolution (WRF, NDFD, etc.)
  - We were busy for a bunch of years (more later)

# Satellite, HABscope and modeling for respiratory irritation in *Karenia brevis* (red tide) outbreaks





Florida Red Tide

### Toxic Karenia brevis blooms

- Around Gulf of Mexico from Mexico to Florida.
- Late summer/early fall to year long
- Brevetoxins, sodium channel activators
- Toxin kills fish, birds, dolphins and manatees
- Neurotoxic shellfish poisoning
  - Commercial is closely monitored, recreational must follow warnings
- Economic losses in Florida and Texas
- Respiratory illness in humans





### Toxic Aerosols

- Toxins can aerosolize particles 3-20 µm range
- Healthy people: upper airway irritant. Coughing water eyes, sinus pain
- People with chronic respiratory illness (like asthma)
  - Toxins are a trigger
- Swimming risk not well known
  - Anecdotal, skin rashes, swelling of lips and eyes





### Effects of Exposure

Asthmatics 9% of population

One hour walk on the beach during a red tide; 5 days for pulmonary function reach baseline

54% increase in ER respiratory (asthma, pneumonia, bronchitis)

## Sarasota County alone, ER costs increase up to \$4 million, depending on bloom severity

Lifeguards (occupational healthy group) - no pulmonary function measurable effect

Loss revenue to area businesses (\$6 million/month per county)

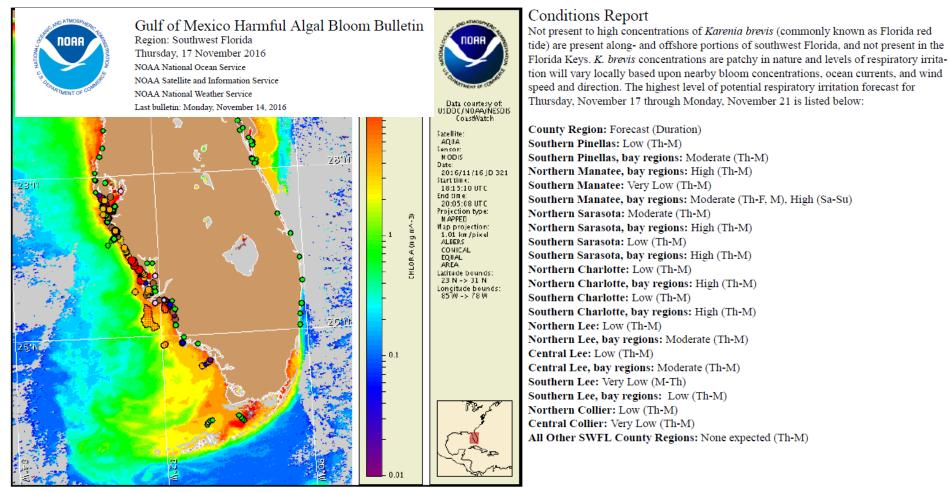
Critical need to accurately warn the public

Everyone reacts, useful indicator exposure





### NOAA HAB forecast system bulletin



Satellite chlorophyll image with possible *K. brevis* HAB areas shown by red polygon(s), when applicable Points represent cell concentration sampling data from November 7 to 15: red (high), orange (medium),

NOAA started demo in 1999. In 2004, bulletin made operational in Florida. tidesandcurrents.noaa.gov/hab/beach\_conditions.html

### Current respiratory warning

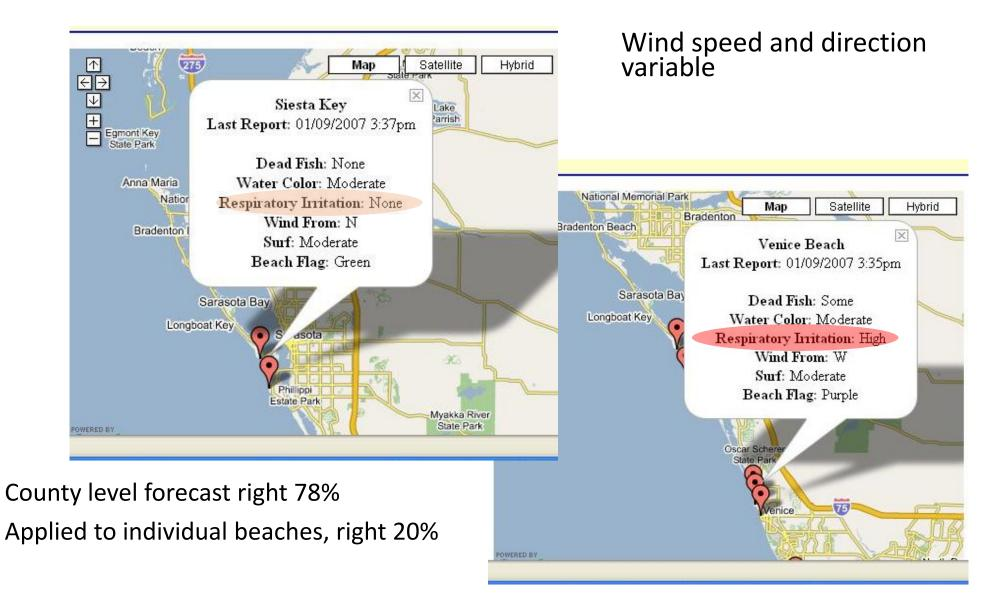
#### NOAA Harmful Algal Bloom Operational Forecast System (HAB-OFS)

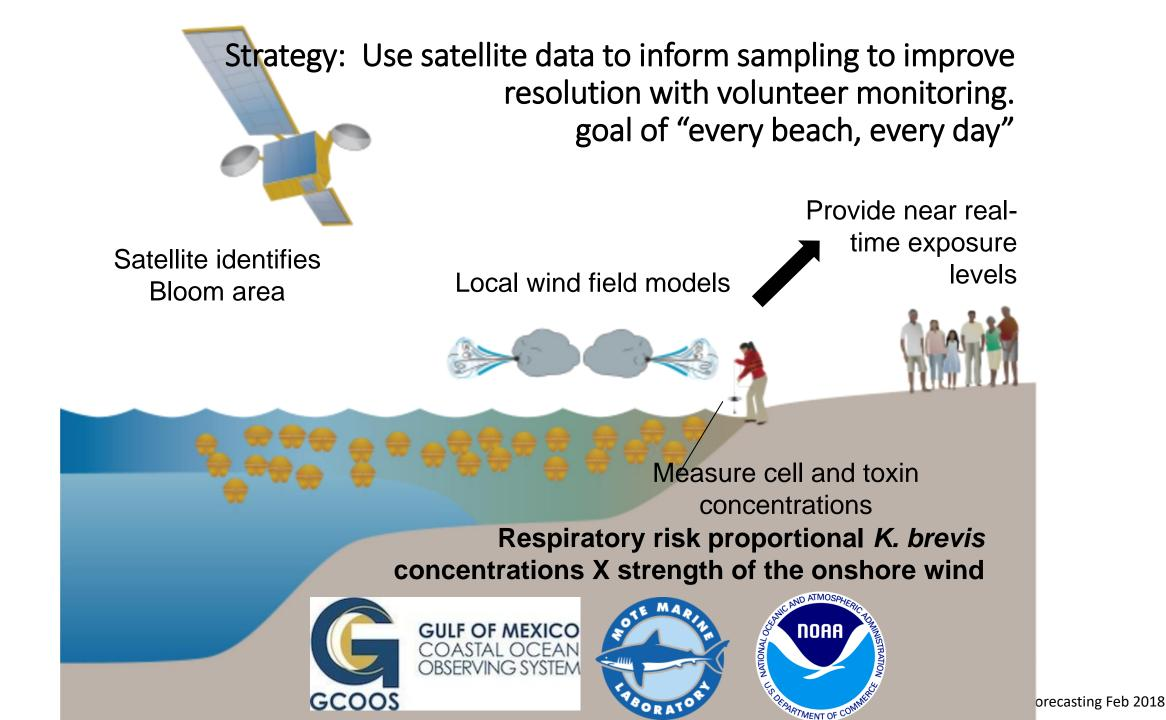
Operational Conditions Reports

- Warnings are by the county and vague over the day.
- Blooms are patchy and winds change.
- How patchy?

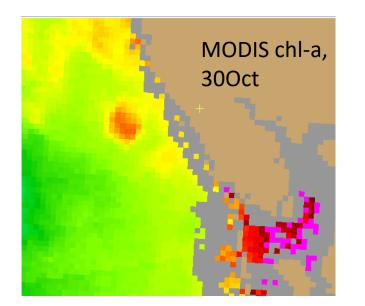
Operational Conditions Reports
Southwest Florida Forecast Region Maps
Monday, August 29, 2016
Karenia brevis (commonly known as Florida red tide) ran ges
from not present to very low concentrations along the c oast
of southwest Florida, and is not present in the Florida Keys. No respiratory irritation is expected alongshore
southwest Florida Monday, August 29 through Tuesday, September 6.
Check
<pre>http://tidesandcurrents.noaa.gov/hab/beach_conditions.h tml</pre>
for recent, local observations.

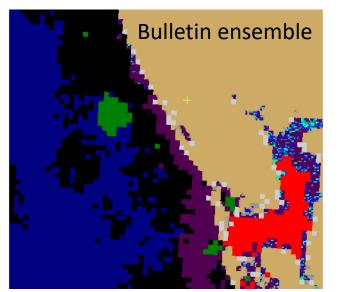
### Cell concentration patchy from beach to beach

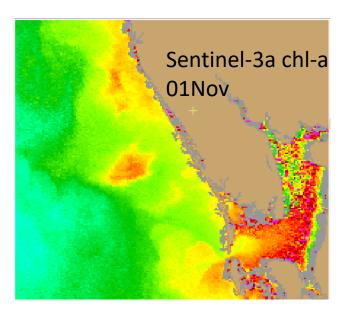





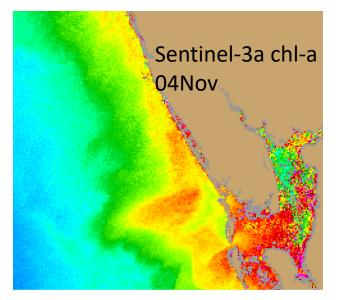
### Satellite bloom detection 2017, real time














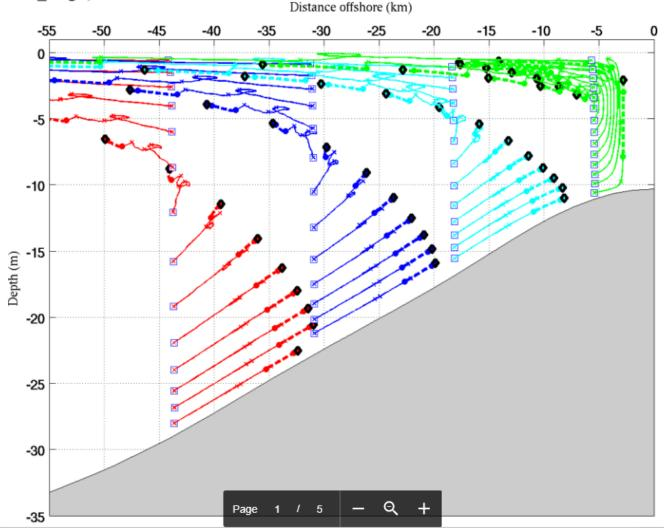
### Entire package of monitoring: satellite, field, and models

S

- Upwelling model, addresses ecological conditions
- Are conditions favorable for a bloom to be Karenia?

Simulation Period: October 16 12am- November 2 12pm, 2017; Particle Release date: October 195, 2017 s highlighting the coastal upwelling are described below (see appendix for model details).

le trajectories was upwelling-favorable for the past 7 days, and such upwelling trend will contin floats\_v1.gif).



# Development of bloom follows upwelling model and satellite detection

#### Manatee Manatee Sarasota Sarasota Karenia brevis Manatee rations Kar 11/02/2017 atio Sarasota 11/08/2017 Karenia brevis

### 3-D model 11/03 (From FWRI)

**predict southern, offshore movement of surface waters** and southern, onshore movement of subsurface waters from Pinellas to Lee counties over the next three days.

*Karenia brevis* ations 11/16/2017

### Volunteer Observer System

- Portable scope system for volunteers
- Prototype completed. 3D print mounting
- iPod extraction & GPS
- Portable WiFi communication for data
- Automated detection, shape and swimming used to quantify cells



https://www.youtube.com/watch?v=tpA6x9FvBJE





### Volunteer Networks

### Mote Marine Lab, Education Dept



Texas Red Tide Rangers (program of Texas Sea Grant and Texas Parks & Wildlife Dept, TPWD)

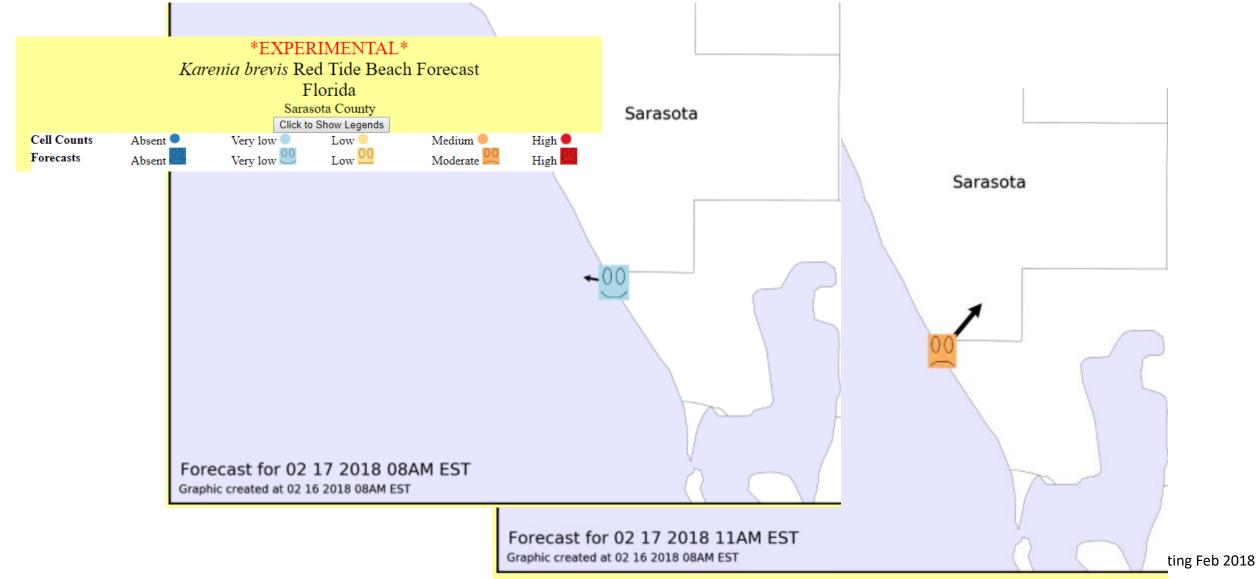


# Example HABscope detection

PhytoTracker v1.3\_cell\_mult Wed Nov 30 13:16:51 2016 Cells: 0 Max Cells: 0 Estimated c/L: 0

HAB Forecasting Feb 2018

# HABscope data now available within ½ hour updates every 3 hrs. Goal: "every beach, every day".



### Upcoming papers (with TAMU, Mote)

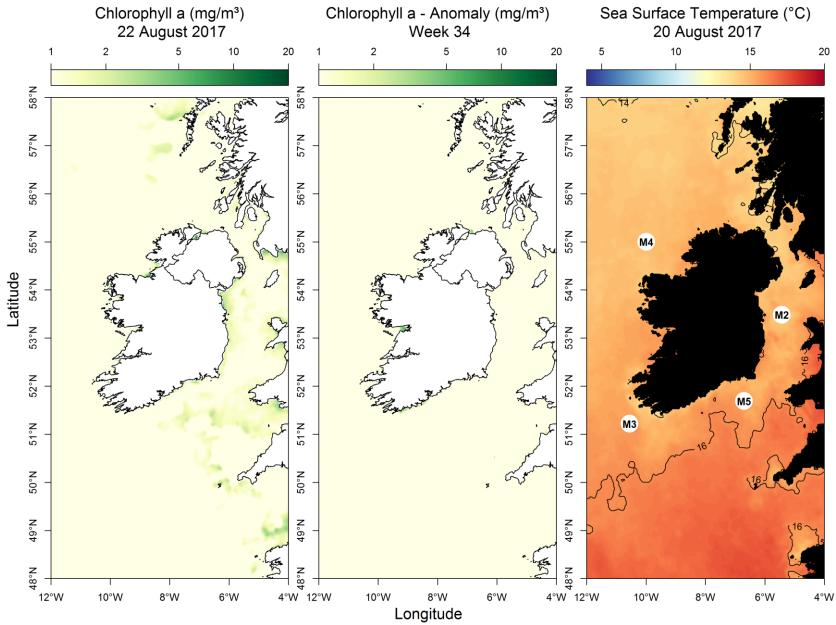
- HABscope method
- HABscope community
- Severity metric for Florida (with wind impacts)
- Respiratory model evaluation

https://www.star.nesdis.noaa.gov/sod/mecb/color/ocview/o cview.html

Live forecasts using our methods are being applied elsewhere.

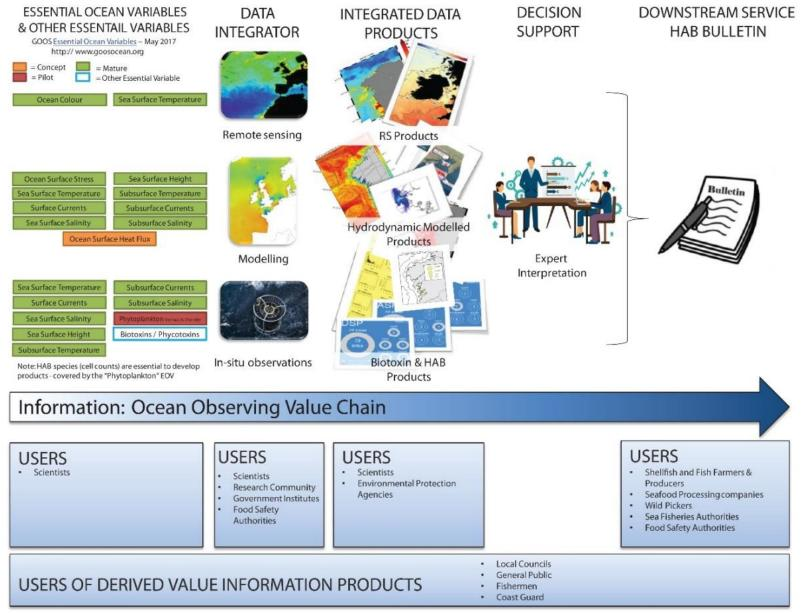
Advice on how to use the method and scripts to facilitate to develop the tool was provided to EU scientists.





## NOAA – EU collaboration in the design, implementation and benefit sharing of downstream services

- Advisors to the the EU FP7 ASIMUTH project (2011-2013) Scientific Steering Committee on structure & content of the HAB bulletin, initiated knowledge exchange and know-how related to satellite data processing
- In the recently started JPI climate ERA4CS CoCliME project (2017-2020) the existing HAB bulletin process is being used as a basis for developing a climate service for the aquaculture industry. Michelle Tomlinson, as a member of the Scientific Advisory Board, will continue to provide advice to EU colleagues



### Cyanobacteria. Starting with Lake Erie

In 2011. Total annual phosphorus was likely cause of blooms.

Limited estimate of intensity

Weekly bulletin for blooms. Converted from 1 km MERIS to 300 m MERIS in 2010, 2011.

### Lake Erie weekly Bulletin in 2011


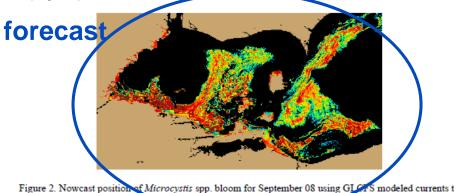


Figure 1. MERIS image from the European Space Agency. Imagery shows the spectral shape at 681 nm from September 03, where colored pixels indicate the likelihood of the last known position of the *Microcystis* spp. bloom (with red being the highest concentration). *Microcystis* spp. abundance data from shown as white squares (very high), circles (high), diamonds (medium), triangles (low) , + (very low) and X (not present).



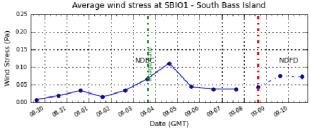
move the bloom from the September 03 image.

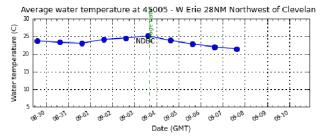
Conditions: A massive Microcystis bloom persists throughout most of Lake Erie's Western Basin.

Analysis: As indicated in satellite imagery from Saturday (9/3/2011), an enormous *Microcystis* bloom was present in western Lake Erie. The southern extent of the bloom was remotely observed along the coast of Ohio from Maumee Bay to Catawba Island. The northern extent of the bloom was observed to be consistent along the Michigan coast from Northern Maumee Bay to the mouth of the Detroit River. The eastern-most portion of the bloom was observed past Point Pelee and to the northeast up in to Rondeau Provincial Park.

At the mouth of the Detroit River, a five day nowcast shows a southward suppression of the western-most portions of the bloom. However, the bloom is likely to still persist in much of the Western Basin. The nowcast also suggest the bloom has spread to the east of Sandusky and into the Cleveland area. (Note: Due to a lack of clear imagery the bloom has not been remotely observed in the Cleveland area.) A three day forecast also suggests that the bloom will persist to the north of Cleveland through the weekend. Water temperatures remain above 20 degrees Celsius and are forecast to decrease into the weekend; however, conditions remain favorable for bloom growth.







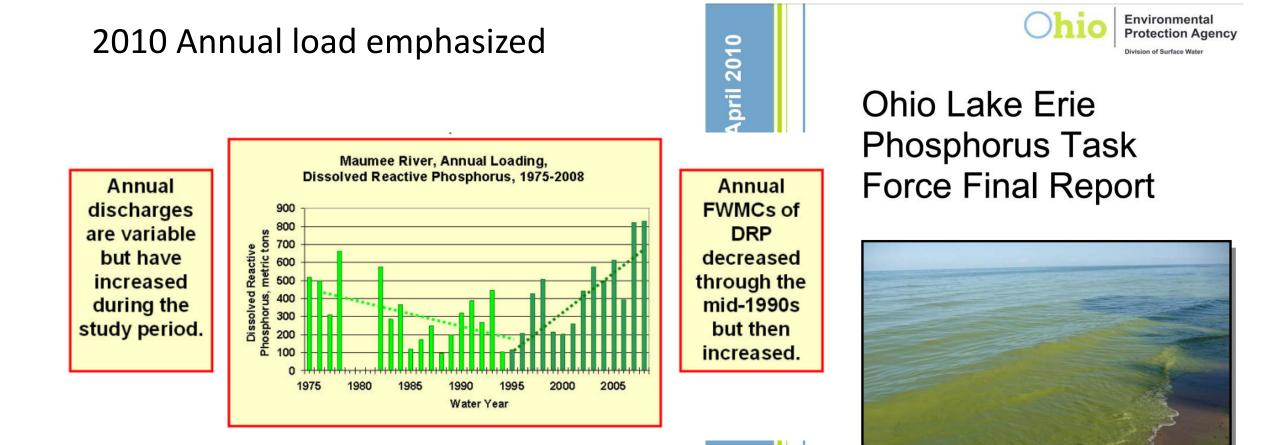
2012. Stumpf, Wynne, Baker, and Fahnenstiel, PLoSONE. Interannual variability of cyanobacterial blooms in Lake Erie.

### Impact over the next several years

Started collaborations


Heidelberg University National Center for Water Quality Research nutrient data and knowledge
Ohio Sea Grant and the Stone Laboratory outreach, education, annual with seasonal forecast
ready for renewal of NOAA GLERL Cyano program in 2013 research synergism, models, field, remote sensing

### Impacts: 2010 Ohio Lake Erie Phosphorus Task Force



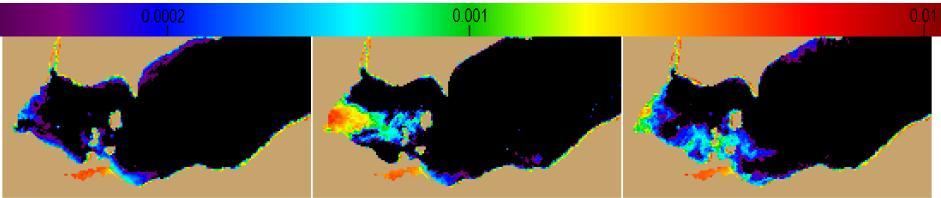
<sup>1170 1 01</sup> CC030115 1 CD 2018

### 2011 cyanobacteria bloom

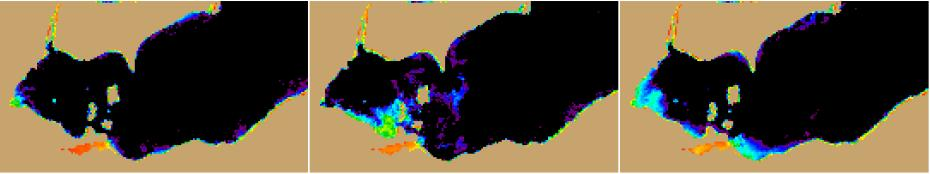


# Outdoors Insider: Report says Lake Erie algae worse now than in the 1960s

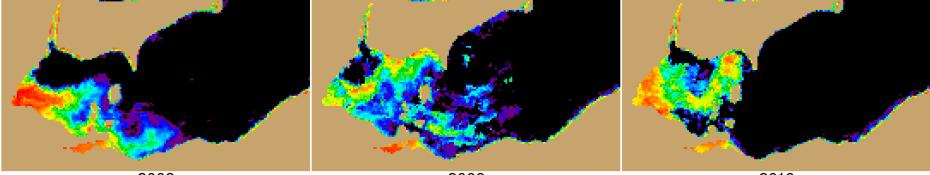
### 10 years of MERIS data, we determine annual bloom peak







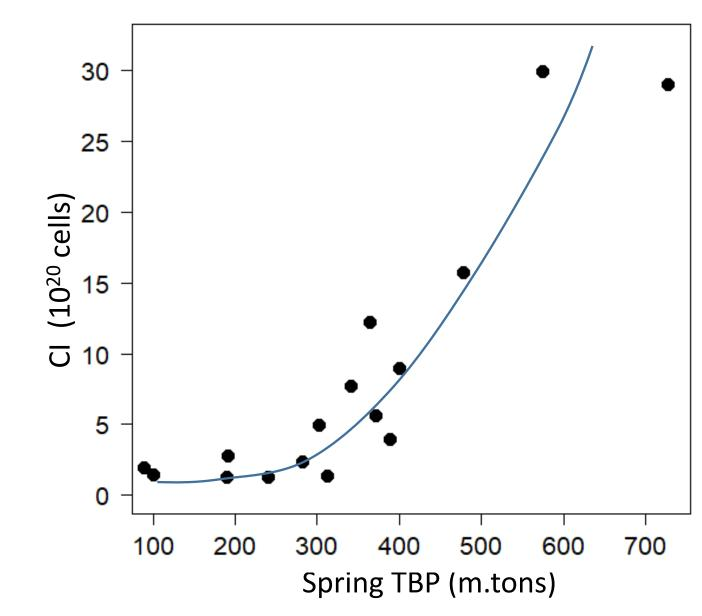




### 2012 PLoSONE paper: Spring Phosphorus Load Matters

Not winter, not annual, But spring.

This is the updated model, (adapted from 2016 paper)



### Seasonal Forecast 2012-2017

- Was annual or spring P load key?
- 2012, Nature provided a natural experiment.
  - High discharge/load in winter, dry spring

### 2012 paper: Is it spring load? 2011-2012 Nature's Experiment

Forecast:

STATE

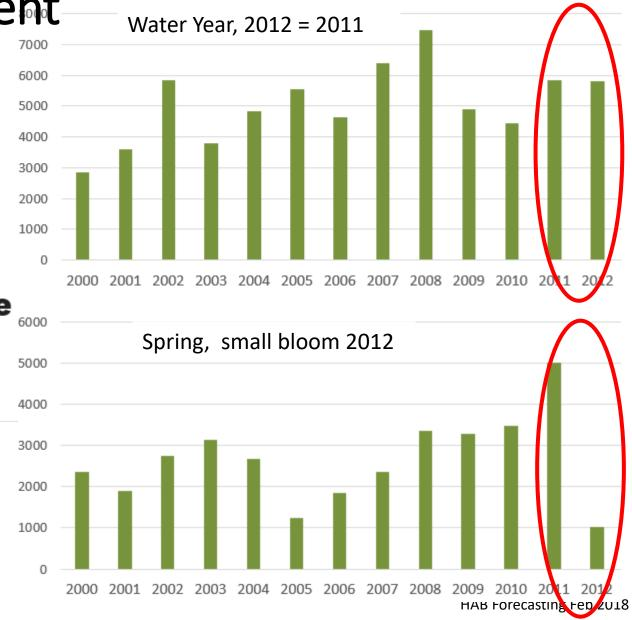
## Lake Erie algae bloom expected to be smaller by summer's end

Researchers seeking long-term answers

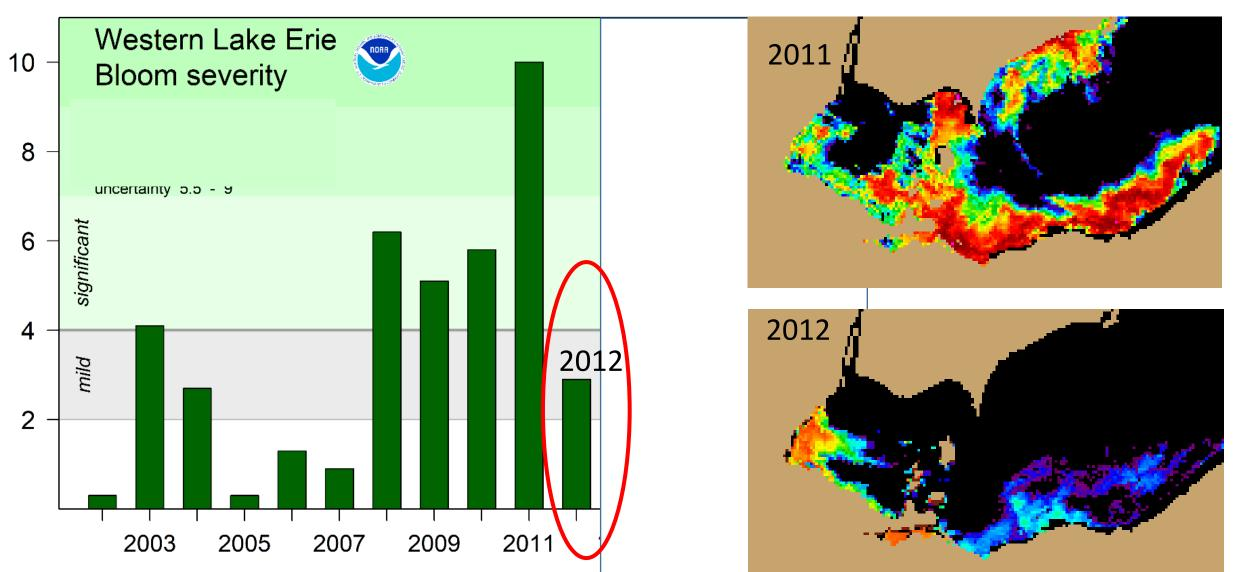


By SOPHIE BROACH | BLADE STAFF WRITER

Published on July 6, 2012 | Updated 6:22 a.m.



### 2012 was mild bloom. Spring load matters



### 2013 Task Force



Department of Agriculture Department of Natural Resources Environmental Protection Agency Lake Erie Commission

### Targets for spring specifically, 37% of TP, 41% of DRP spring as well as annual

For the Maumee River, the Task Force recommends targets for spring loads (defined as 1 March to 30 June) and annual loads (water years, 1 October to 30 September) for both total phosphorus and dissolved reactive phosphorus based on 11 years (2002-12) of observation and models that have proved to be highly accurate. Spring phosphorus loading in particular has been shown to be highly predictive of subsequent HAB size.

### Ohio Lake Erie Phosphorus Task Force II Final Report

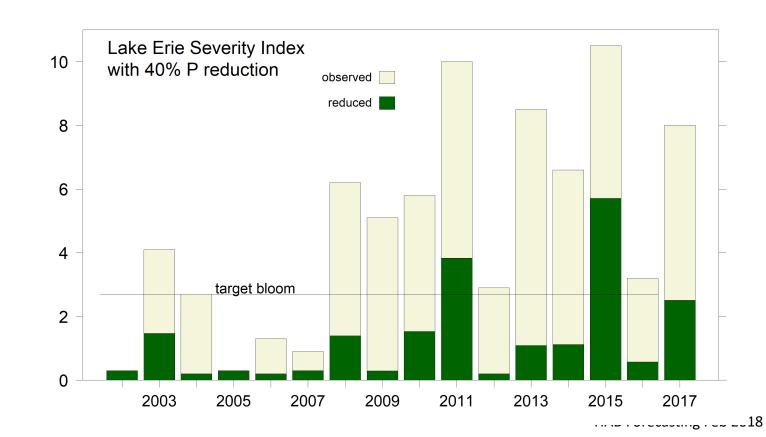


### Great Lakes Water Quality Agreement (U.S. Canada)

40% reduction in spring TP and SRP loads for all watersheds

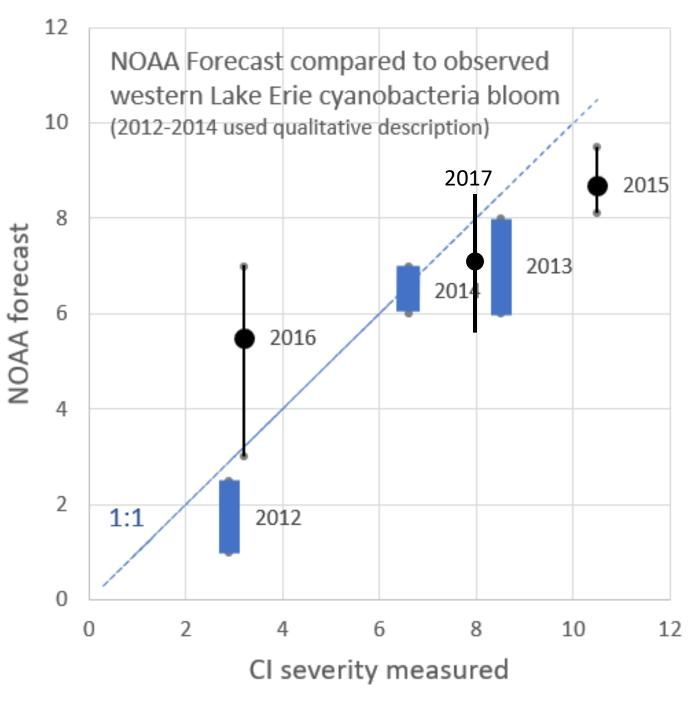
And for Maumee River specifically.

Great Lakes Water Quality Agreement Nutrient Annex 4 Objectives and Targets Development Task Team Multi-Modeling Report - Final



### Rep Kaptur (Ohio 9<sup>th</sup>) asked: "How have we done?"

- 2013 led to adjustment
- Change to severity index in 2015 (request of Ohio Tourism)
- 2016 was forecast to be smaller than 2015. That much was right
  - Our standard model correctly forecast (and the ensemble was pushing higher), but we didn't have enough confidence after 2012 bloom!



# Back to 2012. MERIS in the Bulletin




Figure 1. MERIS image from the European Space Agency. Imagery shows the spectral shape at 681 nm from September 03, where colored pixels indicate the likelihood of the last known position of the *Microcystis* spp. bloom (with red being the highest concentration). *Microcystis* spp. abundance data from shown as white squares (very high), circles (high), diamonds (medium), triangles (low), + (very low) and X (not present).

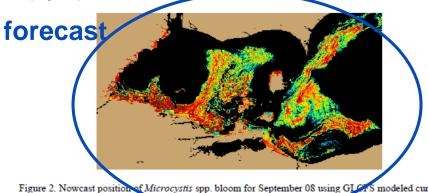


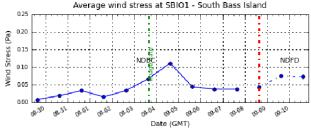
Figure 2. Nowcast position of *Microcystis* spp. bloom for September 08 using GLOTS modeled currents t move the bloom from the September 03 image.

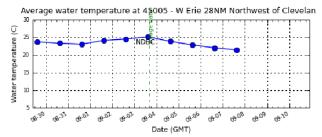
*Conditions:* A massive *Microcystis* bloom persists throughout most of Lake Erie's Western Basin.

Analysis: As indicated in satellite imagery from Saturday (9/3/2011), an enormous *Microcystis* bloom was present in western Lake Erie. The southern extent of the bloom was remotely observed along the coast of Ohio from Maumee Bay to Catawba Island. The northern extent of the bloom was observed to be consistent along the Michigan coast from Northern Maumee Bay to the mouth of the Detroit River. The eastern-most portion of the bloom was observed past Point Pelee and to the northeast up in to Rondeau Provincial Park.

At the mouth of the Detroit River, a five day nowcast shows a southward suppression of the western-most portions of the bloom. However, the bloom is likely to still persist in much of the Western Basin. The nowcast also suggest the bloom has spread to the east of Sandusky and into the Cleveland area. (Note: Due to a lack of clear imagery the bloom has not been remotely observed in the Cleveland area.) A three day forecast also suggests that the bloom will persist to the north of Cleveland through the weekend. Water temperatures remain above 20 degrees Celsius and are forecast to decrease into the weekend; however, conditions remain favorable for bloom growth.







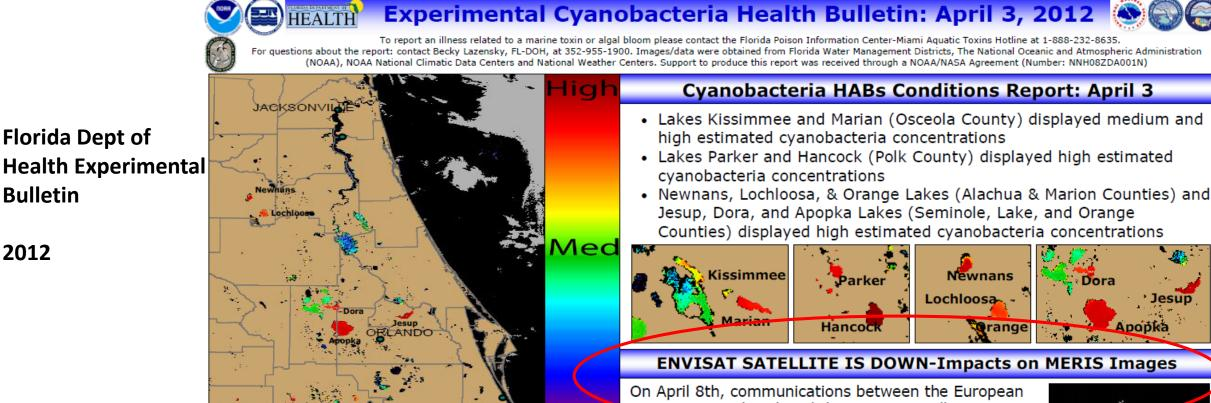
# Ready for expansion. Florida, Ohio, Chesapeake

Florida Dept of

Bulletin

2012





Low

1

April 3, 2012


If your agency has field sampling data, which can be used to help validate the

MERIS imagery, Contact Becky Lazensky at: 352-955-1900

OKEECHOBEE

**CI** Multi Image

Space Agency (ESA) and the Envisat satellite were lost. The Envisat satellite platform carries the MERIS. sensor which captures the images featured in this bulletin. This will impede the production of MERIS satellite imagery until repairs are made or a new satellite is launched. The last MERIS image we



Envisat (Photo courtesy of European Space Agency)

provide alternative MODIS imagery until communications are re-established. We will keep everyone updated on the progress. For more information visit: http://www.nature.com/news/workhorse-climate-satellite-goes-silent-

### Algal Bloom on the Caloosahatchee River-Update: April 13th

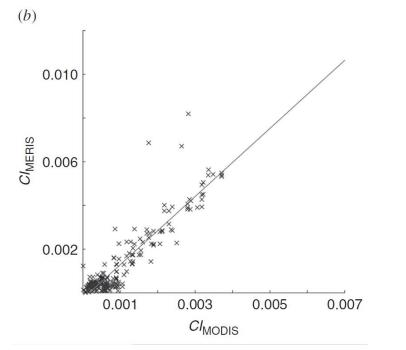
Olga, FL: An ongoing cyanobacteria bloom was anartad in the Calapashatches Diver. Camples

have is the April 3rd image. NOAA may



# We had never tried MODIS

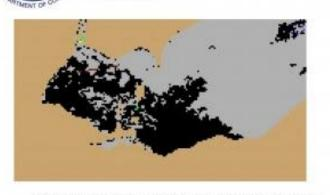
- Envisat contact lost 8 April 2012,
- End of mission on 9 May 2012.
- Bulletin up on 05 June 2012.
- Wynne et al. 2013



### Experimental Lake Erie Harmful Algal Bloom Bulletin

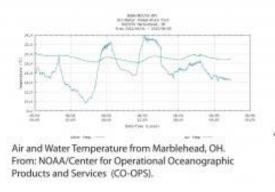
National Centers for Coastal Ocean Science and Great Lakes Environmental Research Laboratory 05 June 2012; Bulletin 1

There is no reported Harmful Algal Bloom at this time. It is unlikely that one will develop within the next week. The particle tracking forecast will return when there is a feature to forecast in the imagery. - Tim Wynne

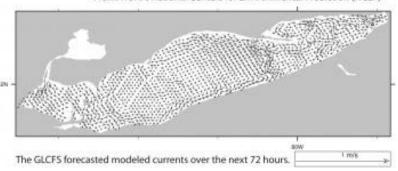


NOAA

MODIS Cyanobacterial Index from 3 June 2012. Black is unlikely to be a bloom; Gray is clouds



NDFD forecast wind conditions from 11 June 2012. From: NOAA/National Centers for Environmental Prediction (NCEP)



### HAB Forecasting Feb 2018

# 2014 was a bad year on Lake Erie



URGENT NOTICE TO RESIDENTS OF TOLEDO & LUCAS COUNTY WHO RECEIVE WATER

DO NOT DRINK THE WATER DO NOT BOIL THE WATER Photo copyright Dave Zapotosky Toledo Blade.

Chemists testing water at Toledo's Collins Park Water Treatment Plant | for microcystin in excess of the recommended "DO NOT DRINK" 1 microgram This notice applies to ALL customers of Toledo water.

# 2015 was not a good year, either

# The Columbus Dispatch

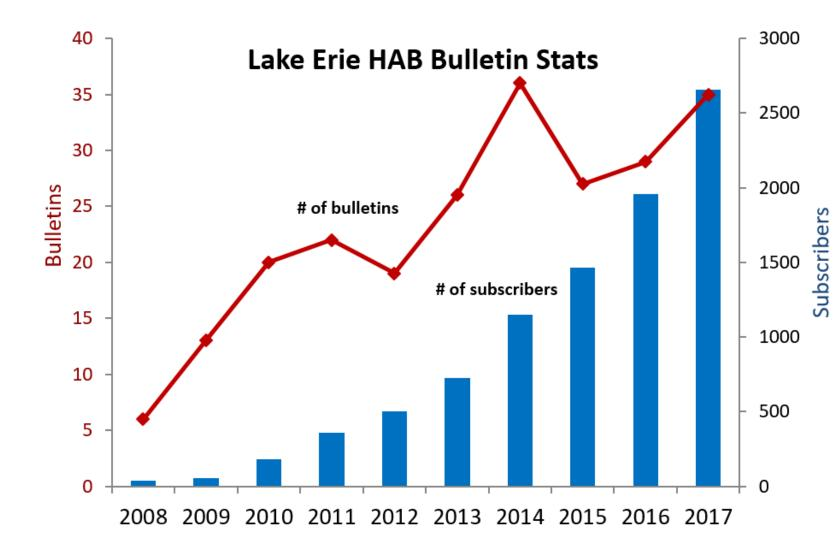
# Summer's toxic-algae bloom on Lake Erie was the worst on record

Multi-million loss for tourism and water treatment.

"*I've seen a 25 percent drop in revenue this season,*" captain Paul Pachowski, President of the Lake Erie Charter Boat Association.

"People don't call to ask 'how is the fishing?', they ask 'how is the algae?'"

# Lake Erie Bulletins over time



### Reused in local media

### Register

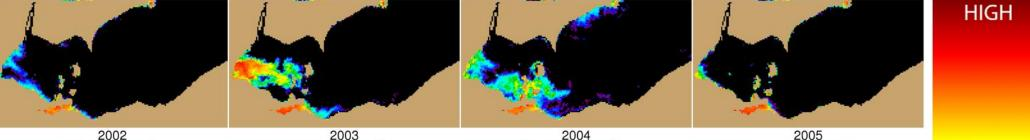
# Harmful algal blooms reported in two locations

7/31/2017 5:31 PM

The more recent bloom from the Microcystis cyanobacteria, the main source of harmful algal blooms, has developed in the western basin off the Ohio and Michigan coast, extending from Maumee Bay north past Stony Point, according to NOAA's "Lake Erie Harmful Algal Bloom Bulletin," an email newsletter sent out on Monday and Thursday.

Winds that are forecast for this week are expected to push the bloom toward the Bass Islands, the bulletin said.

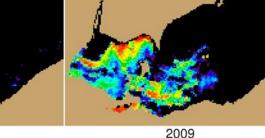
# MERIS/MODIS combined. Next steps: OLCI and 3-D model implementation



2002

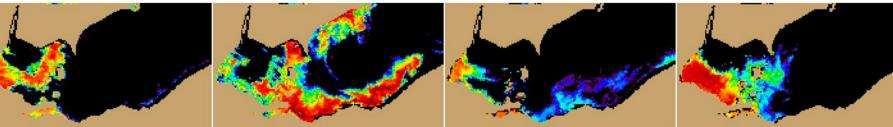
2004

2005



2006

2007




2010

2011



2008





2017

LOW ND

MEDIUM

Lake Erie peak bloom severity from MERIS (ESA) and MODIS (NASA)



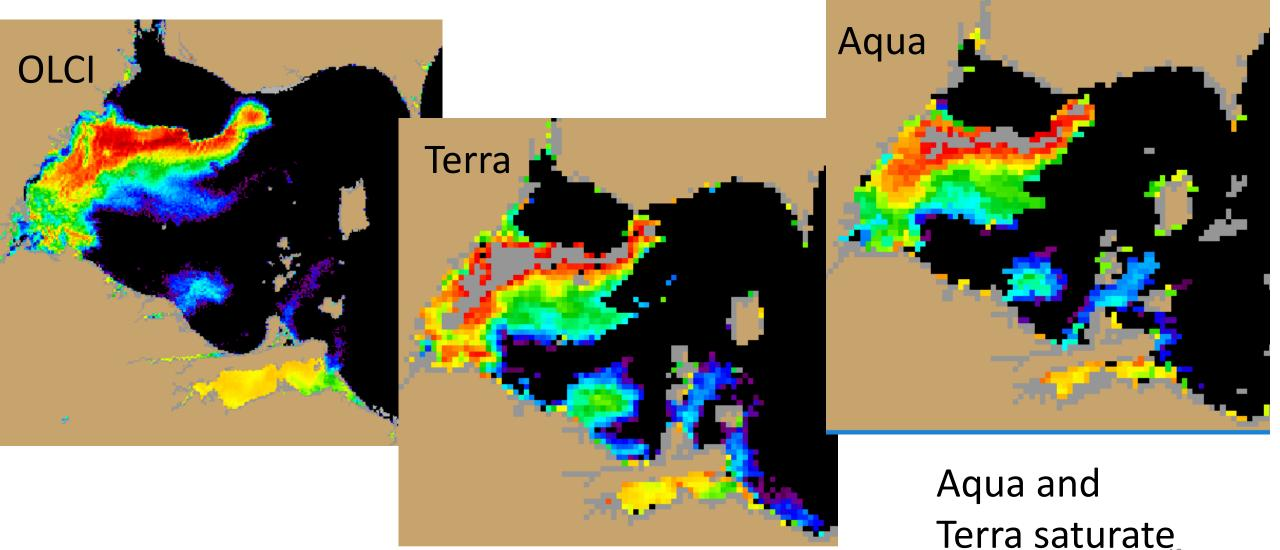
2014

2015

2016

) 2018

# Cl product for 10 August 2017, Lake Erie OLCI 1614 GMT, Terra 1626 GMT, Aqua 1808 GMT

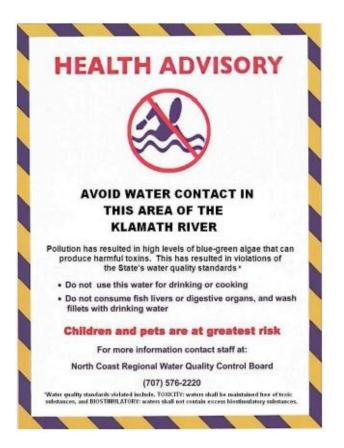


HAB Forecasting Feb 2018

# Can Lake Erie help us monitor cyanobacterial blooms in the rest of the country?



Lake Okeechobee algae bloom threatens to worsen water woes







# Algae bloom, bacterial spike close several South Florida beaches



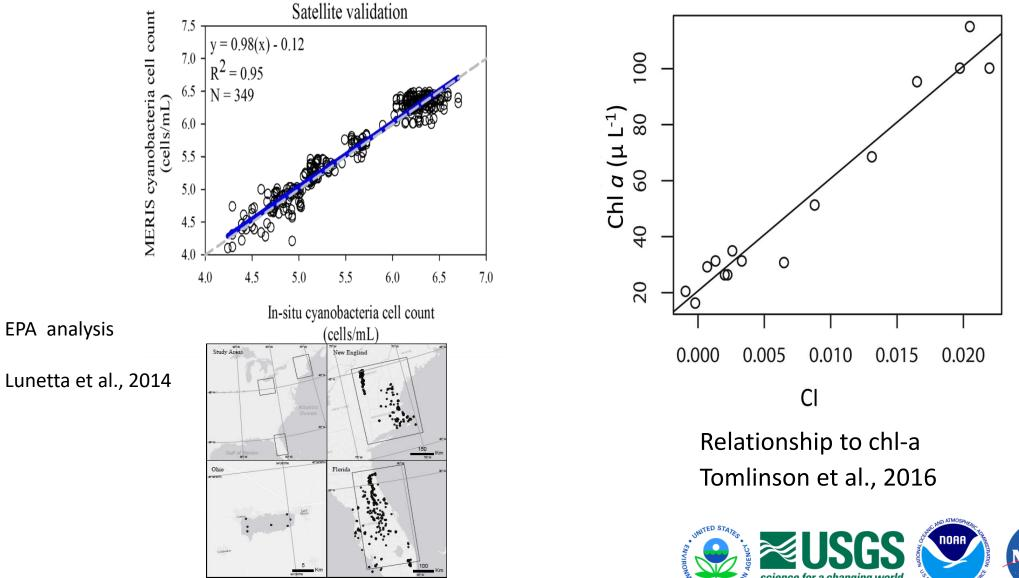
BUSINESS By Jennifer Sorentrue - Palm Beach Post Staff Writer

F y

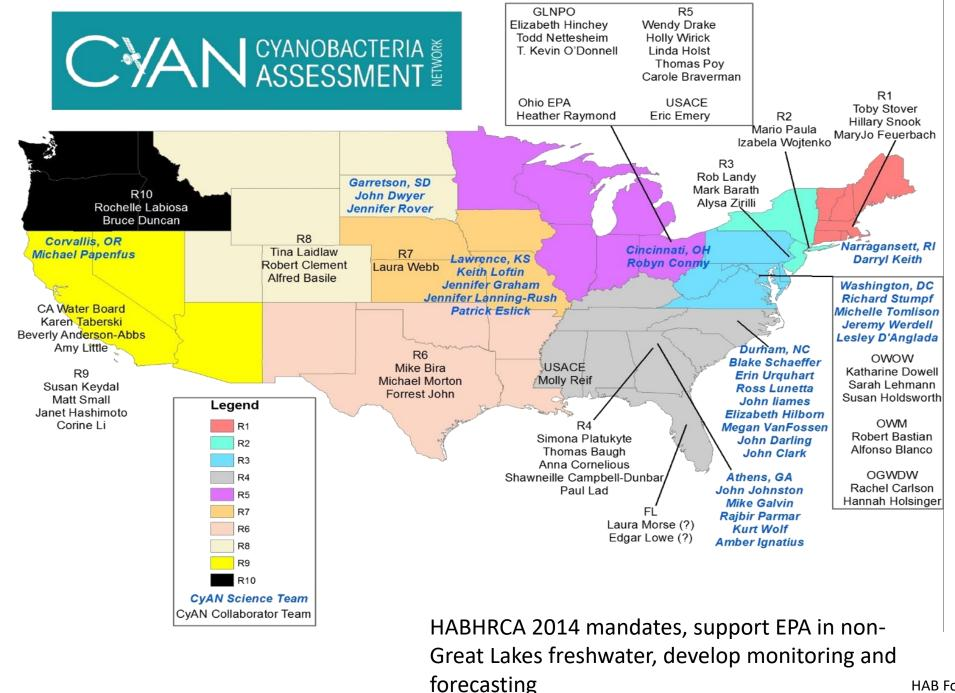
Updated: 5:39 p.m. Tuesday, June 28, 2016 | Posted: 5:27 p.m. Tuesday, June 28, 2016

# Example quantification for CI, Lake Erie transferred to many other lakes





Forecasting Feb 2018



# CyAN successes

# CYANOBACTERIA (1990) ASSESSMENT

# • Ohio

- California
- Florida
- Wisconsin
- Utah

### LOCAL MEDINA COUNTY NEWS

### Elevated toxins found in Chippewa Lake

THE GAZETTE

Ashley By Ashley Fox | The Gazette =

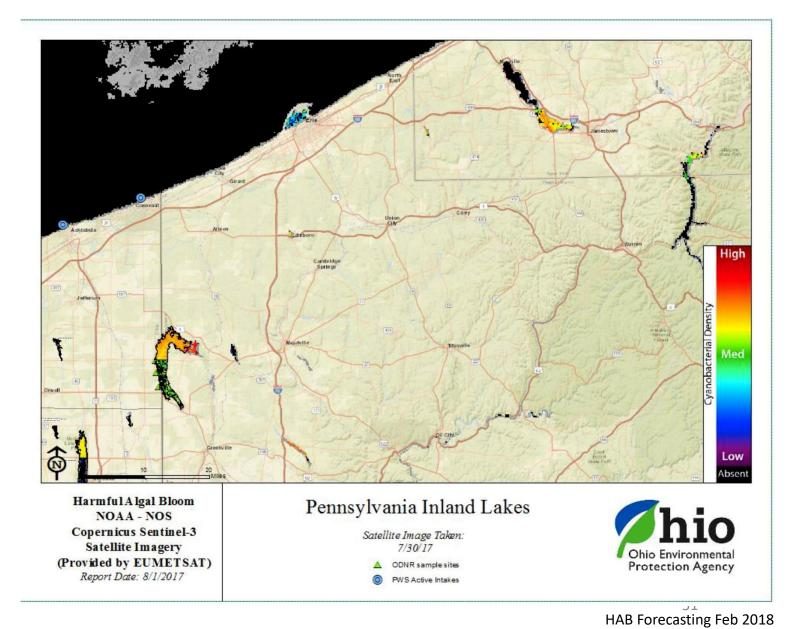
http://www.medina-gazette.com/Medina-County/2017/06/14/Elevated-toxins-found-in-Chippewa-Lake.html



Test results from a water sample taken June 8 showed levels of **10.5 parts per billion of cyanobacteria**. The Ohio Department of Health's recommended threshold for posting a public health advisory is 6ppb, Village Mayor Joanne Dodaro said **officials were alerted** about the bloom **by the Ohio Environmental Protection Agency after it was detected by a satellite**.

# Ohio

- Ohio EPA using geoTIFFs in ArcGIS
- Supporting Ohio Parks
- Supporting PA for parks near Ohio



# Lake Okeechobee

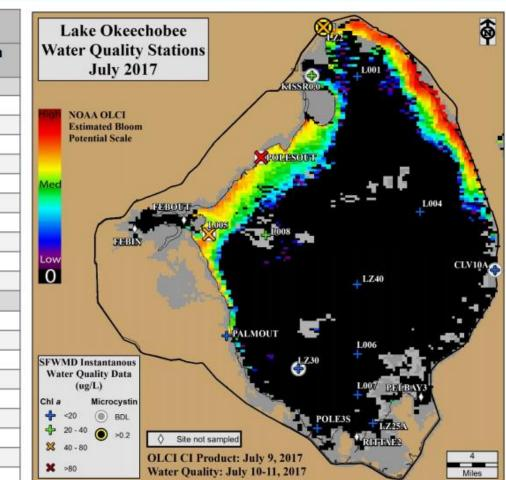
South Florida Water Mgmt District

(SFWMD, Softmud)

www.sfwmd.gov/newsevents/meetings

Aug 03, 2017 board meeting

#### July 10 - 11, 2017 Chlorophyll a Microcystin Site (ug/L)(ug/L)**Nearshore Stations** FEBIN Not Sampled FEBOUT Not Sampled KISSR0.0 34.8 0.2 LZ2 44.2 0.3 LZ25A 5.2 PALMOUT 6.5 PELBAY3 Not Sampled 5.5 POLE3S POLESOUT 102.0 0.2 Not Sampled RITTAE2 **Pelagic Stations** L001 12.1 L004 5.3 L005 54.5 0.2 1006 5.9 L007 2.5 L008 23.9 LZ30 15.5 0.2 LZ40 6.1 CLV10A 13.2 0.2



### SOUTH FLORIDA WATER MANAGEMENT DISTRICT

Lake Okeechobee Water Quality

# California, SFEI in support of CA Water Board

Web tool for freshwater HAB monitoring and assessment for lakes across the state.

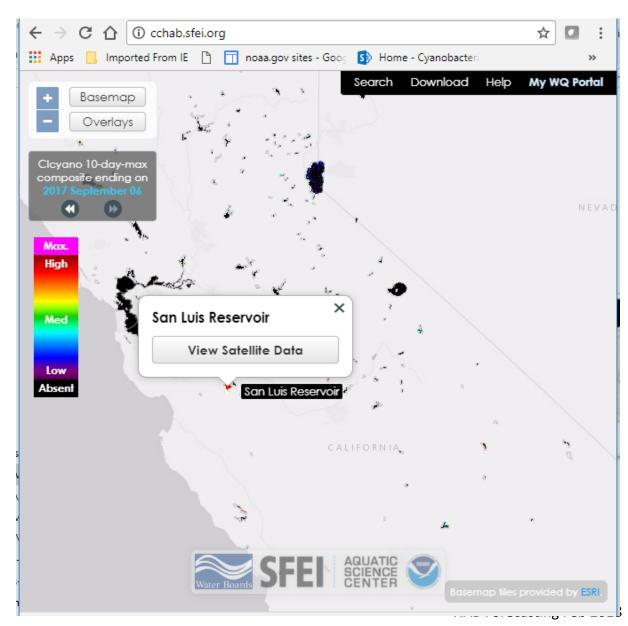
cchab.sfei.org/

l	
	Freshwater Harmful Algal Blooms ×
	Purpose   Disclaimer   Instructions
	Water Bourds SFEI AGUATIC SCIENCE CENTER
	This project is part of My Water Quality Portal
	In no event shall the creators, custodians, or distributors of this information be liable for any damages arising out of its use. These data are not legal documents or of survey quality and

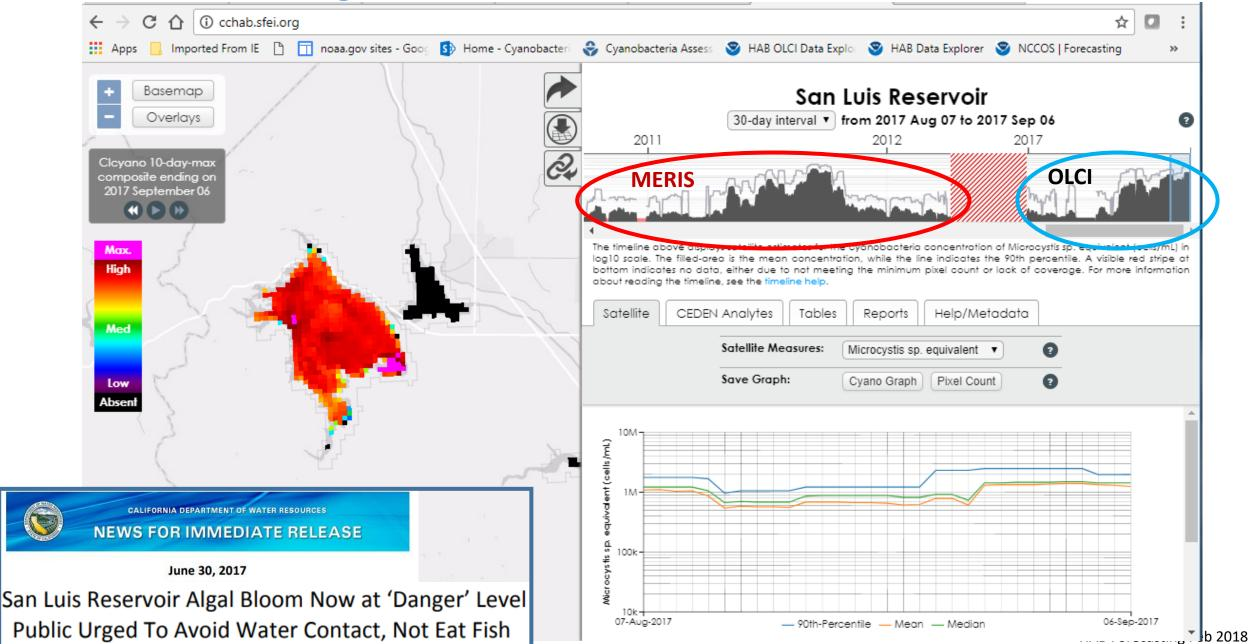
damages arising out of its use. These data are not legal documents or of survey quality and are not intended to be used as such. Although effort has been made to produce error-free and complete data, all geographic information has limitations due to the scale, resolution, date and interpretation of the original source materials. Data may be subject to change without prior notification. We request that the use of these data in any map, publication, or report should cite the data source(s) used and give proper attribution and credit to the originators of the data.

### This application is currently in BETA.





# <u>cchab.sfei.org/</u> uses OLCI and MERIS for California



# Utah Lake supporting EPA region 8 and Utah DEP



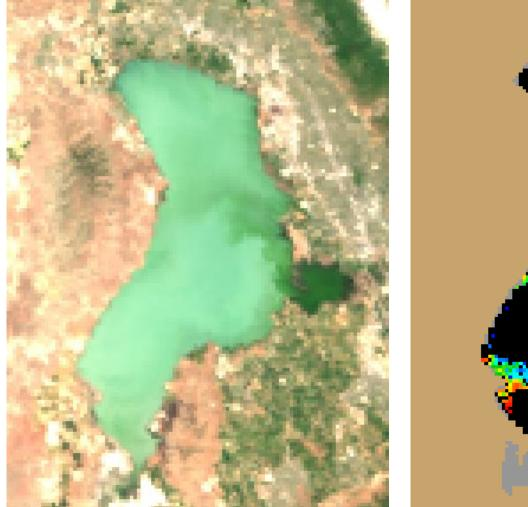
# Algal bloom in Utah Lake's Provo Bay begins spreading north

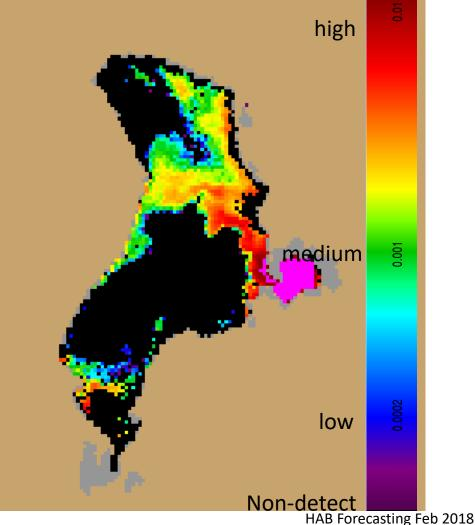
STED 4:45 PM, JUNE 30, 2017, BY MARK GREEN, UPDATED AT 04:48PM, JUNE 30, 2017

Satellite images show the bloom heading north, following a similar pattern to that seen with last year's bloom that shut down Utah Lake. The press



(one of the largest freshwater lakes in western U.S.)





### June 29, 2017

# Wisconsin, CyAN intersects with GLRI

- Wisconsin DNR
- Univ. Wisconsin
- Lake Winnebago Mgmt
- Public Water Suppliers

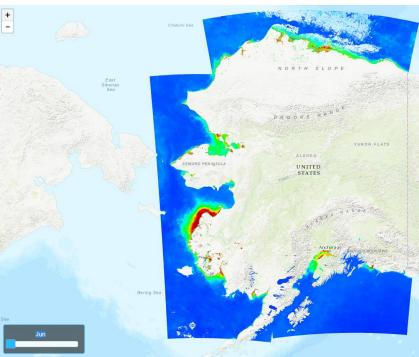
Planning for sampling

August 30<sup>th</sup>, 2017 – NOAA Satellite Imagery Detection of Cyanobacteria (blue-green algae) in the Winnebago Lakes

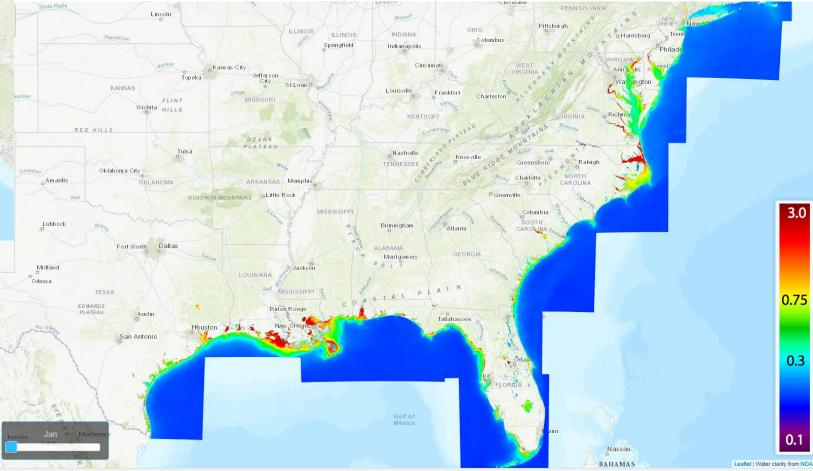
Red = High Green = Medium Blue = Low Black = non=detect https://www.facebook.com/WinnebagoWaterways

Credit: NOAA National Ocean Service cyanobacteria product derived from Copernicus Sentinel-3 data from EUMETSAT. Richard Stumpf. August 30<sup>th</sup>, 2017.

# Collateral benefits of our program. Other products, retrospective and real-time



Water clarity climatology for lidar mission planning www.ngs.noaa.gov/RSD/topobathy.shtml



# HAB Subpriority Focus Area 3: Volunteer observation opportunities through the Phytoplankton Monitoring Network (PMN) to educate citizens, test new technologies and inform managers of onset of bloom events

Promoting a better understanding of Harmful Algal Blooms by way of volunteer monitoring.

Steve L. Morton, Ph.D. Research Oceanographer SDI Division HAB Monitoring & Reference Branch







NOAA National Centers for Coastal Ocean Science

http://www.chbr.noaa.gov/pmn/

# Foundation of citizen science in NOAA










Thomas Jefferson in 1776 launched the volunteer weather observers in Virginia which expanded to five states and then nationwide to the development of the Cooperative Observer Program.





# NATIONAL CENTERS FOR COASTAL OCEAN SCIENCE Science Serving Coastal Communities



### PHYTOPLANKTON MONITORING NETWORK



PMN aims to educate the public on harmful algal blooms (HABs) while expanding the knowledge of phytoplankton that exist in coastal waters through research based monitoring.



# **Volunteer Equipment**

Volunteers are loaned all sampling equipment *except* light microscopes for monitoring!



OVERVIEW

- Refractometer
- 20 μm mesh plankton net
- Thermometer
- 5 gridded slides
- Cover slips
- 250 mL bottles
- 1L bottles
- 15mL of Lugol's solution for preservation

### \*Region specific volunteer manual

\*The PMN manual has data sheets, phytoplankton ID sheets, and HAB information specific to volunteer's local coastal waters.



Photo credit: Elizabeth Zerai

School Groups College Groups Aquariums Civic Groups Homeowners Association Coast Guard Auxiliary Master Naturalists State Agencies

070102

OVERVIEW

# **PMN Development Timeline**

																			CA
																	CO, SI	D, KS,	MO
																мі, о	H, UT		
											MN, ۱	M							
										MD, (	Ст, NH	, RI, N	Y						
									VA, A	L, WA									
								AL, T)											
							FL, HI												
				NC, G	A														
		SC																	
	2000	2001	2002	2003	2004	2005	2006	2007	2008	2009	2010	2011	2012	2013	2014	2015	2016	2017	2018
Partners																			
CDC-Pfiesteria Task Team																			
CDC-HABISS																			
CDC-Novel Sources																			
SC SeaGrant																			
EPA IAE																			



## **Quality Measures**

A measure of soundness, accuracy and reproducibility of a specific body of research



**Rigour** - A certain level of experience and training that provides an appropriate level of circumspection.

**Reproducibility** - The use of multiple approaches to address a question.


Routine - The management of quality.

**Robustness** - That which is credibly inferred from the application of our findings.



# Use of Technology

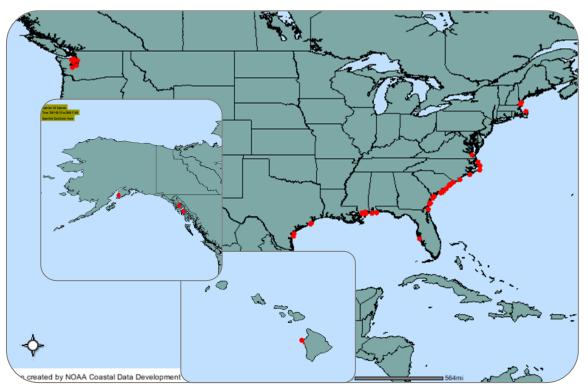
Rigour: combination of staff experience & use of tools delivers quality results: Interfacing users with technology







### Phytoplankton Monitoring Network Bloom Events from 2001 – 2017



### Volunteer Reported Blooms > 200

Non-harmful species > 150 Potentially toxic species = 37 Confirmed toxic events = 12

- 9 Domoic Acid
  - Texas = 3
  - Mississippi = 2
  - North Carolina = 2
  - ► Alaska=2
- 1 Okadaic AcidTexas
- 2 Saxitoxin Alaska

Reproducibility: A large volunteer network and lab-based toxin analysis uses multiple approaches to identify toxic blooms



## **PMN Data Reports**

NORM

NATIONAL CENTERS FOR COASTAL OCEAN SCIENCE

🎉 Science Serving Coastal Communities

NOAA PMN SAMPLE ANALYSIS REPORT

SAMPLE ANALYZED BY: Andrew Shuler

SAMPLING SITES: Port Jefferson Village Pier

### SAMPLE DATE: 10/24/2012

SUMMARY:

Sample contained a significant abundance of both Chaetoceros and Pseudo-nitzschia. There were six or more different species of Chaetoceros and two species of Pseudo-nitzschia.

#### COMMENTS:

Counts were done from the 1L live sample shipped overnight, due to the 30mL bottle containing a net tow sample instead of the whole water grab sample.

Bloom conditions are those in which the concentration exceeds 1,000,000 cells/L. This sample exceeded this value with *Chaetoceros* concentrations estimated at 15,000,000 cells/L. But more interesting was the concentration of *Pseudonitzschia*, even though it was closer to the threshold of 1,000,000 cells/L, the species of *Pseudo-nitzschia* present typically produces a significant amount of toxin per cell.

The two species of Pseudo-nitzschia present were P. pangers and P. multiseries. Of the two, P. multiseries is of the most concern. If you compare image 1308-1.0 to 1308-3.0 you will see these cells look similar, yet you will notice in 1308-3.0 there are 5 rows of small pores in each striae. This arrangement is unique to P. multiseries and clearly differentiates it from P. pungens.

Domoic acid (DA) is the toxin of concern with *Beudo-nitschic*, DA is not directly ictivotoxic so a fish kill would not be related to this toxin. Should you notice any fish plping or laboring at the surface this is likely do to the *Choctoercos* or a disolved oxygen issue has developed as these blooms subside.

TOXIN RESULTS:

A filtered whole water sample was submitted to the Analytical Response Team (ART) to access DA levels.

The sample submitted to ART tested positive for domoic acid (DA) via liquid chromatography-mass spectrometry (LC/MS), with a concentration of 0.002ng DA per mL of original seawater sample.

This is considered to be an extremely low, background level concentration. The DA regulatory limit in shelifish is 20µg DA per gram of shelifish. With DA concentrations as low as those detected in this water sample, it is highly unlikely that shelifish would text positive for DA, much less exceed the regulatory limit.

If you are interested in more information about *Pseudo-hitzshi*o, the toxin domoic acid (DA) or the Human Health Syndrome Annesic Stellfish Poisoning (ASP), please refer to the PMN Fact Sheet: http://www.chbr.noas.gov/pmn/\_docs/Factsheet/St http://www.chbr.noas.gov/pmn/\_docs/Factsheet/St http://www.chbr.noas.gov/pmn/\_docs/Factsheet/St http://www.chbr.noas.gov/pmn/\_docs/Factsheet/St http://www.chbr.noas.gov/pmn/\_docs/Factsheet/St


If you would like a detailed algal toxins report, please contact NOAA PMN. PHYTOPLANKTON MONITORING NETWORK www.chbr.noaa.gov/pmr

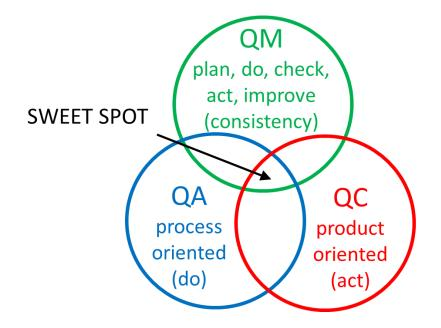
Table 1: Values equal the average concentration of the listed harmful species in cells/L with values adjusted to compensate for the dilution of preservative (n=3)

Port Jefferson Village Pier	Concentration: Cells/L
Pseudo-nitzschia pungens/multiseries	2,500,000
Chaetoceros spp.	15,000,000

#### MICROGRAPHS:

Images were taken on a JEOL 5600 Scanning Electron Microscope and the stubs have been archived at NOAA PMN. The stub number associated with this sample is 1308.





Routine: Quality of data reporting is maintained through an emphasis on a QA, QC, QM process for reports.



# 360° recognition of PMN quality



- 2016 NOS Team member of the Year
- 2016 NOAA
   Administrator's Award
- 2015 Bronze Medal Award
- 2008 Bronze Medal Award



- First Flight H.S. won the Governor's Award for Environmental Stewardship
- MTS and IEEE Grants (totaling \$15,000)
- Students presented at Oceans 15 and 16

Sitka Tribe of Alaska awarded Outstanding Achievement Award and the Environmental Excellence Award at the 2017 Alaska Forum on the Environment

11



# SMARTER

Specific

Relevant Timely Reward

Evaluate

SDI WEEKLY - Activities and Accomplishments NCCOS | Stressor Detection and Impacts Division Week of November 6-10, 2017

The SDI Weekly is a list of SDI's current and upcoming activities, accomplishments and relevant news, to be sent out every Friday, to inform NCCOS. It includes related activities from staff in the NCCOS Competitive Research Program (CRP, formerly CSCOR). If you have questions, please ask the contacts in the item of interest, Tracy Gill, or the SDI and CRP branch chiefs; thanks.

Nov. 8 New Three Federal Funding Opportunities (FFO) released on Grants.cov

(1) Understanding Coral Ecosystem Connectivity in the western Gulf of Mexico (Due: Feb 9, 2018) (2) Coastal Hypoxia Research Program (Due: Jan 30, 2018)

(3) Identification and application of acidification thresholds in coastal ecosystems (Letters of Intent Due: Dec 8, 2017) Contacts: Kimberly.Puelise@nosa.cov (FFO #1 and 2), Beth.Tumer@nosa.cov (FFO #3) (CRP)

Nov. 5-8 | New Dr. Cheryl Woodley of NCCOS Charleston is an invited participant of a Coral Disease Workshop organized by resource agencies of the State of Florida and hosted by Nova Southeastern University Oceanographic Center in Dania Beach, FL. The workshop is in response to an ongoing coral disease outbreak along the Florida Reef Tract since 2014, that has affected 23 species with a tissue-loss disease of unknown etiology. The meeting objectives are to discuss intervention and treatment methodologies and associated constraints, create a FLReef Tract-wide sampling plan, and develop plans for interdisciplinary analysis of existing and future samples. These discussions will engage veterinarians, permitting agencies and animal health experts regarding data needs and strategies to engage in field-based interventions within existing regulatory frameworks. Contact: Cheryl.Woodley@nosa.cov (SDI/Key Species & Bioinformatics)

Nov 3-4 New Jen Maucher-Fuquay of the NOAA's Phytoplankton Monitoring Program held a comprehensive volunteer training workshop at North Carolina State University's Center for Marine Sciences and Technology in Morehead City. Participants included Carteret County educators, NC Aquarium and North Carolina State University Center for Marine Sciences and Technology (CMAST) staff. The first session covered marine phytoplankton protocols and IDs, with a plankton tow demonstration and identification of phytoplankton. The second session focused on the relatively new freshwater monitoring program and its protocols, with additional microscopic identification of fixed and fresh samples. Contact: Steve.morton@nosa.cov (SDI/HAB Monitoring and Reference).

Nov. 1-2 New NCCOS Charleston staff Sherri Fields, Marie DeLorenzo, James Daugomah, and Steve Morton attended the NOAA Diversity and Inclusion Summit. The goal of the Summit was to foster a culture of inclusion within NOAA that will lead to a more diverse and successful workforce. There were speakers from NOAA , as well as guest speakers, with respect for others being a key theme. The presenters shared their personal perspectives and experiences, as well as tools and resources to use for promoting diversity and inclusion. Contact: Marie.DeLorenzo@nosa.gov (SDI/Ecotoxicology).

Oct. 26 - Nov. 2 | New Several discussions have been held regarding a possible Great Lakes pilot study to determine if dreissenid mussels can be used effectively to monitorine microplastic pollution. Mark Banaszak Holl, professor at University of Michigan gave an invited presentation to NCCOS, OAR, and ORR scientists on work being done in his lab to measure microplastic dreissenid mussels under controlled laboratory conditions. Follow-on discussions with staff from NOAA's Marine Debris Program, NOAA/OAR/Great Lakes Environmental Research Laboratory and NCCOS Great Lakes Mussel Watch has resulted in an agreement to collaborate. The Great Lakes Mussel Watch team will share archived mussel samples with the Banaszak Holl laboratory who will determine if microplastics can be detected in these mussel samples exposed to WWTP outfail. A follow on Great Lakes field pilot study is planned for summer of 2018 with financial support provided by ORR/MDP. Contact: Ed.Johnson@nosa.gov (SDI/Monitoring and Assessment).

Oct - Nov. | The NCCOS Mussel Watch Program (MWP) has been conducting a series of regional studies on contaminants of emerging concern (CECs), in order to assess the feasibility of including some of these contaminants in the long-term monitoring program. Previous efforts included pilot studies in the Southern California Sight, the Great Lakes, Chesapeake Bay and Charleston Harbor. This year, a similar effort is being conducted in the Gulf of Mexico, where the collection of

### DELIVERABLES REPORTABLE TO SUPERVISOR

#### SINCCOS NATIONAL CENTERS FOR COASTAL OCEAN SCIENCE RESEARCH ABOUT PRODUCTS NEWS 0 = News Explore all of our news and announcements. Filter by research category, region or contact. Category Harmful Algal Bloom Detection \* Region All Contact steve.morton@noaa.gov (12) NOAA Science Reaches NCCOS Provides Expanding Harmful Algal Toxic Pseudo-nitzschia

16.000 Students and Families at Charleston STEM Festival



Training to a Centralized Algal Toxin Testing Laboratory for Southeast Alaskan Tribes

.....

Bloom Monitoring in Western Lake Erie





Phytoplankton Monitoring Network Highlighted during National Volunteer

Week





New Online Community Created to Improve



Alaskan Tribal



# PMN AOP 18

Transition the National Phytoplankton Monitoring 2-G SmartPhone App to operations with new capabilities for freshwater HABs and volunteer data entry **Q2 | Ramsdell** (Morton) COMPLETE

Operational Phytoplankton Monitoring sites in Native Alaska priority areas expanded to 7 tribal sites in Kodiak Island and 4 sites in the arctic areas of Alaska **Q4 | Ramsdell** (Morton)

Develop a model-based and monitoring-friendly tool (hand-held "tricorder") that can be used by managers to predict *K. veneficum* bloom toxicity and fish kills in brackish aquaculture facilities and shallow coastal areas. Transition tricorder to Readiness Level 7-8 for integration into the Phytoplankton Monitoring Network and GCOOS. **Q4 | Lewitus** (Wickman)

# Enhanced data serving capacity and visualization of the PMN dataset

Developed as part of the Presidential mandated Big Earth Data Initiative

- Discover: improve metadata in archives to make datasets more discoverable by popular search engines (e.g., Google or Bing)
- Access: Develop better web accessible APIs by improving geospatial coordinate handling and response formats
- Use: Improve compatibility with commercial GIS software (e.g., Esri)

RELEVANCE

Environmental Research Division Data Access Program (ERDDAP) database developed by NOAA-NCEI

- Easier Access to Scientific Data
- Output data into many formats

# **Examples of Data Usage**











Downloaded all estuarine salinity data for tide gauge models

Uses HAB distribution in Southeast for use in *Vibrio* model

Downloaded all phytoplankton data to determine ecological changes due to drought

Warns end users to HAB conditions

PMN data to be included in the FY18 annual State of the Ecosystem report



# Outcome Story: Alaskan Tribal monitoring of toxic phytoplankton

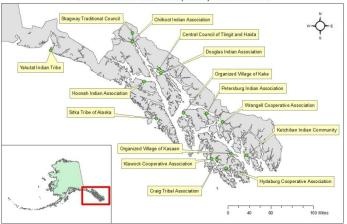






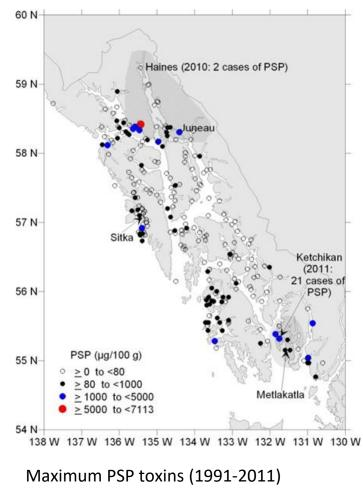


Utilization of PMN sampling and identification techniques was the first step in the creation of the Southeast Alaska Tribal Ocean Research (SEATOR) program



Southeast Alaska Tribal Toxins (SEATT) Partner Locations

Outcome: Enable tribal communities to harvest traditional shellfish sources safely and mitigate the threat of harmful algal blooms through phytoplankton sampling coupled with toxin detection



PSP cases (2010-2011)

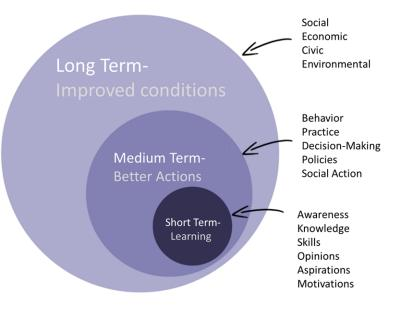


During summer 2017, similar PSP toxin concentrations were observed as 2010-2011. Due to the alerts posted to the tribal communities participating in the SEATOR program in 2017, no deaths or illness were reported.

## Outcome Summary Phytoplankton Monitoring Network



NOS-EPA Agreement of HABs in Freshwater Lakes Antonio Bravo 2:20 pm today





Building Capacity-Tribal Laboratory Networks and Response Capabilities Chris Whitehead 3:45 pm today

Societal Benefits: PMN provides a cost effective method to educates constituent groups on HAB while providing researchers usable environmental data and phytoplankton observations

# HAB Sub-Priority Focus Area 4: HAB Detection Technologies Supporting Forecasts, Providing Early Warnings, and Improving Our Understanding of HAB Dynamics

Gregory J. Doucette, Ph.D.

Research Oceanographer

HAB Monitoring & Reference Branch





Intramural HAB Detection R&D Program -**Aligned with National Priorities** Concept for autonomous, in-situ detection of HAB species and toxins has its roots in the meeting that produced the document, "Marine Biotoxins & Harmful Algae: A National Plan" (Charleston, SC; 1992)

HABHRCA Re-Auth. 2014 (Amend. Act 2017); Section 603A. (f) (3): develop and enhance, including with respect to infrastructure, which shall include unmanned systems, as necessary, critical observations, monitoring, ... and operational forecasts relevant to harmful algal blooms and hypoxia events

WHOI-93-02 Marine Biotoxins and Harmful Algae: A National Plan Donald M. Anderson Woods Hole Oceanographic Institution Woods Hole MA 02543 Svivia B. Galloway National Marine Fisheries Service Southeast Fisheries Science Center Charleston, SC 29422 Jeanne D. Joseph National Marine Fisheries Service Southeast Fisheries Science Center Charleston, SC 29422 January 1993

Woods Hole Oceanographic Institution

Technical Report Funding was provided by the National Marine Fisheries Service Sationatall-Kennedy Grant No. NA27/PD092-01, National Marine Fisheries Service's Charleston Laboratory and by the NOAA Coastal Oceans Program. Approved for public release: distribution unlimited

#### Public Law 113-124 113th Congress

An Act To amend the Harmful Algal Blooms and Hypoxia Research and Control Act of 1998, and for other purposes.

Be it enacted by the Senate and House of Representatives of the United States of America in Congress assembled,

SECTION 1. SHORT TITLE.

This Act may be cited as the "Harmful Algal Bloom and Hypoxia Research and Control Amendments Act of 2014".

SEC. 2. REFERENCES TO THE HARMFUL ALGAL BLOOM AND HYPOXIA RESEARCH AND CONTROL ACT OF 1998.

Except as otherwise expressly provided, whenever in this Act an amendment or repeal is expressed in terms of an amendment to, or repeal of, a section or other provision, the reference shall be considered to be made to a section or other provision of the Harmful Algal Bloom and Hypoxia Research and Control Act of 1998 (16 U.S.C. 1451 note).

#### SEC. 3. INTER-AGENCY TASK FORCE ON HARMFUL ALGAL BLOOMS AND HYPOXIA.

- Section 603(a) is amended-(1) by striking "the following representatives from" and inserting "a representative from'
- (2) in paragraph (11), by striking "and"

(3) by redesignating paragraph (12) as paragraph (13);
(4) by inserting after paragraph (11) the following:
"(12) the Centers for Disease Control and Prevention; and"; and

(5) in paragraph (13), as redesignated, by striking "such" SEC. 4. NATIONAL HARMFUL ALGAL BLOOM AND HYPOXIA PROGRAM.

The Act is amended by inserting after section 603 the following:

"SEC. 603A. NATIONAL HARMFUL ALGAL BLOOM AND HYPOXIA PRO-GRAM.

"(a) ESTABLISHMENT.—Not later than 1 year after the date of enactment of the Harmful Algal Bloom and Hypoxia Research and Control Amendments Act of 2014, the Under Secretary, acting through the Task Force, shall maintain and enhance a national harmful algal bloom and hypoxia program, including—

"(1) a statement of objectives, including understanding, detecting, predicting, controlling, mitigating, and responding to marine and freshwater harmful algal bloom and hypoxia events: and

The Vision: in late 1990s, NOAA partnered with MBARI to develop technology enabling the autonomous, in-situ detection of HAB species & toxins The Environmental Sample Processor (ESP), centerpiece of NCCOS' HAB sensor development effort, aimed to address several long-standing challenges fundamental to effective HAB management & research \* "being there" autonomous, in-situ sample acquisition, processing, analysis \* "always on" extended, unattended offshore operations **OVERVIEW** adapted from C. Scholin ©MBARI August 2000 <u>first</u> autonomous, subsurface HAB species detection; toxin detection in lab on archival material







3 February, 2016 <u>first</u> HAB toxin detection in a long-range autonomous underwater vehicle

**R&D Milestones for Environmental Sample Processor HAB Toxin Detection** 

2016





11 April, 2006 <u>first</u> HAB toxin detection on an autonomous system below the ocean's surface 201? R&D for wavequide-ba

waveguide-based Next Generation

ESP





OVERVIEW

Every HAB toxin measurement made by an ESP instrument deployed in our Nation's coastal waters or Great Lakes, and reported in near-real time to a resource manager or other stakeholder, is made possible by detection technologies developed by our VICCSS NCCOS intramural research program

= ESP Deployment Locations

Over two decades, NCCOS' intramural research program to develop autonomous HAB species/toxin detection technology has demonstrated a commitment to quality, performance, & relevance

## QUALITY

A measure of soundness, accuracy and reproducibility of a specific body of research

#### PERFORMANCE

An ability to manage to produce identifiable results, both effectively and efficiently

### RELEVANCE


In essence this criterion asks for "what would not have happened if NCCOS did not exist, and how much would society have missed?"

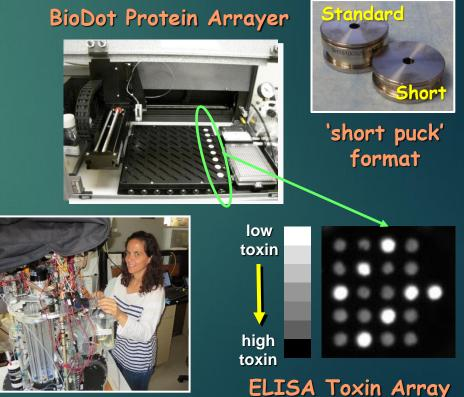
Let's dig a little deeper...

## Science & Engineering – Technologies that Yield Consistently High-Quality, Actionable Data

- Work with MBARI engineers on design of hardware for ESP toxin sensor; assist McLane Research Labs to validate 'short puck' format for toxin sensor – 45% more samples per deployment (64 vs. 44)
- Design & improve sensors for DA, PSTs, MCY; internal controls & replication; sensors "tuned" to optimize range/sensitivity - reflects needs of resource & public health managers
- Calibrate all toxin sensors using CRMs prior to ESP deployments - ensures quality of quantitative near-real time data provided to managers to support decision making

**ELISA Small Array Format Puck** 





QUALITY

**Pre-deployment** Calibration

## Quality Management, Assurance, and Control **Ensure Successful Mission Outcomes**

- **Concept of Operations (CONOPS)**
- iterative improvements to harden & increase reliability of extended ESP operations

**ESP Concept of Operations** 

Deployment name: ESPfriday Washington Coast, May 2017, habda

#### **Objectives:**

- 1. Third operational deployment of ESP on WA coast for IOOS OTT project
- 2. Monitor Pn and DA in Washington coastal waters
- 3. Deliver near real-time data to end-users via NANOOS NANOOS "Real-time HABs" web app

Deployment platform (mooring, drifter, pier, on shore, benthic, etc): Northwest Enhanced Moored Observatory (NEMO) sub-surface APL-designed mooring

#### Deployment locations:

Location: Washington coast Lat/Long: 47.9740°N, 124.9550°W (see Figure 2) Target ESP Depth (m): 18 m (water pumped from ~2 m to ESP intake) Bottom Depth (m): 100 m

- extensive sensor array/reagent/ quality & performance checks
- pre-deployment sensor calibration (CRM) & full-phase testing

process oriented

(do)

QA



QM plan, do, check) act, improve (consistency)

QC

product

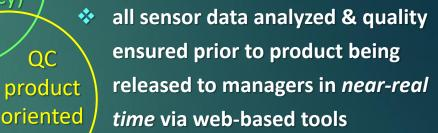
(act)

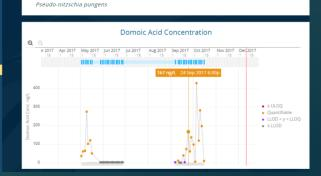
REALTIN

HAB

ESP The Abou Media People

Manage Data








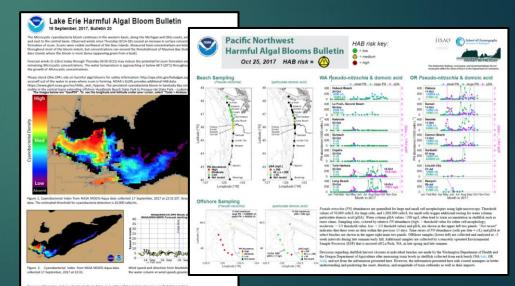
## Reliable Detection Technology Performs in Multiple U.S. Coastal Regions & the Great Lakes

## Our outputs target:

- Early warning of HAB toxicity to shellfish & water managers
- Near-real time data support operational & experimental regional HAB forecasts
- Insights on HAB & toxin dynamics improve predictive models







In-situ, NRT observations of MCY will support toxicity models

### PERFORMANCE

## Reliable Detection Technology that Performs in Multiple U.S. Coastal Regions & the Great Lakes

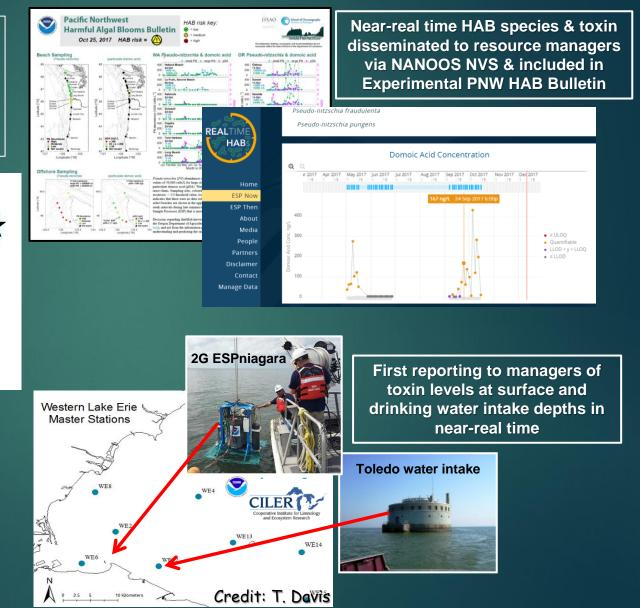
### 4 deployments - WA coast

- Data displayed in near-real time on NANOOS NVS
- Supports PNW
   Experimental HAB Bulletin



## **3 deployments - upstream of Toledo water intake**

- Toxicity early warning to water managers
- Supports development of L Erie HAB toxicity forecast



#### PERFORMANCE

## Reliable Detection Technology Yields Deliverables that Track to NCCOS AOP Milestones and the HAB Sub-Priority Area Implementation Plan

**FY17 MILESTONE 6 I HAB Detection Technologies**. Protect public safety and improve HAB and toxin detection and modeling by...supporting deployment of toxin sensors on ESPs; ...

• Provide continual development, upgrades, and operations of PST, microcystin and domoic acid sensors in Gulf of Maine, Great Lakes, and West Coast

**FY18 MILESTONE 6 I HAB Detection Technologies:** Validate and transition HAB detection and monitoring products to provide identification and toxicity measurements for regional observing networks, states, municipalities and tribal nations.

• 2G-ESP microcystin sensor is demonstrated in an operational environment via deployment upstream of Toledo, OH water intake, with near-real time toxin data provided to stakeholders through GLOS HABs Data Portal in demonstration mode and used to support GLERL-NCCOS toxicity forecast development

HAB SUB-PRIORITY IMPLEMENTATION PLAN: PRIORITY AREA 4. New detection technologies, such as test kits, autonomous sensors, and portable field instruments that enable local observations to support operational and demonstration forecasts, and provide states, municipalities and tribal nations with the ability to identify and quantify HAB species and toxicity.

• **STRATEGY:** Expand detection capability to more advanced platforms of smaller, faster and less costly devices that can sense multiple toxins and are accessible to diverse user groups.













....

....

Detection Technology R&D: Relevant and Responsive to the Needs of Managers and Coastal Communities – Transitioning Research to Ops, Apps, Commercialization (R2X)

#### Technology Readiness Level

**~1998:** R&D initiated in response to the need for nearreal time data on HAB species & toxin levels for managers, coastal communities, and researchers

**2000:** 1G ESP demonstrated as proof-of-concept; proceeded with improved re-design for 2G ESP

**2006:** 2G ESP/toxin sensor build completed and "mission qualified" with near-real time species/toxin detection in operational environment (Monterey Bay)


**2007-2017:** 2G ESP/toxin sensor (DA, PST, MCY) "mission proven" through multiple successful mission operations in five U.S. coastal regions

2G ESP commercial sales by McLane Research Labs



RELEVANCE


**2016:** 3G ESP System/subsystem/component validation in relevant environment – end-to-end DA detection in MB



adapted from D. Lee

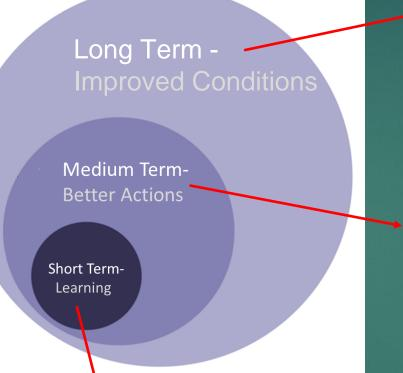
## Essential for HAB Detection Technologies to Provide Beneficial Outcomes for Managers and Coastal Communities

- The Need/Request: lack of a rapid & effective means to assess toxicity associated with offshore blooms threatens shellfish harvests
- The Response: develop, validate, implement ESP DA sensor to deploy offshore for early warning of elevated bloom toxicity
- The Output: DA data for offshore toxicity source disseminated to managers in nearreal time and included in the Experimental PNW HAB Bulletin





## Essential for HAB Detection Technologies to Provide Beneficial Outcomes for Managers and Coastal Communities



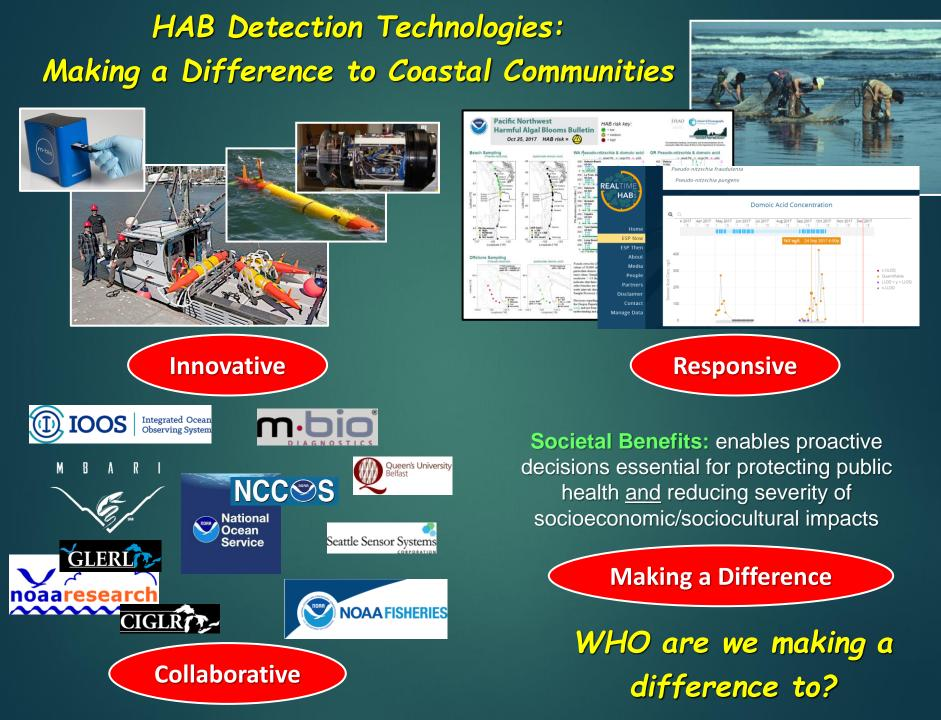
*Long-term:* data from ESP network integrated with HAB Bulletin; more accurate shellfish toxicity forecasts improve seafood/economic security for WA coastal residents

Medium-term: In 2017, ESP & other actionable data contributed to decision to increase daily razor clam catch limit - record digger trips; \$5.3 million was injected into local economies

**Short-term:** WA resource managers have learned that new knowledge of offshore HAB toxicity is available and can be factored into decision making process



RELEVANCE



The impacts of events such as the 2015 West Coast HAB on local communities and peoples lives are real...



...people in these communities are relying on better observations, early warnings, and forecasts to help managers reduce the severity of these HAB impacts on their lives and livelihood

Ritzman et al. In prep. Moore et al. In prep.

<u>The future</u>: focus on continuing to transition NCCOS intramural HAB detection R&D into useful products that will benefit our customers



VISION:

### **R&D** Milestones for HAB Toxin Detection

R&D to realize smaller, faster, less costly devices for HAB monitoring & management 202?

Science Serving Coastal Communities



## HAB Detection and Forecasting Subpriority Focus Area 5:

## **Analytical Methods and Reference Materials**

Maggie Broadwater, PhD HAB Monitoring and Reference Branch Stressor Detection and Impacts Division Charleston, SC



IATIONAL CENTERS FOR COASTAL OCEAN SCIENCE

coastalscience.noaa.gov

### Program evaluation criteria

R

Specific

## Quality

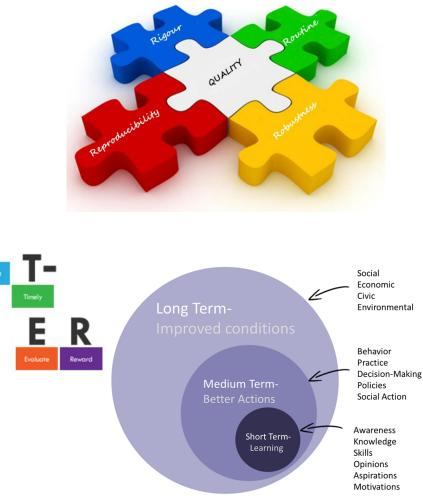
Do we provide quality data? How do we assure our data are accurate and valid? Is the information we provide communicated appropriately?

### Performance

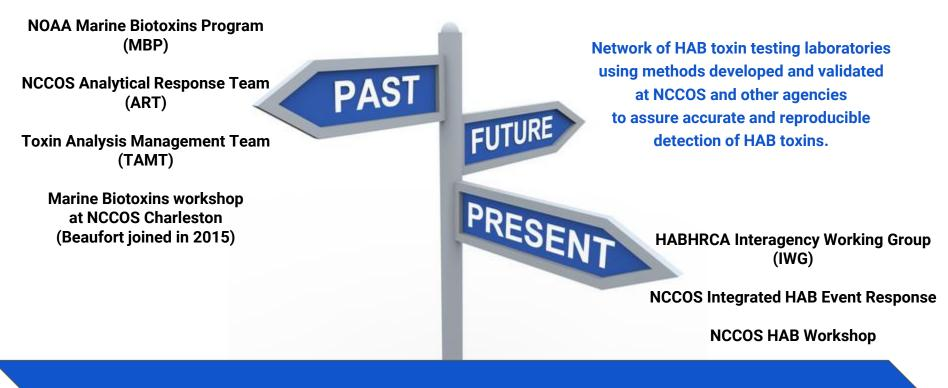
Is our program managed effectively and efficiently? Do we utilize collaborations and partnerships? Do we achieve desired results? How do we track our progress? Can we adapt as priorities change? Do we have the flexibility to respond to unexpected events or opportunities?

## Relevance

Does our science matter? Why do we do what we do? Is it useful? Who uses it, and what for?



Where have we been and where are we going?

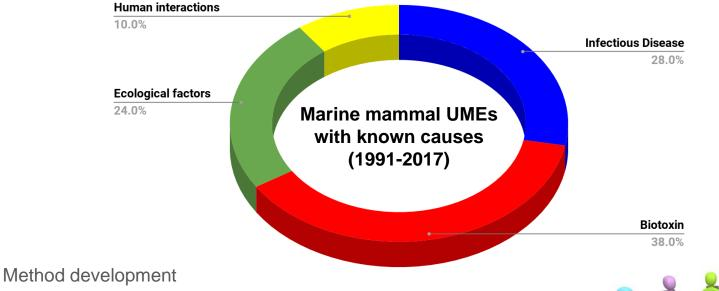


Continuous improvement, validation, harmonization of toxin detection methodologies. Collaboration within and among government agencies for continuity of operations and services. Adaptation to societal needs and organizational change.

#### HAB Mortality Events in the U.S.



### **History: NCCOS Analytical Response to HABs**



- Analytical Response Team
  - Toxin Analysis Management Team (Field experts, SMEs)
  - Two-tiered analysis
- Phytoplankton Monitoring Network (PMN) support
- Marine animal Unusual Mortality Event (UME) support



#### NCCOS HAB toxin analysis support for marine mammal injury assessment

Natural resource damage assessments: support and consultation for oil spill events and hazard training courses

- Assessment: Deepwater Horizon, Texas City Y, Refugio
- Guidelines for Assessing Exposure and Impacts of Oil Spills on Marine Mammals (NOAA Response & Restoration)
- NOAA Science of Coastal Natural Disasters (HAB module)

#### Texas City Y OS Sample Analysis Plan:

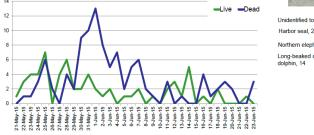
NOAA proposes the following "rule out" set of laboratory analyses as part of this 2015 Sample Analysis Plan:

Biotoxin tests will be conducted to determine if a dolphin may have been exposed to a toxic algal bloom that was occurring in Texas at the time of the spill, which could have contributed to its cause of death.

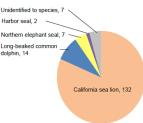
Feces and stomach content samples will be analyzed using methods previously described and commonly employed (Maucher et al., 2007; Fire et al., 2008; Fire et al., 2011; Venn-Watson et al., in review) to determine if common disease symptoms or causes of mortality are indicated.

Wildlife response: Mammals collected alive: 63 23 rehabilitated and released Mammals collected dead: 99 Total estimated mortality: Pending

Timeline of live and dead mammals collected

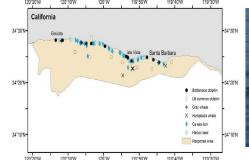






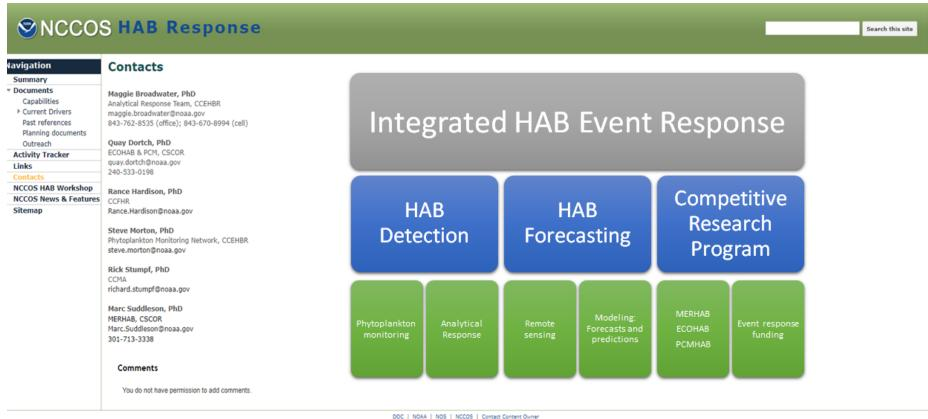
**Pre-assessment survey**: Marine mammal species sighted during the 2-7 June 2015 survey (left) designed to document coastal bottlenose dolphins (right) in the spill response area. Photo-identification data for coastal bottlenose dolphins will be analyzed to estimate the number of dolphins in the area after the spill.

**REFUGIO NATURAL RESOURCE DAMAGE ASSESSMENT** 





#### 2015: Integration of NCCOS HAB Response Efforts



NOAA Site Guidance | Privacy Policy | FOIA | Disclaimer

## SNCCOS HAB Response

vigation			
	w	(na	TION

**Activity Tracker** 

Summary Documents

#### Capabilities Current Drivers

Past references

- 04	 	docu	-	

	Out	rea	ch	
Ac	tivi	W I	rat	ke

Links

Contacts

NCCOS HAB Workshop

**NCCOS News & Features** 

Sitemap

HAR Event	e Stakeho	Iders Outcomes Outputs								
CIPED EVEN	a Granerio	uera outornes Outputs								
3/3/2016	CCEHBR	Maggie Broadwater		Determination of Brevetoxin in Gulf of Mexico Marine mammals (Northern Gulf of Mexico UME)	ART: Biotoxin extraction and detecti	Biotoxin determination in stranded marine mammals	OPR			Gulf of Mexico
3/17/2016	CCEHBR	Maggie Broadwater		Baseline domoic acid in Mid- Atlantic Bottlenose dolphins stranded 1998-2012	ART: Biotoxin extraction and detection	Biotoxin determination in stranded marine mammals	Virginia Aquarium S	Report 03/17/06	Data supplied for Pr	VA
3/28/2016	CCEHBR	Maggie Broadwater	OPR, Marine Mamn	Determination of DA in Vaquita stomach contents	ART: Biotoxin extraction and detect	Biotoxin determination in stra	OPR, TMMC, Mexic	Report 5/27/16		Gulf of California
тво	CCEHBR	Maggie Broadwater	OPR	2013 MidAtlantic Marine mammal UME	ART: Biotoxin extraction and detection	Biotoxin determination in stranded marine mammals	OPR, states			MidAtlantic; VA, NY, NC, MA
4/5/2016	CCEHBR	Maggie Broadwater		Determination of Brevetoxin in Gulf of Mexico Sea turtles	ART: Biotoxin extraction and detection	Biotoxin determination in stranded sea turtles	OPR			Gulf of Mexico
5/19/2016	CCEHBR	Maggie Broadwater		Determination of Brevetoxin, DA & PSTs in bottlenose dolphins stranded during Texas City Y Oil spill	ART: Biotoxin extraction and detect	Biotoxin determination in stra	OR&R, OPR, Texas			тх
5/25/2016	CCEHBR	Maggie Broadwater	PMN	PMN: Potential PST event	ART: Biotoxin extraction and detecti	Determination of PSTs in phyt	oplankton filter	Report 5/27/16		AK
6/22/2016	CCEHBR	Maggle Broadwater	PMN	PMN: Potential DA event	ART: Biotoxin extraction and detecti	Determination of DA in phyto	plankton filter	Report 6/24/16		AK
6/29/2016	CCEHBR	Maggie Broadwater	OR&R, CA DPH, NCC	Request for HAB data to support Refugio OS NRDA	Outreach	Provide contacts for HAB mon	OR&R, CA	Communication 6/2	9/16	CA
7/31/2016	CSCOR	Quay Dortch		Cyanobacterial bloom in FL (200 sq miles of Lake Okeechobee)	CSCOR HAB Event response funding	Tracking bloom, sampling & to	Martin Co, FL; SUNY	Funding/support		FL
8/11/2016	CSCOR	Marc Suddieson/Quay Dor		Active bloom of C. polykrikoides and A. monilatum	CSCOR HAB Event response funding	Examine HAB impacts	VIMS, VA	Funding/support	Assess oyster health	VA
8/12/2016	CCFHR	Wayne Litaker		Provided data on increasing PSTs in AK shellfish	Outreach	Provided data on increasing P	KBRR, AK-DEC	Communication 8/1	Early warning	AK
8/30/2016	CCEHBR	Steve Morton/Maggie Bro		Possible Dinophysis collected in Homer Harbor, AK	PMN / ART	PMN Confirmation of Dinophy	KBRR AK State		Early warning	AK

#### Comments

You do not have permission to add comments

#### Projects redefined with organizational change

### Harmful Algal Bloom and Analytical Response Branch

#### **Analytical Response Team**

To provide rapid and accurate identification and quantification of marine algal toxins in suspected HABs, marine animal mortality events, and human poisonings.

#### **Technology Transfer**

To validate the performance of high throughput receptor binding assays for algal toxins and to transfer the receptor assay technology to constituents who are responsible for monitoring algal toxin levels in fishery resources. Harmful Algal Bloom Monitoring & Reference Branch

> Focal Area 5 of SIM Subpriority HAB Forecasting and Detection

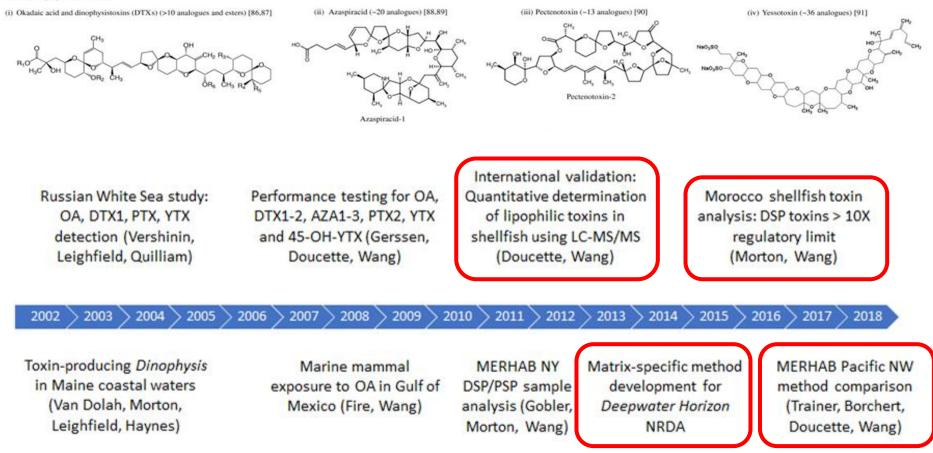
#### **Analytical Methods and Reference**

Analytical methods and reference materials which leverage existing NCCOS expertise will be advanced in concert with other federal agencies participating in the HABHRCA IWG to support the development of standardized methods and training for testing laboratories and validation of their use to assure accurate and reproducible measurements nationwide. **NCCOS HAB Implementation Plan: Focal Area 5:** Analytical methods and reference materials which leverage existing NCCOS expertise, are advanced in concert with other federal agencies participating in the HABHRCA IWG to support the development of standardized methods, training for testing laboratories and validation of their use to assure accurate and reproducible measurements and validation of their use to assure accurate and reproducible measurements.

nationwide <sub>What</sub>		When due	Why	How
Assure harmonized standard methods and reference naterials 'ublish guidance for seafood afety managers	HABHRCA Interagency working group (IWG) subgroup on Analytical Methods and Reference Materials, Information (POC: John Ramsdell)		HABHRCA Act of 2014 requires NOAA under sec. 603A(f) to: (1) increase the availability to appropriate public and private entities of analytical facilities and technologies, operational forecasts, and reference and research materials; and (2) work cooperatively and avoid duplication of effort with other offices, centers, and programs within the National Oceanic and Atmospheric Administration, other agencies on the Task Force, and States, tribes, and nongovernmental organizations	CCEHBR, CCFHR, HQ staff time and multiple federal agencies
	ISSC Laboratory Methods Review Committee and Biotoxin Committee (POC: Maggie Broadwater and Quay Dorch)	Annually	NOAA and FDA are lead agencies in ISSC	CSCOR and CCEHBR staff time, FDA
	NOAA and IAEA collaboration on validation performance and regulatory application of receptor assays (POC: John Ramsdell) Integrated Consortium of Laboratory Networks Working Group on Methods (POC: John Ramsdell)	Annu	Analytical Method Developm	
	Handbook on the correct application of molecular assays for toxic Alexandrium species for use in assessing paralytic shellfish poisoning (POC: Wayne Liter)	-V17	Detection of lipophilic toxins vith DSP using LC-MS/MS	s associated
	Set standards to observation data through a national network of HAB observations	FY18	potential connection to forecasts	IOOS staff time; other
			potential connection to forecasts HABHRCA Act of 2014, sec. 603A(f); ISSC need for reference methods for controls for DSP and AZP toxins	IOOS staff time; other CSCOR, CCEHBR, contract staff NMFS, WDOH
	observations Transfer LC-MS/MS method for lipophilic shellfish toxin (DSP/AZA) analysis to		HABHRCA Act of 2014, sec. 603A(f); ISSC need for reference methods	CSCOR, CCEHBR, contract staf
	observations Transfer LC-MS/MS method for lipophilic shellfish toxin (DSP/AZA) analysis to Washington state managers (POC: Marc Suddleson)	FY18 Q4	HABHRCA Act of 2014, sec. 603A(f); ISSC need for reference methods for controls for DSP and AZP toxins	CSCOR, CCEHBR, contract staf NMFS, WDOH CCEHBR staff time, contract
evelopment	observations Transfer LC-MS/MS method for lipophilic shellfish toxin (DSP/AZA) analysis to Washington state managers (POC: Marc Suddleson) LC-MS/MS method for P-CTX (POC: John Ramsdell)	FY18 Q4 FY18	HABHRCA Act of 2014, sec. 603A(f); ISSC need for reference methods for controls for DSP and AZP toxins Request technology transfer from CDC	CSCOR, CCEHBR, contract staf NMFS, WDOH CCEHBR staff time, contract staff, CDC
evelopment	observations Transfer LC-MS/MS method for lipophilic shellfish toxin (DSP/AZA) analysis to Washington state managers (POC: Marc Suddleson) LC-MS/MS method for P-CTX (POC: John Ramsdell) PCMHAB FFO on ISSC methodology (POC: Quay Dortch)	FY18 Q4 FY18 FY18-20	HABHRCA Act of 2014, sec. 603A(f); ISSC need for reference methods for controls for DSP and AZP toxins Request technology transfer from CDC NOAA and FDA are lead agencies in ISSC	CSCOR, CCEHBR, contract staf NMFS, WDOH CCEHBR staff time, contract staff, CDC CSCOR, TBD
vevelopment	observations Transfer LC-MS/MS method for lipophilic shellfish toxin (DSP/AZA) analysis to Washington state managers (POC: Marc Suddleson) LC-MS/MS method for P-CTX (POC: John Ramsdell) PCMHAB FFO on ISSC methodology (POC: Quay Dortch) Calibration of radiolabeled saxitoxin standard (POC: Maggie Broadwater) Calibration of NIST Reference Material* 8642 FDA Saxitoxin Dihydrochloride	FY18 Q4 FY18 FY18-20 FY17	HABHRCA Act of 2014, sec. 603A(f); ISSC need for reference methods for controls for DSP and AZP toxins Request technology transfer from CDC NOAA and FDA are lead agencies in ISSC HABHRCA Act of 2014, sec. 603A(f)	CSCOR, CCEHBR, contract staf NMFS, WDOH CCEHBR staff time, contract staff, CDC CSCOR, TBD CCEHBR staff time and FDA CCEHBR staff time, FDA and NIST
vevelopment	observations Transfer LC-MS/MS method for lipophilic shellfish toxin (DSP/AZA) analysis to Washington state managers (POC: Marc Suddleson) LC-MS/MS method for P-CTX (POC: John Ramsdell) PCMHAB FFO on ISSC methodology (POC: Quay Dortch) Calibration of radiolabeled saxitoxin standard (POC: Maggie Broadwater) Calibration of NIST Reference Material* 8642 FDA Saxitoxin Dihydrochloride Solution, (POC: Maggie Broadwater) Sitka Tribe of Alaska Environmental Research Laboratory, Finalized	FY18 Q4 FY18 FY18-20 FY17 FY19	HABHRCA Act of 2014, sec. 603A(f); ISSC need for reference methods for controls for DSP and AZP toxins Request technology transfer from CDC NOAA and FDA are lead agencies in ISSC HABHRCA Act of 2014, sec. 603A(f) HABHRCA Act of 2014, sec. 603A(f)	CSCOR, CCEHBR, contract staff NMFS, WDOH CCEHBR staff time, contract staff, CDC CSCOR, TBD CCEHBR staff time and FDA CCEHBR staff time, FDA and NIST CCEHBR staff time, CDC, Sitka Environmental Research
evelopment Reference Material Calibration Promote User Laboratories	observations Transfer LC-MS/MS method for lipophilic shellfish toxin (DSP/AZA) analysis to Washington state managers (POC: Marc Suddleson) LC-MS/MS method for P-CTX (POC: John Ramsdell) PCMHAB FFO on ISSC methodology (POC: Quay Dortch) Calibration of radiolabeled saxitoxin standard (POC: Maggie Broadwater) Calibration of NIST Reference Material* 8642 FDA Saxitoxin Dihydrochloride Solution, (POC: Maggie Broadwater) Sitka Tribe of Alaska Environmental Research Laboratory, Finalized system/deployed routinely (POC: Tod Leighfield) West Coast Laboratory Network, Demonstration in operational test	FY18Q4 FY18 FY18-20 FY17 FY19 FY18 FY18	HABHRCA Act of 2014, sec. 603A(f); ISSC need for reference methods for controls for DSP and AZP toxins Request technology transfer from CDC NOAA and FDA are lead agencies in ISSC HABHRCA Act of 2014, sec. 603A(f) HABHRCA Act of 2014, sec. 603A(f) HABHRCA Act of 2014, sec. 603A(f)	CSCOR, CCEHBR, contract staf NMFS, WDOH CCEHBR staff time, contract staff, CDC CSCOR, TBD CCEHBR staff time and FDA CCEHBR staff time, FDA and NIST CCEHBR staff time, CDC, Sitka Environmental Research Laboratory CCEHBR staff time, State of AN

#### Continued Improvement and Validation of the DSP suite of of lipophilic toxins

#### DSP / Lipophilic toxins



### Method validation: LC-MS/MS of lipophilic toxins in shellfish





## Quantitative determination of marine lipophilic toxins in shellfish using LC-MS/MS

International validation study - final report

#### Why we care.

- Shellfish containing lipophilic toxins can cause DSP
- Need for a harmonized analytical method for DSP-related toxins
- No accepted regulatory methods to control DSP hazards in shellfish

#### What we did.

- Evaluated method performance characteristics for determination of marine lipophilic toxins by LC-MS/MS using alkaline mobile phase -- Mussels, oysters, & cockles were tested for OA, DTX1, DTX2, AZA1, AZA2, AZA3, PTX2, YTX, and 45-OH-YTX
- NCCOS Charleston Marine Biotoxins Program met/exceded data requirements (linearity, slope of calibration curve, sensitivity, error in ion ratios of MRM channels, error in retention time shifts)

#### Benefits - what's the difference?

- Quantitative determination of lipophilic toxins in shellfish for official control purposes
- Alternative to mouse/rat bioassay

#### What followed?

- EU Harmonised SOP for Determination of Lipophilic Marine Biotoxins in Molluscs by LC-MS/MS (2015)
- ISSC acceptance of LC-MS/MS Method for Monitoring DSP Toxins (FDA CFSAN 2017)

#### Recovery of lipophilic toxins from irregular matrices: dolphin urine & tissues

#### Why we care.

- Deepwater Horizon Natural Resource Damage Assessment called for evaluation of exposure to marine toxins in dolphins potentially affected by oil spill and related activities
- OR&R requested method validation detection of HAB toxins

#### What we did.

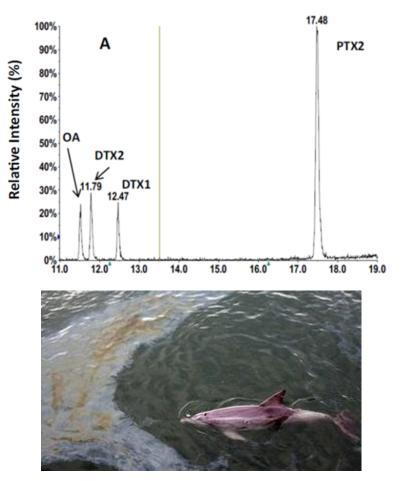
- Developed and validated a method for quantitative determination of lipophilic toxins (OA, DTX, PTX) in bottlenose dolphins (SPE-LC-MS/MS)
- Toxin recoveries ranged 80 130% (RSD < 15% using an optimized method; LOD ≤ 0.7 ppb in urine, ≤ 2.8 ppb in tissues
- Evaluation of clean-up (SPE), LC separation, and MS detection
- Mobile phase aging, column temperature significantly affect analytical results

#### Benefits - what's the difference?

- Assure toxin recovery from irregular matrices (dolphin urine, tissues)
- Evaluate low levels of toxin exposure

#### What followed?

- Damage assessment data withstood scrutiny responsible party liable for costs of assessment and implementation of restoration
- Method used to assess lipophilic toxin exposure in other at-risk populations



#### An example of data from our analytical method for DSP lipophilic suite of toxins

Date: 14 February 2017 Documented by: Maggie Broadwater, PhD

#### A. Suspected Event and Sample Details

Forty-one shellfish samples were submitted to the NCCOS HAB Monitoring and Reference Branch. Samples were assigned NOS ID numbers (SLM350 – SLM390) upon receipt in preparation for toxin extraction and analysis. Samples were extracted and a comprehensive list of diarrhetic shellfish toxins, including okadaic acid (OA), dinophysistoxins (DTX1 and DTX2), azaspiracids (AZA1, AZA2, AZA3), pectenotoxin-2 (PTX2), and yessotoxins (YTX, Homo-YTX, 45OH-YTX, 45OH-Homo- YTX) were determined. A complete sample list is provided in the data summary below (section D).

#### **B. Findings**

At least one toxin congener was detected in all 41 shellfish samples, and 39 samples exceeded the EU regulatory limit for at least one toxin group reported. Thirty-seven samples exceeded the EU regulatory limit for OA group toxins (160 ng OA equivalents per gram shellfish meat); positive values for total OA equivalents ranged from 14 - 12,255 ng per gram (median 767 ng per gram). Ten samples exceeded the EU regulatory limit for total YTX (3750 ng YTX equivalents per gram shellfish meat) and positive values for total YTX-eq ranged from 44 - 53,121 ng per gram (median 498 ng per gram). No samples exceeded the EU regulatory limit for total AZA (160 ng per gram shellfish meat); positive values for total AZA ranged from 1 - 144 ng per gram (median 8 ng per gram).

#### D. Data Summary

Table 1. Toxin concentrations in shellfish samples (ng toxin per gram shellfish);

NOS ID	Sample ID	Date	OA	DTX2	DTX1	Total OA*	Total DTX2*	Total DTX1*	AZA1	AZAZ	AZA3	PTX2	ΥΤΧ	Homo- YTX	450H- YTX	450H- Homo-
																YTX
SLM350	A1	09/20/10	1331	ND	ND	2089	ND	ND	ND	5	ND	ND	653	ND	146	ND
SLM351	AZ	10/25/10	797	51	ND	1070	71	ND								30
SLM352	A3	10/18/10	373	ND	ND	683	ND	ND				• •				15
SLM353	A4	10/25/10	501	ND	ND	775	ND	ND	DS	P-as	SSO	ciat		toxir	าร	19
SLM354	A5	09/20/10	364	ND	ND	760	ND	ND				orac				ND
SLM355	A6	10/17/10	407	ND	ND	1178	ND	ND				4				46
SLM356	A7	10/25/10	296	ND	ND	467	ND	ND	aet	ecte	50 S	пе	vels	5		16
SLM357	AS	09/07/10	132	21	ND	359	31	ND-								ND
SLM358	A9	10/26/10	725	50	ND	1295	66	ND	<b>~</b> 7	5V 4	oti	onl	limi	6		ND
SLM359	A10	10/10/11	834	ND	ND	1661	ND	ND	> 13	JA (	1611					91
SLM360	A11	10/17/11	382	ND	ND	728	ND	ND								58
SLM361	A12	10/26/11	429	ND	ND	998	ND	ND	(16)	0 nc	n ne	r a	she	ellfis	h)	72
SLM362	A13	10/31/11	394	ND	ND	627	ND	ND		U IIY	j pe	a y	3110	- III S		127
SLM363	A14	10/10/11	1180	ND	ND	1726	ND	ND								87
SLM364	A15	10/17/11	498	ND	ND	753	ND	ND	ND	17	ND	ND	149	96	98	96
SLM365	A16	10/26/11	439	ND	ND	852	ND	ND	ND	24	ND	ND	112	63	63	56
SLM366	A17	12/05/11	10	ND	ND	14	ND	ND	ND	9	ND	ND	39	18	17	7
SLM367	A18	12/06/11	ND	ND	ND	ND	ND	ND	ND	4	ND	ND	ND	ND	ND	ND
SLM368	A19	06/24/13	1031	ND	ND	1619	ND	ND	ND	2	ND	ND	9	26	4	11
SLM369	A20	07/02/13	4621	ND	ND	6488	ND	ND	ND	1	ND	ND	108	613	27	217
SLM370	A21	07/10/13	1705	ND	ND	2827	ND	4	ND	1	ND	ND	72	401	19	154
SLM371	A22	07/15/13	5057	ND	ND	6422	ND	4	ND	2	ND	ND	116	747	41	380
SLM372	A23	10/30/13	110	ND	ND	180	ND	ND	ND	8	ND	ND	186	1960	219	2763
SLM373	A24	11/22/13	95	ND	ND	186	ND	ND	ND	8	ND	ND	144	747	122	796
SLM374	A25	07/15/13	6450	ND	ND	12255	ND	ND	ND	2	ND	ND	99	867	48	570
SLM375	A26	07/15/13	2353	ND	ND	2874	ND	ND	ND	1	ND	ND	108	535	37	211
SLM376	A27	07/16/13	2453	ND	ND	5515	ND	ND	ND	2	ND	ND	11	113	4	47
SLM377	A28	11/24/14	115	11	ND	234	12	ND	ND	21	ND	1	66	92	55	106
SLM378	A29	11/24/14	342	13	ND	683	11	ND	ND	28	ND	1	58	224	52	266
SLM379	A30	11/24/14	214	7	ND	434	10	ND	ND	22	ND	ND	55	192	44	218
SLM380	A31	08/01/15	59	ND	ND	179	ND	ND	ND	5	ND	ND	188	1142	122	624
SLM381	A32	08/02/15	275	ND	ND	791	ND	ND	ND	144	ND	ND	35	226	17	149
SLM382	A33	09/01/15	366	23	ND	708	21	ND	ND	15	ND	ND	1939	35,296	1384	29,004
SLM383	A34	10/01/15	264	11	ND	528	11	ND	ND	9	ND	1	1242	18,610	937	14,589
SLM384	A35	10/01/15	21	ND	ND	48	ND	ND	ND	4	ND	1	245	5809	152	3405
SLM385	A36	07/01/15	112	ND	ND	384	ND	ND	ND	29	ND	ND	372	3562	236	3151
SLM386	A37	11/01/15	86	ND	ND	192	ND	ND	ND	4	ND	2	132	3014	81	1617
SLM387	A38	07/01/15	708	ND	ND	3215	ND	ND	ND	17	ND	ND	26	102	9	49
SLM388	A39	06/27/16	1861	ND	ND	2237	ND	ND	ND	2	ND	0	46	112	14	51
SLM389	A40	06/27/16	988	ND	ND	1283	ND	ND	ND	2	ND	1	41	130	15	67
SLM390	A41	06/28/16	42	ND	ND	59	ND	ND	ND	1	ND	ND	33	34	34	23

ND = not detected (<dl). OA = okadaic acid; DTX1/2 = dinophysis toxins; AZA1/2/3 = azaspiracids; PTX2 = pectenotoxin-2; YTX = yessotoxin. Values in bold indicate the sample exceeds the EU regulatory limit for the toxin group (OA, AZA or YTX).\* Total OA, DTX2 and DTX1 were determined following hydrolysis of sample extracts and include the 7-hydroxy-acylated derivatives of these toxins (collectively termed DTX3).

### Lipophilic toxins in the Pacific Northwest: Comparison of analytical methods

#### Why do we care?

- State agencies requested interlaboratory comparison of DSP toxin analysis and assessment of risk in WA shellfish
- Limited information on toxicity in algal species associated with DSP present in WA waters

#### What did we do?

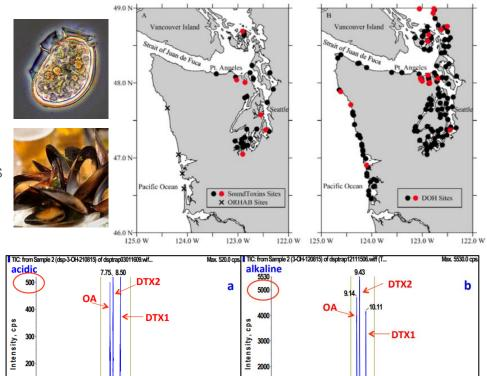
- Address matrix issues (matching vs. removal)
- Spike-recovery studies for quality control and determination of matrix-specific correction factors for quantitation
- Mussel homogenates analyzed by LC-MS/MS (WA DOH, NMFS NWFSC, and NCCOS Charleston)
- Compare alkaline and acidic toxin detection methods

#### Benefits - what's the difference?

• Assist state managers in establishing harmonized protocols for quantifying lipophilic toxins as part of routine state monitoring

#### What's next?

- Address FDA & EU regulatory standards for shellfish toxins
- Facilitate export of WA-grown shellfish to EU



100

Time, min

5

15

Time, min

20

### Addressing program evaluation criteria

## Quality

We develop, validate, and support analytical methods to address specific questions related to HAB toxins and their effects.

We generate quality data that are assured to be accurate using established methods.

We communicate results using formal reports reviewed by a team of interdisciplinary experts.

We assist in developing standardized protocols for the collection and analysis of environmental and animal samples for HAB toxin detection in scientific studies and hazard response assessments subject to scrutiny.

## Performance

Our data are managed effectively and efficiently through a toxin analysis management team to achieve specific results.

We work with collaborators and partners within and beyond NCCOS and NOAA to develop and validate methods to advance a coordinated strategy for HAB science.

Our efforts are planned and tracked using the NCCOS HAB implementation plan.

We maintain capabilities and flexibility for event-driven consultation and analytical support to assure accurate science-based decision making during HAB events.

## Relevance

HAB toxin detection methods developed and/or validated at the NCCOS Charleston laboratory have been successfully applied to serve management needs.

We provide actionable information to meet the needs of customers and stakeholders.

We work together with NCCOS HAB Forecasting and Competitive Research routinely, and in response to episodic HAB events.

NCCOS HAB analytical methods and related research have led to notable improvements in management and response to HABs and other hazards.

## Progression of HAB response capabilities

HAB Analytical methods and reference materials									
AB toxin detection method development	Analytical Response to HABs	Hazard assessment support	NCCOS Integrated HAB response						
1987 Dolphin UME									
Lack of robust and	Application of methods	MBP and ART baseline							
specific methods for measuring marine	to determine event association with HABs	data (lab/field exposure studies,							
toxins	association with hads	response data) to	Detection, forecasting,						
1002 National Dian	1993-2012 Support for	support hazard	and competitive research provide a						
1992 National Plan	mortality/morbidity events	assessment needs	holistic response effort						
Effort to develop series	evento	Existing framework that	across NCCOS						
of toxin class-specific	ART-TAMT experience	demonstrates							
methods	and routine for quality	successful method							
Reference methods	management	application and quality performance metrics							
Regulatory application		performance methos							

### Focus Area 5: Analytical methods and reference materials

Unfolding the Future: work in concert with other agencies leveraging vital assets to enable a network of HAB laboratories to serve the broad coastal community



# **Outcomes from NCCOS Detection Technologies and Reference Materials**

Enable communities to apply new technologies and practices to mitigate the threat of harmful algal blooms

Building Capacity – Tribal laboratory networks and response capabilities

Chris Whitehead 3:45 PM Today



Long Term -Improved Conditions

Medium Term-Better Actions

Short Term-Learning Building Capacity – International laboratories and NOS-IAEA Agreement

John Ramsdell 4:00 Today



IAEA International Atomic Energy Agency

Atoms for Peace


# The NOAA and IAEA collaboration on Harmful Algal Blooms

Under the collaboration framework,

- The IAEA and NOAA work together to support IAEA Member States in the development and implementation of joint strategies and programmes concerning human health, seafood safety and the environmental impacts of HABs.
- The focus is on developing capacities for HABs monitoring, toxin testing and technology transfer applicable to HABs investigations with special attention is paid to the Receptor Binding Assay (RBA) methods for toxin in shellfish, which cause paralysis (PSP) and ciguatera.



# **Origin of the International Atomic Energy Agency**





An "international atomic energy agency" to promote the peaceful uses of nuclear energy "for the benefit of all mankind."

US President Eisenhower addresses the United Nations General Assembly delivering his "Atoms for Peace" speech, 8 December 1953, New York.



DIRECTOR GENERAL'S OFFICE FOR COORDINATION

DIRECTOR GENERAL

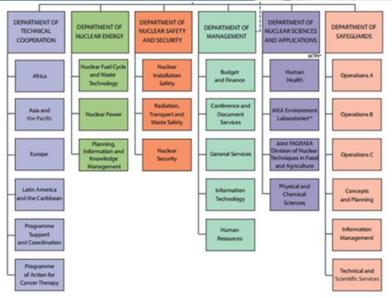


# Head of the Department of Technical Cooperation




Dazhu Yang

Head of the Department of Technical Cooperation



Department of Technical The Cooperation is responsible for formulating and delivering the IAEA's development mandate. The Agency's technical cooperation with Member States aims to promote tangible socioeconomic impacts, supporting the use of nuclear science and technology to address major sustainable development priorities at the national, regional and interregional levels

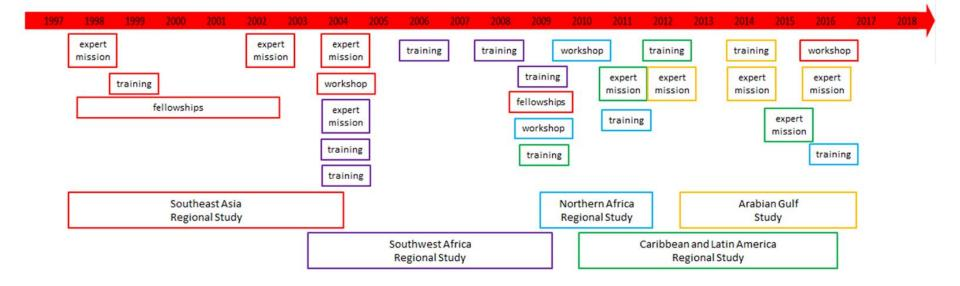


## Activities (outputs) conducted between NOAA and IAEA

**Expert Missions** assist Member States to achieve self-reliance in IAEA coordinated projects. NOAA staff provide advice to counterparts in the field, lecture at training courses, and contribute to meeting/workshops.

**Fellowships** are awarded as part of an IAEA technical cooperation project in order to meet the needs of a Member State. They provide opportunities for training the necessary personnel to undertake the development of nuclear technology applications for peaceful purposes in their own countries.

**Regional training courses/workshops** support national training courses/workshops in cooperation with its Member States. Training courses are offered on peaceful uses and application of nuclear technologies, such as with the receptor binding assay for shellfish toxins



# Assessment of Quality, Performance and Relevance

NOAA has worked with the IAEA Technical Cooperation Programme to apply nuclear technology to measure toxins such as saxitoxin and to transfer this capability to developing Member States in Africa, Asia, Latin America and the Arabian Gulf.

## QUALITY:

A direct product of our joint action is the IAEA Technical Document entitled Detection of Harmful Algal Toxins Using the Radioligand Receptor Binding Assay: A Manual of Methods (IAEA-TECDOC-1729). Issued in 2013, this manual serves as a standard method for developing countries that wish to use the RBA method to monitor and respond to HAB events.

## **PERFORMANCE:**

Technical training by NOAA experts continues to expand knowledge to Member States. Last year, the IAEA TC Programme supported two week-long training courses, one at the Kenya Marine Fisheries and Research Institute and another at the Center for Research in Environmental Pollution in Costa Rica training managers in 20 Member states on Africa and Latin America.

## **RELEVANCE:**

Implementation of the RBA into monitoring programs support sustainable domestic and international markets. The Technical Cooperation Programme workshop at NOAA Charleston for Asia and Pacific region Member states this past July demonstrated the value of testing and use of regulatory monitoring programs for domestic and international markets with guidance from policy makers and regulators.



Jane Gerardo Abaya, Section Head of the Division for Asia and the Pacific of the Department of Technical Cooperation and POC for IAEA for the NOAA-IAEA Agreement.

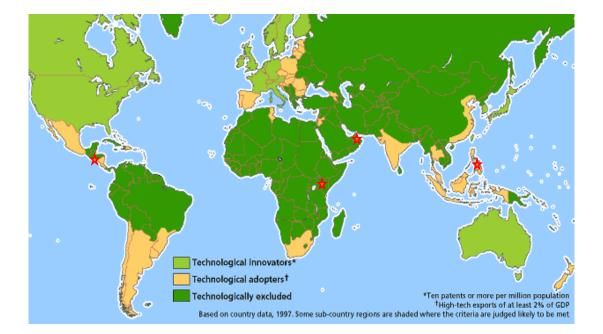
# Today's world is divided by technology



**Technological innovators:** 15% of the earth's population, provides nearly all of the world's technology innovations

**Technological adapters:** Half of the world's population, is able to adopt these technologies in production and consumption.

**Technological excluded:** The remaining part, covering around a third of the world's population, is technologically disconnected, neither innovating at home nor adopting foreign technologies



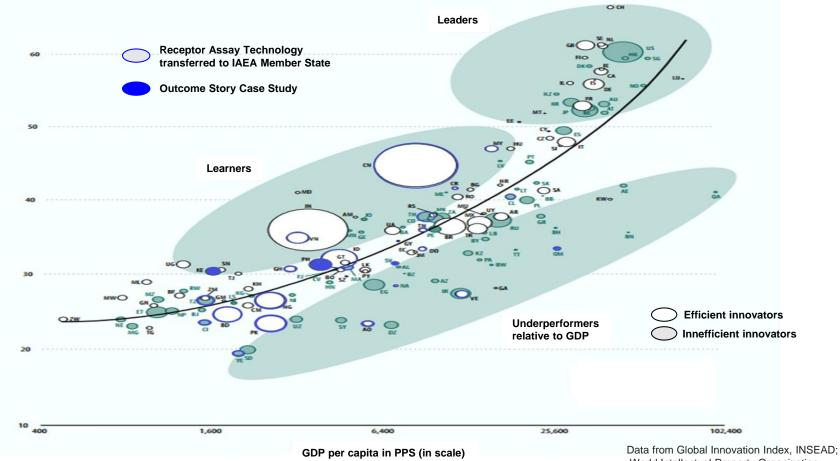
## Transfer of Receptor Assay Technology to IAEA Member States

The Global Innovation Index provides detailed metrics about the innovation performance of 127 countries and economies around the world. the GII is a 'unique tool for refining innovation policies ... for providing an accurate picture on the role of science, technology and innovation in sustainable development'

Switzerland Sweden United Kingdom Netherlands United States of America	United States of America Finland Hong Kong (China) Singapore Denmark Ireland Cranada	Luckemburg Luckenburg Israel Germany Now ay	Korea, Republic of Australia Fran ce Begium Japan Austria Malta Estonia Spain Czech Reublic	italy Slovenia Hungary Blovenia Portugal Croatia Croatia Croatia Slovakia Slovakia Croatia United Arab Emirates Croatia Bugaria Bugaria Saudi Arabia Uthuania Bugaria Saudi Arabia Croatia Croatia Dotara Barbados Romania Poland The Former Yugosaw.	Argentina Thailand South Armenia Armenia Colombia Jordan Jordan Brazil Bosnia and Herzegovina Barain Turkey Peru Turisia Ukraine
				Receptor Assay Technology transferred to IAEA Member State	

World Intellectual Property Organization

# Transfer of Receptor Assay Technology to World Economies arranged by 2008 GII Scores and GDP per captia



GII score

70

World Intellectual Property Organization

## **OUTCOME STORY- KENYA**

#### Direct Benefit: Regional Training to Technology Excluded Economies



## OUTCOME STORY- EL SALVADOR

Leveraged Opportunity: Institutional Operation for Technology Excluded Economy



Fisherman

Scientists



Conservationist

"In 2013 about 200 turtles were found stranded in our coastline. Through the RBA we could determine the reason of the turtle mortalities was intoxication due to high concentrations of saxitoxin. These results were obtained in a short period of time and at the same time these results were verified at NOAA and the IAEA laboratory in Monaco."

Accreditation of RBA at LABTOX-UES will allow for increased surveillance of marine toxins to inform resource managers about the threat of HAB associated toxins to protected species and to increase the protection of public health while possibly expanding the economy through the exportation of shellfish.

# OUTCOME STORY \_ OMAN

### Leveraged Opportunity: Institutional Operation for Technology Adaptor Economy



# Agriculture and Fisheries

**Oman Achievements:** 

- Developed testing capacity and algal surveillance program
- Conduct response for fish kills

## OUTCOME STORY-PHILIPPINES

#### Leveraged Opportunity: Institutional Operation/Global Promotion by Technology Adaptor Economy



As both capital and human capacities have been built to conduct the receptor binding assay worldwide in our cooperation with the IAEA, other institutions (such as the Philippine Nuclear Institute) are now acting as resource institutions and are taking on a greater role within the IAEA framework in providing services such as expertise, providing training via fellowships and conducting analytical services.



Improved Conditions

Better

Actions

## 1. Direct benefits

These are **benefits** that will occur simply by virtue of the technology transfer taking place. RUGRAM

2. Leverage opportunities These are the additional benefits that can be developed around the technology transfer itself.

3. Legacy opportunities These are the lasting or longterm benefits that can be accrued beyond the technology transfer.

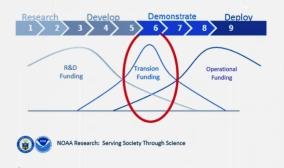
# Building Capacity in Alignment with HABHRCA, NOAA and NCCOS

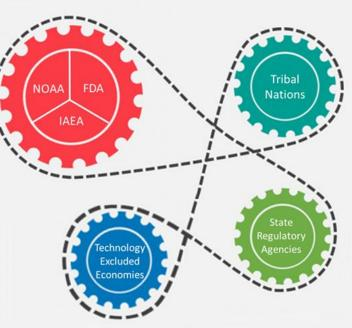
HABHRCA Act of 2014 requires NOAA under sec. 603A(f) to: Increase the availability to appropriate public and private entities of (A) analytical facilities and technologies, (B) operational forecasts, and (C) reference and research materials;

Work cooperatively and avoid duplication of effort with other offices, centers, and programs within the National Oceanic and Atmospheric Administration, other agencies on the Task Force, and States, tribes, and nongovernmental organizations to coordinate HAB and hypoxia activities and research.

#### NAO 216-115A Section 3.02-

Transitioning research and development: Continually improving NOAA's products ...by developing the most promising research... to the point they can be transitioned into operations, applications, commercialization or other use (R2X).





#### Science serves to sustain



NATIONAL CENTERS FOR COASTAL OCEAN SCIENCE

thriving coastal communities and economies

HAB FOCUS AREA 5: Analytical methods and reference materials which leverage existing NCCOS expertise, will be advanced in concert with other federal agencies participating in the HABHRCA IWG to support the development of standardized methods and training for testing laboratories and validation of their use to assure accurate and reproducible measurements nationwide